

Credit Card Transaction Report

Revenue

57M

Trans Amount

45.5M

Total Interest

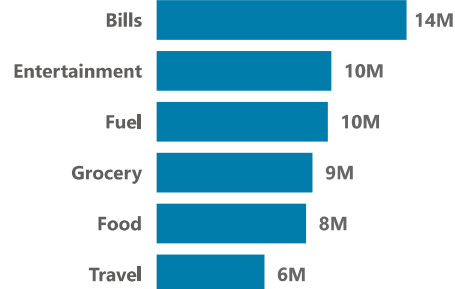
8.0M

Trans Count

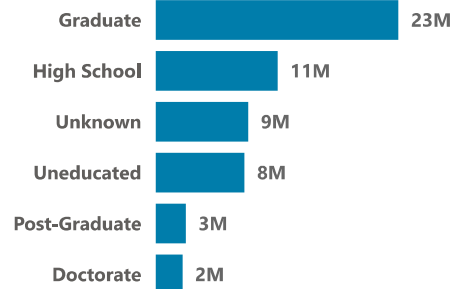
667.2K

card_category	Sum of Revenue	Sum of total_trans_amt	Sum of interest_earned
Blue	47188612	37840749	6614173
Gold	2533682	2091362	384755
Platinum	1135608	953314	161629
Silver	5659109	4647596	821923
Total	56517011	45533021	7982480

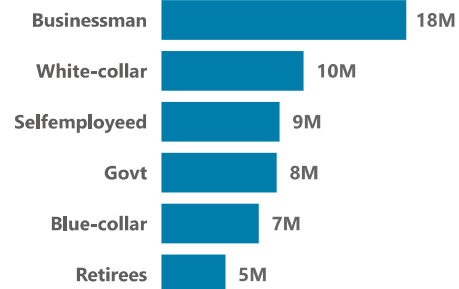
Revenue by Expendiure type



Revenue by Education



Revenue by Jobs



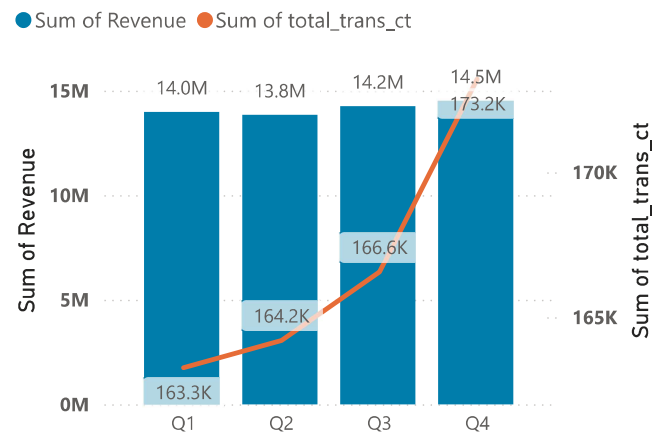
week_start_date
All

F M

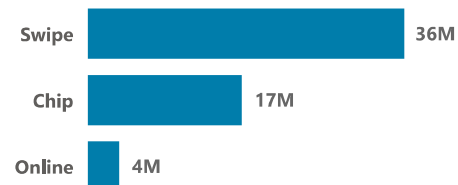
Low Med High

Gold Silver Blue Platinum

QTR Revenue And total trans count



Revenue by Chip



Revenue by Card Category

