

# Retail Sales Performance Dashboard

## FILTERS

### Segment

- ☐ Consumer
- ☐ Corporate
- ☐ Home Of...

### Region

- ☐ Central
- ☐ East
- ☐ South
- ☐ West

### Catego...

- ☐ Furniture
- ☐ Office Sup...
- ☐ Technology

Total Sales

26K

Total Profit

48.50

Profit Margin %

0.2%

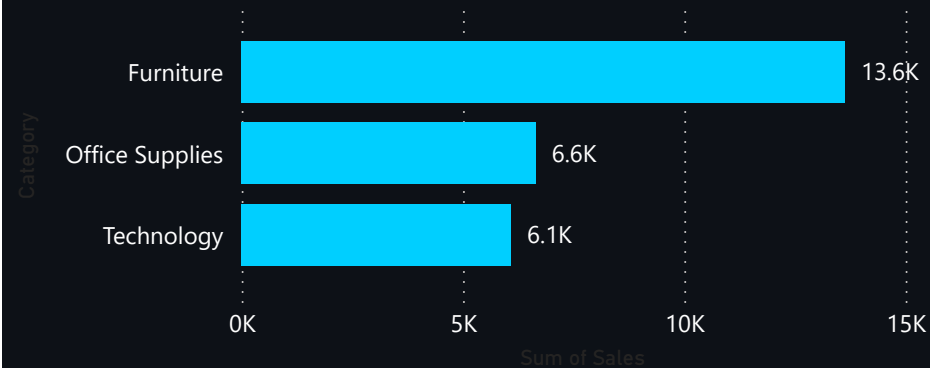
Total Quantity

539

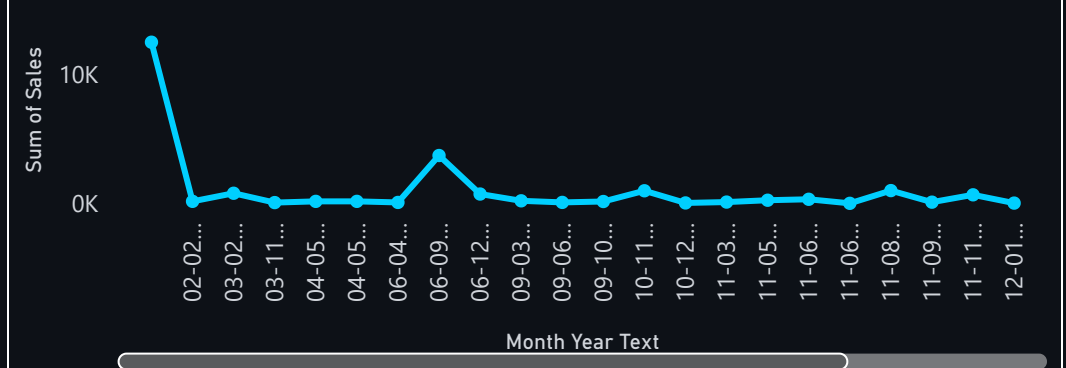
Average Discount

15.2%

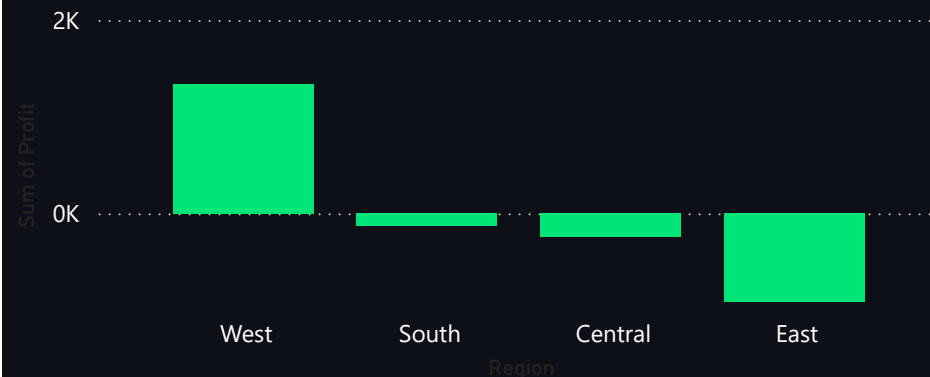
## Sales by Category



## Monthly Sales Trend



## Profit by Region



## Discount vs Profit

