

**EX.NO:01**

**Date:13-03-2025**

## **Comprehensive Report on the Fundamentals of Generative AI and Large Language Models (LLMs).**

### **Aim:**

To make a Comprehensive Report on the Fundamentals of Generative AI and Large Language Models (LLMs).

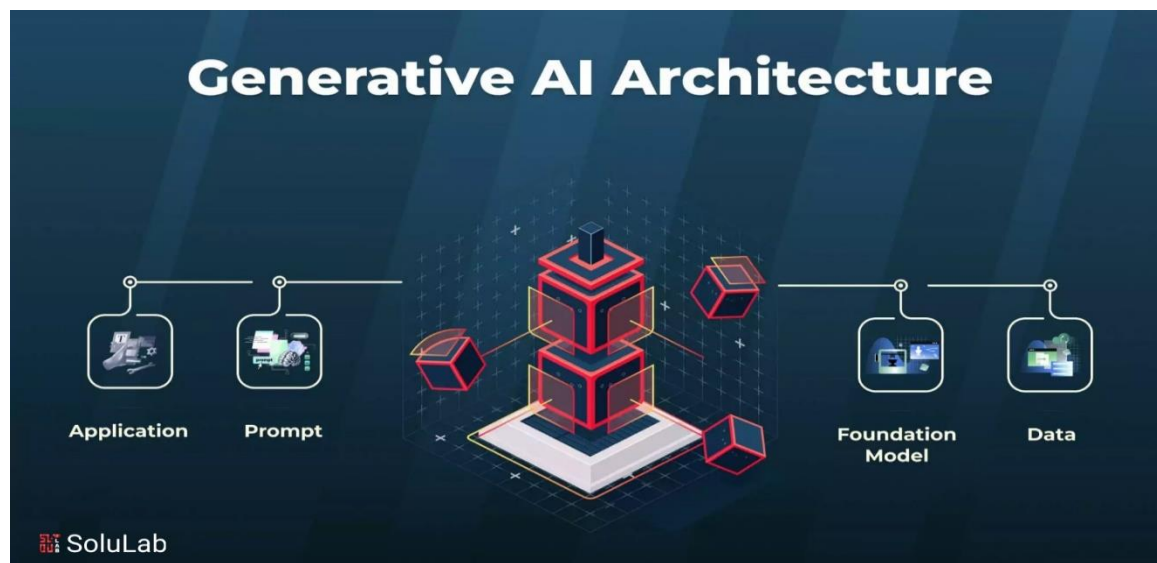
### **What Is Generative AI?**

Generative AI can learn from existing artifacts to generate new, realistic artifacts (at scale) that reflect the characteristics of the training data but don't repeat it. It can produce a variety of novel content, such as images, video, music, speech, text, software code and product designs.

Generative AI uses a number of techniques that continue to evolve. Foremost are AI foundation models, which are trained on a broad set of unlabeled data that can be used for different tasks, with additional fine-tuning. Complex math and enormous computing power are required to create these trained models, but they are, in essence, prediction algorithms

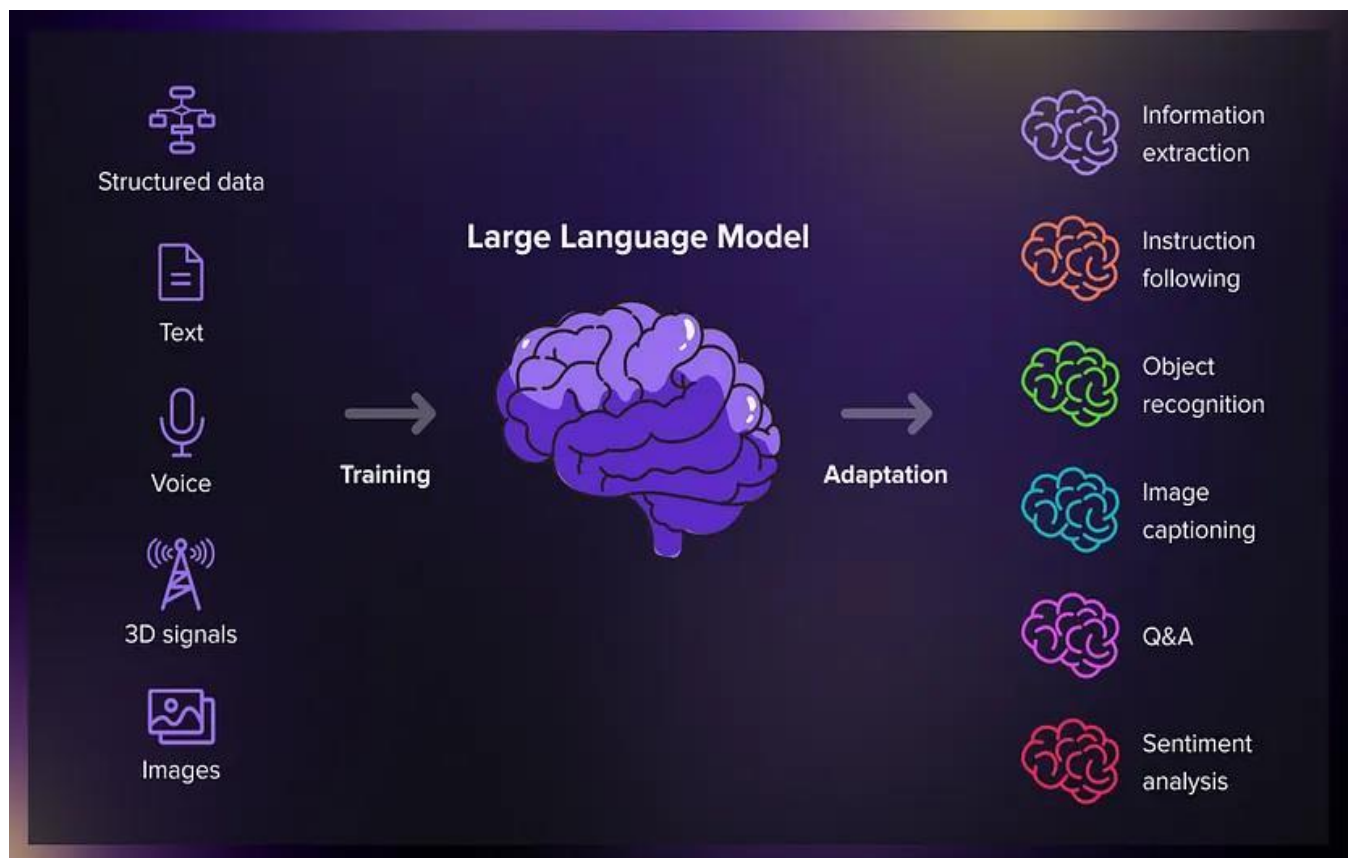
### **Procedure:**

**1. Explain the foundational concepts of Generative AI.**



- **Prompt:** The initial text input that begins the generative process.
- **Tokenizer:** The component that converts text into numerical tokens.
- **Context Window:** The range of tokens the model processes at one time, providing context for generating responses.
- **Foundation Model:** The core AI model responsible for predicting the next token based on the input tokens.
- **Max Token/Stop Sequence:** Limits set on the length of the generated output to ensure it stays within a manageable range.
- **Completion:** The final, generated text output.
- **Inference:** The process of using the foundation model to generate predictions.

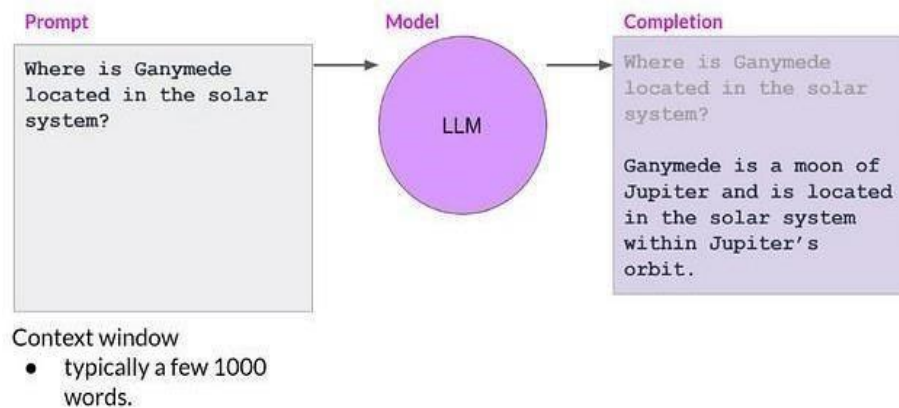
## 2. Focusing on Generative AI architectures (LLM).



### 3. Focusing on Generative AI architectures .

Large language models (LLMs) have revolutionized the field of artificial intelligence (AI) development, offering developers unprecedented capabilities in a fraction of the time previously required.

#### Prompts and Completion



Language models provide configuration parameters to influence the model's output during inference, separate from the training parameters learned during training time.

#### Benefits and Applications of generative AI

- Foundation models, including generative pretrained transformers (which drives ChatGPT), are among the AI architecture innovations that can be used to automate, augment humans or machines, and autonomously execute business and IT processes.
- The benefits of generative AI include faster product development, enhanced customer experience and improved employee productivity, but the specifics depend on the use case. End users should be realistic about the value they are looking to achieve, especially when using a service as is, which has major limitations. Generative.
- AI creates artifacts that can be inaccurate or biased, making human validation essential.

- **Max new tokens**” sets a limit on the number of tokens the model generates, but the actual length of the completion may vary due to other stop conditions.
  - Greedy decoding, the simplest method for next-word prediction, selects the word with the highest probability, but it may result in repeated words or sequences.
  - Random sampling introduces variability by selecting words at random based on the probability distribution, reducing the likelihood of word repetition.

Prompts and completions can be applied in various applications across different fields. Here are some examples:

### **Creative Writing**

- **Storytelling:** Generating plots, character descriptions, or dialogue.
- **Poetry:** Producing poems in specific styles or themes.
- **Content Ideation:** Suggesting blog titles or article outlines.

### **Business and Marketing**

- **Email Drafting:** Crafting professional or promotional emails.
- **Copywriting:** Creating engaging ad text, taglines, or product descriptions.
- **Pitch Development:** Refining ideas for presentations or proposals.

### **Education and Learning**

- **Study Guides:** Summarizing complex topics.
- **Language Practice:** Offering conversation examples or translations.
- **Interactive Learning:** Creating quizzes or educational scenarios.

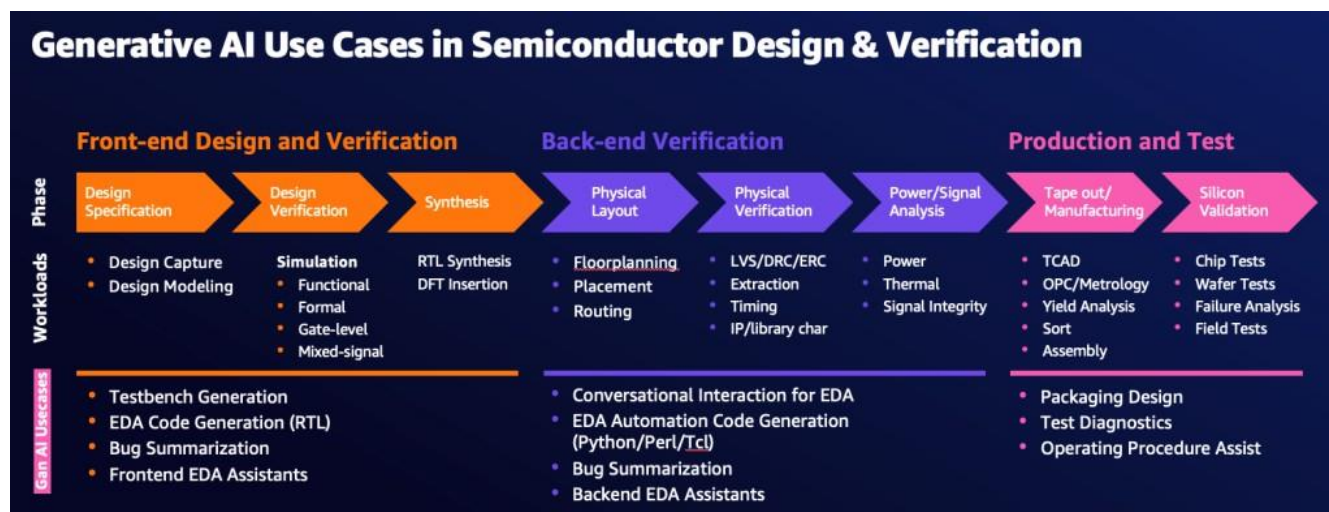
### **Coding and Development**

- **Code Generation:** Writing snippets in various programming languages.
- **Debugging Assistance:** Providing suggestions for fixing errors.
- **Documentation:** Drafting technical explanations or guides.

## 4. Generative AI applications.

### Generative AI for Semiconductor Design

As electronics become more complex, market competition intensifies, and time-to-market pressure increases, engineers can leverage the Cadence generative AI design solution to increase their electronics performance while reducing the volume of manual tasks.



In the world of semiconductors, generative AI is something we employ to deliver better electronics. It also enables our customers to design more differentiated and higher performance products than previously possible.

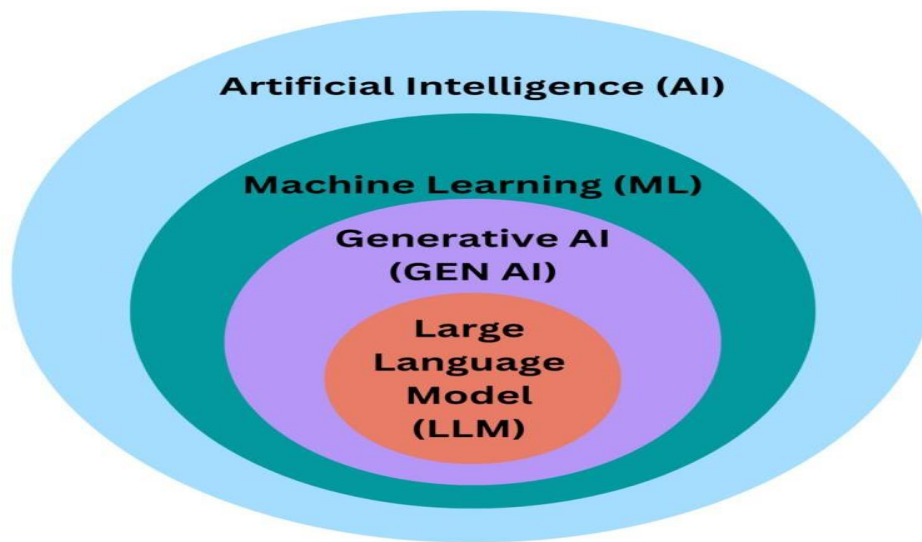
Cadence's generative AI portfolio offers customers an opportunity to optimize their product's performance and increase the productivity of their design teams and workflows. Engineers, as they adapt to the productive power these platforms provide, can apply their creative cycles to more innovative and value-creating endeavors.

### Semiconductor design use cases for a typical EDA flow:

Over the past decades, Electronic Design Automation (EDA) has significantly boosted chip design productivity – complementing the transistor density increases of Moore's Law. However, many complex chip design tasks, especially those involving natural and programming languages, remain unexplored. Recent advancements in commercial and open-source Large Language Models (LLMs) present opportunities to automate these language-related and code-related tasks in the front-end, back-end, and production test design phases. Using LLMs to enhance chip design productivity by automating tasks like code generation, responding to engineering queries in natural language, report generation, and bug triage can greatly improve engineering productivity and optimize development costs.

## 5. Generative AI impact of scaling in LLMs.

The impact of scaling in large language models (LLMs) is profound, influencing both performance and accessibility. As LLMs grow in size and complexity, they exhibit improved capabilities in understanding context, generating coherent text, and performing specific tasks. This scaling leads to enhanced accuracy, creativity, and versatility in applications ranging from chatbots to content creation. However, it also raises concerns about resource consumption, ethical implications, and the potential for bias, necessitating responsible development and deployment practices. Overall, scaling LLMs significantly expands their potential while highlighting the need for careful consideration of their societal impacts.



An LLM is a type of AI model that uses machine learning built on billions of parameters to understand and produce text, while generative AI is a category that contains a myriad of tools built to use information from LLMs and other types of AI models using machine learning to generate new content.

Foundation models, including generative pretrained transformers (which drives ChatGPT), are among the AI architecture innovations that can be used to automate, augment humans or machines, and autonomously execute business and IT processes.

Overall, scaling LLMs significantly expands their potential while highlighting the need for careful consideration of their societal impacts.

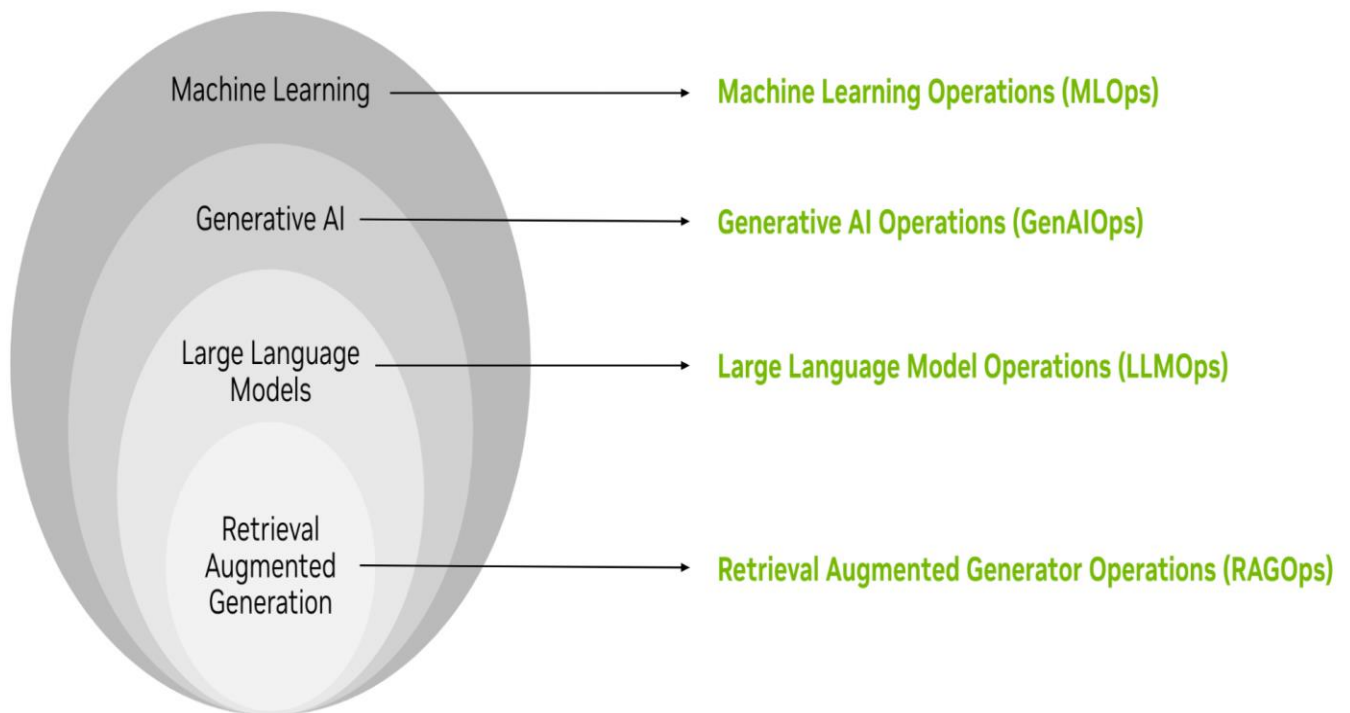
## What are Large Language Models?

A large language model is a type of computational model designed for natural language processing tasks such as language generation. As language models, LLMs acquire these abilities by learning statistical relationships from vast amounts of text during a self-supervised and semi-supervised training process.

In simpler terms, an LLM is a computer program that has been fed enough examples to be able to recognize and interpret human language or other types of complex data. Many LLMs are trained on data that has been gathered from the Internet — thousands or millions of gigabytes' worth of text. But the quality of the samples impacts how well LLMs will learn natural language, so an LLM's programmers may use a more curated data set.

## Architecture of LLM

Large Language Model's (LLM) architecture is determined by a number of factors, like the objective of the specific model design, the available computational resources, and the kind of language processing tasks that are to be carried out by the LLM. The general architecture of LLM consists of many layers such as the feed forward layers, embedding layers, attention layers. A text which is embedded inside is collaborated together to generate predictions.





## How do Large Language Models work?

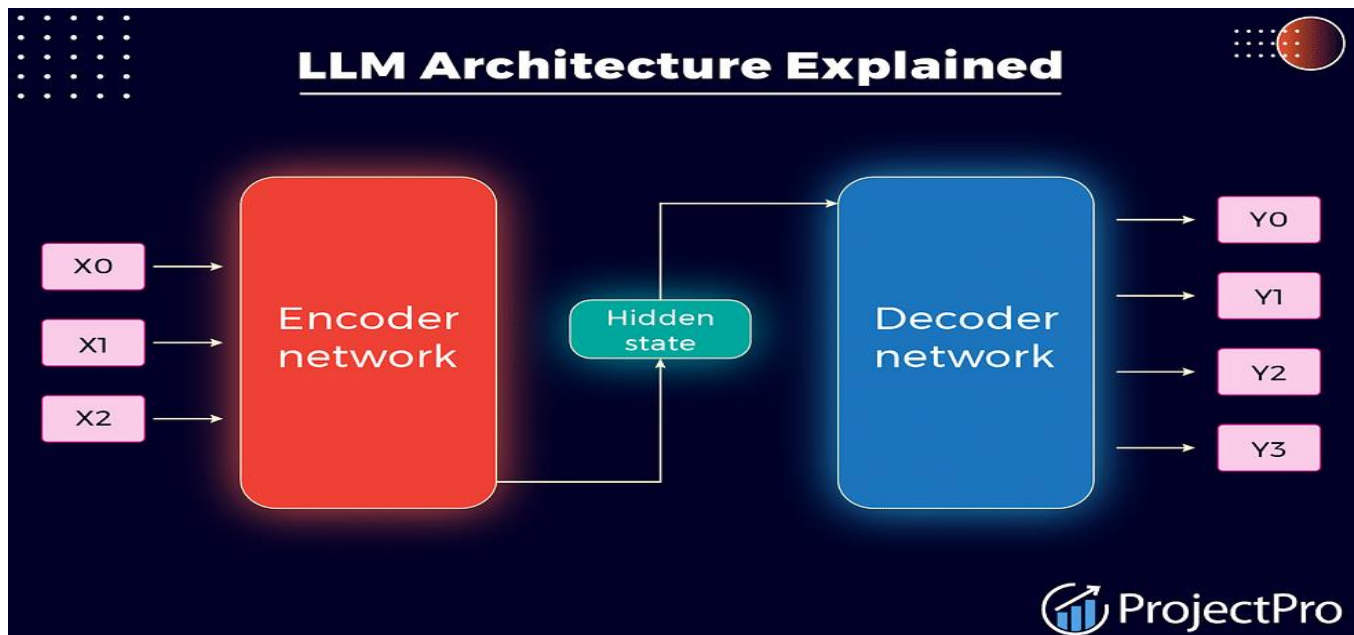
Large Language Models (LLMs) operate on the principles of deep learning, leveraging neural network architectures to process and understand human languages.

These models, are trained on vast datasets using self-supervised learning techniques. The core of their functionality lies in the intricate patterns and relationships they learn from diverse language data during training. LLMs consist of multiple layers, including feedforward layers, embedding layers, and attention layers. They employ attention mechanisms, like self-attention, to weigh the importance of different tokens in a sequence, allowing the model to capture dependencies and relationships.

Large Language Model's (LLM) architecture is determined by a number of factors, like the objective of the specific model design, the available computational resources, and the kind of language processing tasks that are to be carried out by the LLM. The general architecture of LLM consists of many layers such as the feed forward layers, embedding layers, attention layers. A text which is embedded inside is collaborated together to generate predictions.

In simpler terms, an LLM is a computer program that has been fed enough examples to be able to recognize and interpret human language or other types of complex data. Many LLMs are trained on data that has been gathered from the Internet — thousands or millions of gigabytes' worth of text. But the quality of the samples impacts how well LLMs will learn natural language, so an LLM's programmers may use a more curated data set.

The general architecture of LLM consists of many layers such as the feed forward layers, embedding layers, attention layers. A text which is embedded inside is collaborated together to generate predictions.





## **Benefits and Applications of generative AI**

Foundation models, including generative pretrained transformers (which drives ChatGPT), are among the AI architecture innovations that can be used to automate, augment humans or machines, and autonomously execute business and IT processes.

The benefits of generative AI include faster product development, enhanced customer experience and improved employee productivity, but the specifics depend on the use case. End users should be realistic about the value they are looking to achieve, especially when using a service as is, which has major limitations, Generative.

AI creates artifacts that can be inaccurate or biased, making human validation essential and potentially limiting the time it saves workers. Gartner recommends connecting use cases to KPIs to ensure that any project either improves operational efficiency or creates net new revenue or better experiences.

## **Challenges of Generative AI :**

### **1. Generative AI Data Security**

- GenAI data has come under scrutiny following the March 20 ChatGPT outage, in which certain users gained access to chat histories and payment-related details of other users due to an open-source library flaw. As there were concerns about privacy violations related to ChatGPT, it is being temporarily banned by the Italian National Authority for Personal Data Protection.

### **2. Generative AI vs. IP Rights**

- OpenAI offers non-API consumer offerings like ChatGPT and DALL-E that enable its models to train on information provided to it as training data from consumers such as you. By making use of such products, OpenAI might train its models using this information provided as training data by you as part of its model training processes.

### **3. Biases, Errors, and Limitations of Generative AI**

- Generative AI models themselves represent another significant hurdle to its adoption and usage, especially analytical or generative AI applications. If fed inaccurate data or biased information that reinforces faultiness in models, produced content can quickly multiply such deficiencies, leading to amusing scenarios and outcomes.

# LLMApplications

## 4. Translation With Language Models

- One of the simplest practical applications for LLMs is to translate written texts. A user can enter text into a chatbot and ask it to translate into another language, and the solution will automatically begin translating the text.
- 2MalwareAnalysis The launch of Google's cybersecurity LLMSecPaLM in April 2023 highlighted an interesting use for language models to conduct malware

## 5. Content Creation analysis.

- Another increasingly common use case for language models is content creation. LLMs enable users to generate a range of written content from blogs and articles to short stories, summaries, scripts, questionnaires, surveys, and social media posts.
3. Search Many users will first have experimented with generative AI as an alternative search tool. Users can ask a chatbot questions in natural language and will receive an instant response with insights and facts on potentially any topic.

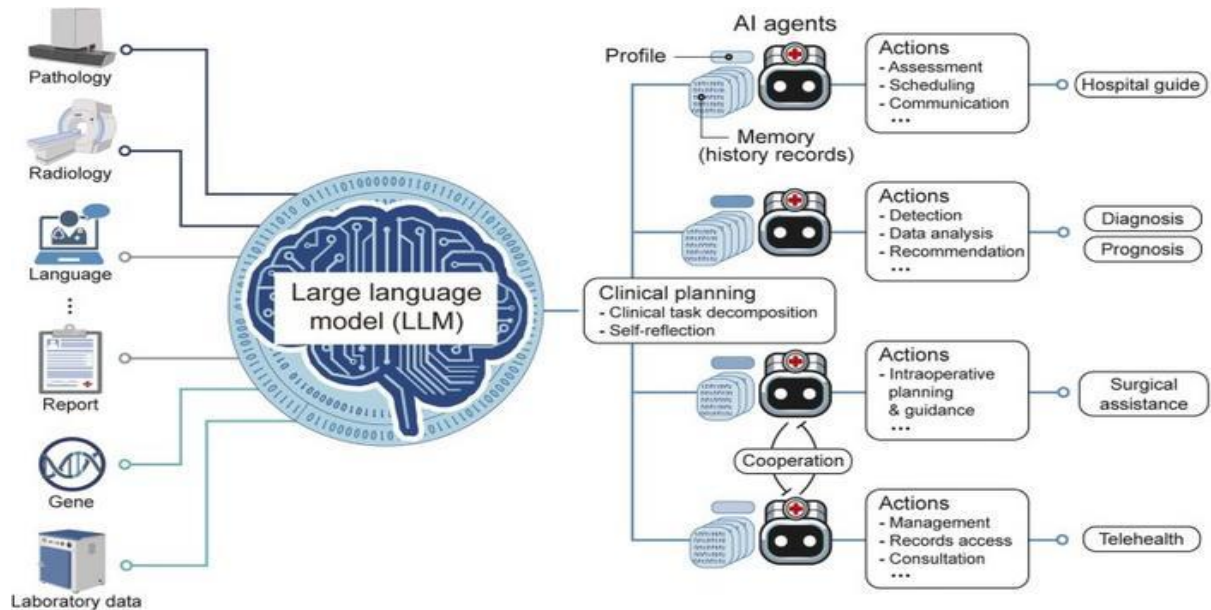
## 4. Safety and Security:

LLMs have the potential to generate harmful or false information. It is critical to investigate ways for ensuring the safety and security of these models, including robustness against adversarial attacks.

- LLMs can perform **zero-shot learning**, meaning they can generalize to tasks for which they were not explicitly trained. This capability allows for adaptability to new applications and scenarios without additional training.
- LLMs **efficiently handle vast amounts of data**, making them suitable for tasks that require a deep understanding of extensive text corpora, such as language translation and document summarization.
- LLMs can be **fine-tuned** on specific datasets or domains, allowing for continuous learning and adaptation to specific use cases or industries.
- LLMs **enable the automation** of various language-related tasks, from code generation to content creation, freeing up human resources for more strategic and complex aspects of a project.

Use cases of LLM are not limited to the above-mentioned one has to be just creative enough to write better prompts and you can make these models do a variety of tasks as they are trained to perform tasks on one-shot learning and zero-shot learning methodologies as well. Due to this only Prompt Engineering is a totally new and hot topic in academics for people who are looking forward to using ChatGPT-type models extensively.

DIAGRAM:



## Conclusion:

Generative AI is a powerful technology that produces human-like text through defined processes. Understanding its key concepts will enhance your appreciation and ability to navigate this evolving landscape, whether as a developer, professional, or enthusiast.

Due to the challenges faced in training LLM transfer learning is promoted heavily to get rid of all of the challenges discussed above. LLM has the capability to bring revolution in the AI-powered application but the advancements in this field seem a bit difficult.

because just increasing the size of the model may increase its performance but after a particular time a saturation in the performance will come and the challenges to handle these models will be bigger than the performance boost achieved by further increasing the size of the models.