

INNOVATE. CREATE. SOLVE

Bengaluru, Karnataka, India



innovation.creation

AN
INTERNSHIP REPORT
ON

“Leaf Now”

Bachelor of Engineering

**In
Computer Science and Engineering**

Submitted by: Sujith A P (1JS18CS164)



JSSATE
B E N G A L U R U

**COLLEGE-JSS ACADEMY OF TECHNICAL EDUCATION-BANGALORE
2021**

ABOUT THE COMPANY

IC Solution (ICS) is a digital service provider that aims to provide software, designing and marketing solutions to individuals and businesses. At ICS, we believe that service and quality is the key to success

We provide all kinds of technological and designing solutions from Billing Software to Web Designs or any custom demand that you may have. Experience the service like none other!

Some of our services include:

Development - We develop responsive, functional and super-fast websites. We keep User Experience in mind while creating websites. A website should load quickly and should be accessible even on a small view-port and slow internet connection.

Mobile Application - We offer a wide range of professional Android, iOS & Hybrid app development services for our global clients, from a start up to a large enterprise.

Design - We offer professional Graphic design, Brochure design & Logo design. We are experts in crafting visual content to convey the right message to the customers.

Consultancy - We are here to provide you with expert advice on your design and development requirement.

Videos - We create a polished professional video that impresses your audience.

TABLE OF CONTENTS

Table of contents	i
-------------------	---

Overview of the Project	1
-------------------------	---

Detail Summary	2
----------------	---

Tools Used	3
------------	---

Implementation	4
----------------	---

Snapshots	21
-----------	----

Bibliography	25
--------------	----

OVERVIEW OF THE PROJECT

Project Name: Tribute to Doctors

Team Members: Sujith A P

Priya Varshini

Ajay

George

This project is based on Web Development And its Applications. The main objective of this project is to learn the implementation of HTML, CSS and JavaScript. The basic webpage of this project is created using HTML and styling of the webpage is done using CSS.

Ever since industrialization started the care for plants has made it to our least priority list, Even though mankind requires plants to balance the food chain that he's a part of, but the plant enthusiasts are everywhere, be it big metropolitan cities or rural areas, so we aim to bring in a platform that can connect these plant/nature enthusiasts and help them exchange/sell them plants or donate seeds/plants as part of the green initiative that we started 2 years back.

Detail Summary

The most important feature of LEAF NOW is connecting enthusiasts, which means that users should be able to create an account on the site and can start filling a form to submit their services, which will later be published by our team if it is genuine. The second feature is encouraging users to sell/buy/donate plants/seeds, by letting them know the importance of the same. The third important feature is the discussion page, set up a discussion page for the enthusiasts to start a discussion on topics that they like (optional). A pdf for every donation, a donation can be money (1rs for every plant) requires you to convert web content to pdf encouraging other users to do the same.

TOOLS USED

Software Requirements

- Visual Studio Code 2019.
- Google Chrome or Microsoft Edge of latest version.
- Front End: HTML, CSS, JS (optional)
- Linux 7.1 or Windows XP/7/8/10 OS or Mac OS
- Xampp Server

Hardware Requirements

- Pentium 200-MHz computer with a minimum of 64 MB of RAM (128 MB of RAM recommended).
- Monitor with a refresh rate of at least 40Hz for a smooth GUI experience (optional).

IMPLEMENTATION

Source Code (index.HTML):

```
<!DOCTYPE html>
<html lang="en">
<?php
include("connection/connect.php"); //include connection
file error_reporting(0); // using to hide undefine undex
errors session_start(); //start temp session until
logout/browser closed
<head>
    <meta charset="utf-8">
    <meta http-equiv="X-UA-Compatible" content="IE=edge">
    <meta name="viewport" content="width=device-width, initial-scale=1,
shrink-to- fit=no">
    <!-- The above 3 meta tags *must* come first in the head; any other head content
must come *after* these tags -->
    <meta name="description" content="">
    <meta name="author" content="">
    <link rel="icon" href="#">
    <title>LEAF NOW</title>
    <!-- Bootstrap core CSS -->
    <link href="css/bootstrap.min.css" rel="stylesheet">
    <link href="css/font-awesome.min.css" rel="stylesheet">

    <!-- Custom styles for this template -->
    <link href="css/style.css" rel="stylesheet"> </head>

<body class="home">
    <!--header starts-->
    <header id="header" class="header-scroll top-header headrom">
        <!-- .navbar -->
        <nav class="navbar navbar-dark">
```

```

        <div class="container">
            <button class="navbar-toggler hidden-lg-up" type="button"
data- toggle="collapse" data-
target="#mainNavbarCollapse">&#9776;</button>
            <a class="navbar-brand" href="index.php">Leaf Now</a>
            <div class="collapse navbar-toggleable-md float-lg-right"
id="mainNavbarCollapse">
                <ul class="nav navbar-nav">
                    <li class="nav-item"> <a class="nav-link active"
href="index.php">Home <span class="sr-only">(current)</span></a>
</li>
                    <li class="nav-item"> <a class="nav-link active"
href="restaurants.php">Stores <span class="sr-only"></span></a>
</li>
                    <?php if(empty($_SESSION["user_id"])) // if
user
is not
login
                    {
                        echo '<li class="nav-item"><a
href="login.php" class="nav-link active">login</a> </li>
<li class="nav-item"><a href="registration.php" class="nav-link
active">signup</a> </li>
<li class="nav-item"><a href="/online-food/admin/index.php" class="nav-link
active">Admin Login</a> </li>';
                    }
                else
                {
//if user is login
                    echo '<li class="nav- item"><a href="your_orders.php" class="nav-link active">your
orders</a> </li>';
                    echo '<li class="nav- item"><a href="logout.php" class="nav-link
active">logout</a> </li>';
                }
            ?>
        </ul>

```

```
        </div>
    </div>
</nav>
<!-- /.navbar -->
</header>
<!-- banner part starts -->
<section class="hero bg-image" data-
image-
src="C:\Users\User\Downloads\loginimg.jpg">
    <div class="hero-inner">
        <div class="container text-center hero-text font-white">
            <h1>You plant,We provide...! </h1>
            <!--<h5 class="font-white space-xs">Find coupons for free</h5>-->
            <div class="banner-form">
                <form class="form-inline">
                    <div class="form-group">
                        <label class="sr-only" for="exampleInputAmount">I would like to
buy cloths
..... </label>
>
                        <input type="text" class="form-control form-control-lg"
id="exampleInputAmount" placeholder="I would like to Wear" > </div>
                    </div>
                        <button onclick="location.href='restaurants.php'"
type="button" class="btn theme-btn btn-lg">Search Cloths</button>
                    </form>
                </div>
            </div>
        </div>
    </div>
<!--end:Hero inner -->
</section>
<!-- banner part ends -->
```

```
<!-- Popular block starts -->
<section class="popular">
  <div class="container">
    <div class="title text-xs-center m-b-30">
      <h2>Best buys</h2>
      <p class="lead">The easiest way to our plants</p>
    </div>
    <div class="row">
```

```
<?php// fetch records from database to display
```

```
popular first 3 dishes from          $query_res= mysqli_query($db,"select *
table from dishes LIMIT 3");

while($r=mysqli_fetch_array($query_r)          {
)
    echo ' <div class="col-xs-12
```

```
col-sm-6 col-md-4 food-item">
```

```
<div class="food-item-wrap">
```

```
<div class="figure-wrap bg-image" data-
image- src="admin/Res_img/dishes/".$r['img']. ">
```

```
<div class="distance"><i class="fa fa-pin"></i>1240m</div>
```

```
<div class="rating pull-left"> <i class="fa fa-star"></i> <i class="fa fa-star"></i> <i
class="fa fa-star"></i> <i class="fa fa-star"></i> <i class="fa fa- star-o"></i> </div>
```

```
<div class="review pull-right"><a href="#">198 reviews</a>
</div>
```

```
</div>
```

```

        <div class="content">

            <h5><a
href="dishes.php?res_id='.$r['rs_id'].'">'.$r['title'].'</a><
/h5>

            <div class="product-name">'.$r['slogan'].'</div>

            <div class="price-btn-block"> <span
class="price">₹'.$r['price'].'</span> <a href="dishes.php?res_id='.$r['rs_id'].'"'
class="btn theme-btn-dash pull-right">Order Now</a> </div>

</div>
</div>
</div>;

}

?>

        </div>
    </div>
</section>
<!-- Popular block ends -->

<!-- How it works block ends -->
<!-- Featured restaurants starts -->
<!-- <section class="featured-restaurants">
    <div class="container">
        <div class="row">
            <div class="col-sm-4">
                <div class="title-block pull-left">

```

```

        <h4>Featured Stores</h4> </div>
    </div>
    <div class="col-sm-8">
        <!-- restaurants filter nav starts -->
        <!-- <div class="restaurants-filter pull-right">
            <nav class="primary pull-left">
                <ul>
                    <li><a href="#" class="selected" data-filter="*">all</a> </li>
        <!-- <?php
            // display categories
            // $res=
mysqli_query($db,"select * from res_category");                //
while($row=mysqli_fetch_array($res))                            //      {
                                                                    //      echo
            '<li><a href="#" data-filter=".'.$row['c_name'].'"> '.$row['c_name'].'</a> </li>';
                                                                    //      }
                                                                    // ?>

        </ul>
    </nav>
</div> -->

        <!-- restaurants filter nav ends -->
    <!-- </div>
</div>
<!-- restaurants listing starts -->
<!-- <div class="row">
    <div class="restaurant-listing">
--> -->

```

filter using html data-filter tag

```

restaurant");                <!-- <?php //fetching records from table and
                                //      $ress= mysqli_query($db,"select * from

```

```
//
while($rows=mysqli_fetch_array($res
s))
//
//
// fetch records from res_category table according to category ID
//
$query= mysqli_query($db,"select * from res_category where c_id='".$rows['c_id']."' ");
//
$rowss=mysqli_fetch_array($query);
//
//
echo ' <div class="col-xs-12 col-sm-12 col-md-6 singlerestaurant
all '.$rowss['c_name'].'">
//
<div class="restaurant-wrap">
//
<div class="row">
//
<div class="col-xs-12 col-sm-3 col-md-12 col-lg-3 text-xs-center">
//
<a class="restaurant-logo" href="dishes.php?res_id='.$rows['rs_id'].'" >  </a>
//
</div>
//<!--end:col -->
//<div class="col-xs-12 col-sm-9 col-md-12 col-lg-9">
//<h5><a href="dishes.php?res_id='.$rows['rs_id'].'"
>'.$rows['title'].'</a></h5> <span>'.$rows['address'].'</span>
//
<div class="bottom-part">
//
<div class="cost"><i class="fa fa-check"></i> Min
₹
10,00</div>
//
<div class="mins"><i class="fa fa-
motorcycle"></i> 30 min</div>
```

```

//
//      <div class="ratings">
//      <span>
//
//          <i class="fa fa-star"></i>
//
//          <i class="fa fa-star"></i>
//
//          <i class="fa fa-star"></i>
//
//          <i class="fa fa-star"></i>
//
//          <i class="fa fa-star-o"></i>
//
//      </span> (122) </div>
</div>
//
//      <!-- end:col -->
</div>
//
//      <!-- end:row -->
</div>
// //
<!--end:Restaurant wrap --
>
// //
</div>'; --
>
//
//
//
//
//
```

P1

```
//      </div>
//      </div>
//      <!-- restaurants listing ends -->
<!-- //
// </div>
// </section> --> -->
<!-- Featured restaurants ends -->
```

<!-- Bootstrap core JavaScript

===== -->

```
<script src="js/jquery.min.js"></script>
<script src="js/tether.min.js"></script>
<script src="js/bootstrap.min.js"></script>
<script src="js/animation.min.js"></script>
<script src="js/bootstrap-slider.min.js"></script>
<script src="js/jquery.isotope.min.js"></script>
<script src="js/headroom.js"></script>
<script src="js/foodpicky.min.js"></script>
</body>
```

</html>

Source Code(login.html)

```
<!DOCTYPE html>
<html lang="en" >
```

```
<head>
  <meta charset="UTF-8">
  <title>login</title>
```

```
  <link rel="stylesheet" href="https://cdnjs.cloudflare.com/ajax/libs/meyer-reset/2.0/reset.min.css">
```

```
  <link rel='stylesheet prefetch'
href='https://fonts.googleapis.com/css?family=Roboto:400,100,300,500,700,900|RobotoDraft:400,100,300,500,700,900'>
  <link rel='stylesheet prefetch' href='https://maxcdn.bootstrapcdn.com/font-awesome/4.3.0/css/font-awesome.min.css'>
```

```
  <link rel="stylesheet" href="css/login.css">
```

```
<style type="text/css">
#btnn{
    color:#fff;
    background-color: #ff3300;
}
</style>

</head>

<body>
<?php
include("connection/connect.php"); //INCLUDE
CONNECTION error_reporting(0); // hide undefine index
errors session_start(); // temp sessions
if(isset($_POST['submit'])) // if button is submit
{
    $username = $_POST['username']; //fetch records from login form
    $password = $_POST['password'];

    if(!empty($_POST["submit"])) // if records were not empty
    {
        $loginquery ="SELECT * FROM users WHERE username='$username' &&
password='".md5($password)."'"; //selecting matching records
$result=mysqli_query($db, $loginquery); //executing
$row=mysqli_fetch_array($result);

        if(is_array($row)) // if matching records in the array & if everything is right
        {
            $_SESSION["user_id"] = $row['u_id']; // put user id into temp session
        }
    }
    header("refresh:1;url=index.php"); // redirect to index.php page
}
else
{
    $message = "Invalid Username or Password!"; // throw error
}

}
?>

<!-- Form Mixin-->
<!-- Input Mixin-->
<!-- Button Mixin-->
<!-- Pen Title-->
<div class="pen-title">
<h1>Login Form</h1>
```

```
</div>
<!-- Form Module-->
<div class="module form-module">
  <div class="toggle">

    </div>
    <div class="form">
      <h2>Login to your account</h2>
      <span style="color:red;"><?php echo $message; ?></span>
      <span style="color:green;"><?php echo $success; ?></span>
      <form action="" method="post">
        <input type="text" placeholder="Username" name="username"/>
        <input type="password" placeholder="Password" name="password"/>
        <input type="submit" id="buttn" name="submit" value="login" />
        <a href="/online-food">Home</a>
      </form>
    </div>

    <div class="cta">Not registered?<a href="registration.php" style="color:#f30;">
Create an account</a></div>
</div>
<script src='http://cdnjs.cloudflare.com/ajax/libs/jquery/2.1.3/jquery.min.js'></script>

</body>

</html>
```

Source Code(login.css)

```
body {
  background:
    #e9e9e9; color:
    #666666;
  font-family: 'RobotoDraft', 'Roboto',
  sans-serif; font-size: 14px;
  -webkit-font-smoothing: antialiased;
  -moz-osx-font-smoothing: grayscale;
}

/* Pen Title */
.pen-title {
  padding:
    50px 0;
  text-align:
    center;
  letter-spacing: 2px;
}
```

```
.pen-title h1 {
  margin: 0 0 20px;
  font-size: 48px;
  font-weight: 300;
}
.pen-title span {
  font-size: 12px;
}
.pen-title span .fa {
  color: #f30;
}
.pen-title span a {
  color: #f30;
  font-weight: 600;
  text-decoration: none;
}

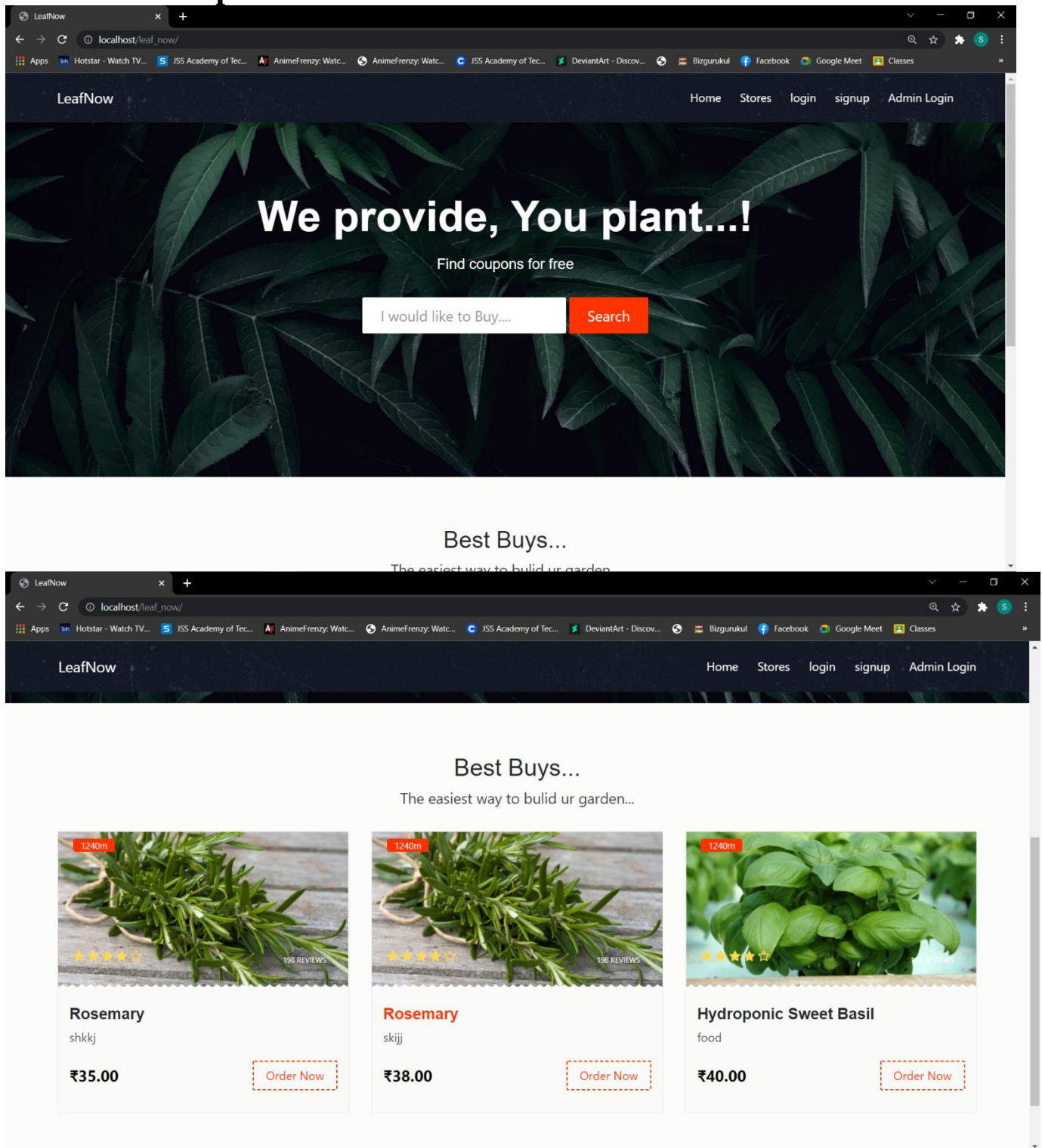
/* Form Module */
.form-module {
  position: relative;
  background: #ffffff;
  max-width: 320px;
  width: 100%;
  border-top: 5px solid #f30;
  box-shadow: 0 0 3px rgba(0, 0, 0, 0.1);
  margin: 0 auto;
}
.form-module .toggle {
  cursor: pointer;
  position: absolute;
  top: -0;
  right: -0;
  background: #;
  width: 30px;
  height: 30px;
  margin: -5px 0 0;
  color: #ffffff;
  font-size: 12px;
  line-height: 30px;
  text-align: center;
}
.form-module .toggle .tooltip {
  position: absolute;
  top: 5px;
  right: -65px;
  display: block;
  background: rgba(0, 0, 0, 0.6);
  width: auto;
  padding: 5px;
```

```
font-size: 10px;
line-height: 1;
text-transform: uppercase;
}
.form-module .toggle .tooltip:before {
  content: "";
  position: absolute;
  top: 5px;
  left: -5px;
  display: block;
  border-top: 5px solid transparent;
  border-bottom: 5px solid transparent;
  border-right: 5px solid rgba(0, 0, 0, 0.6);
}
.form-module .form {
  display: none;
  padding: 40px;
}
.form-module .form:nth-child(2) {
  display: block;
}
.form-module h2 {
  margin: 0 0 20px;
  color: #f30;
  font-size: 18px;
  font-weight: 400;
  line-height: 1;
}
.form-module input {
  outline: none;
  display: block;
  width: 100%;
  border: 1px solid #ccc;
  margin: 0 0 20px;
  padding: 10px 15px;
  box-sizing: border-box;
  font-weight: 400;
  transition: 0.3s ease;
}
.form-module input:focus {
  border: 1px solid #f30;
  color: #333333;
}
.form-module button {
  cursor: pointer;
  background: #f30;
  width: 100%;
  border: 0;
  padding: 10px 15px;
```

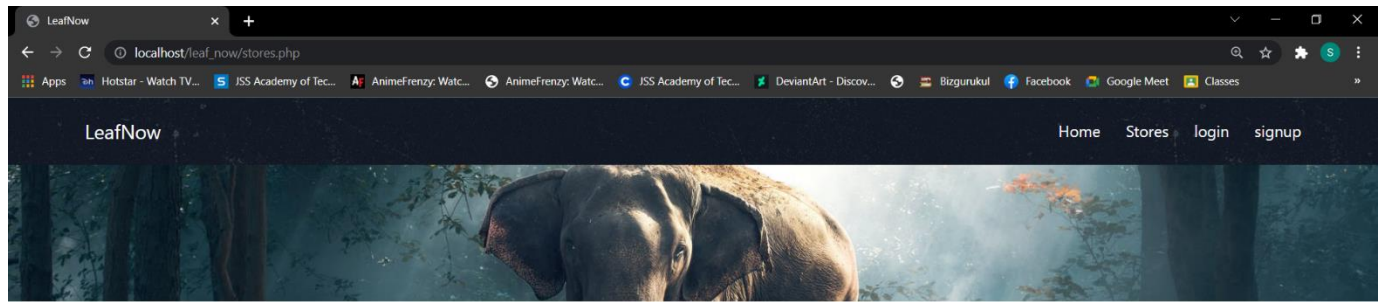
```
color: #ffffff;
transition: 0.3s ease;
}
.form-module button:hover {
  background: #b92a07;
}
.form-module .cta {
  background: #f2f2f2;
  width: 100%;
  padding: 15px 40px;
  box-sizing: border-box;
  color: #666666;
  font-size: 12px;
  text-align: center;
}
.form-module .cta a {
  color: #333333;
  text-decoration: none;
}
```

IMPLEMENTATION

Snapshots :




P1





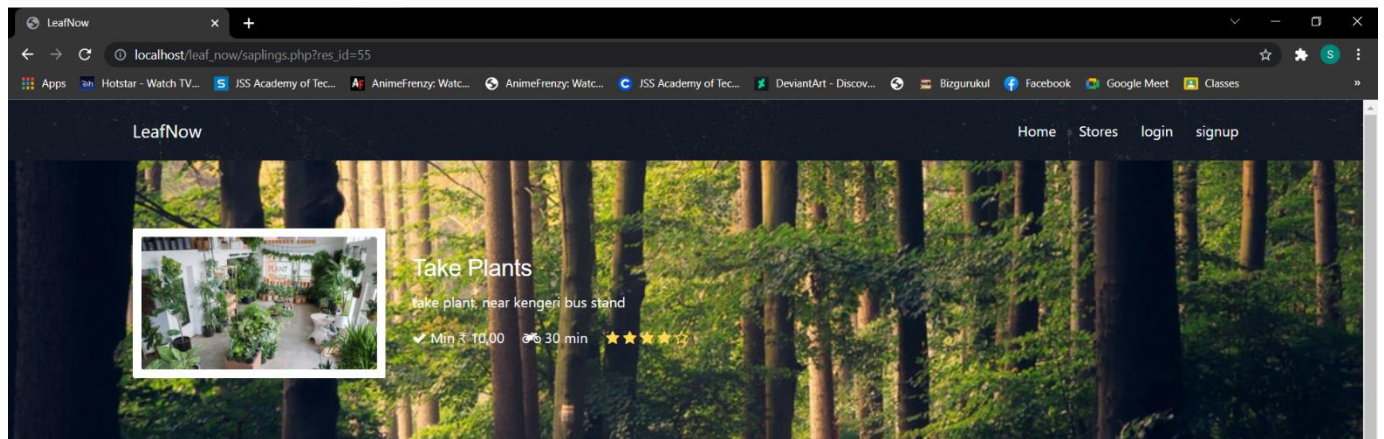
Take Plants
take plant, near kengeri bus stand ...
✓ Min ₹ 10,00 🕒 30 min



Sell Plants
qwe, fgh, 2314156 ...
✓ Min ₹ 10,00 🕒 30 min

★★★★☆
245 Reviews
[View Types](#)


★★★★☆
245 Reviews
[View Types](#)




Your Shopping Cart

TOTAL
₹0
Free Shipping
[Checkout](#)

POPULAR ORDERS STORES!

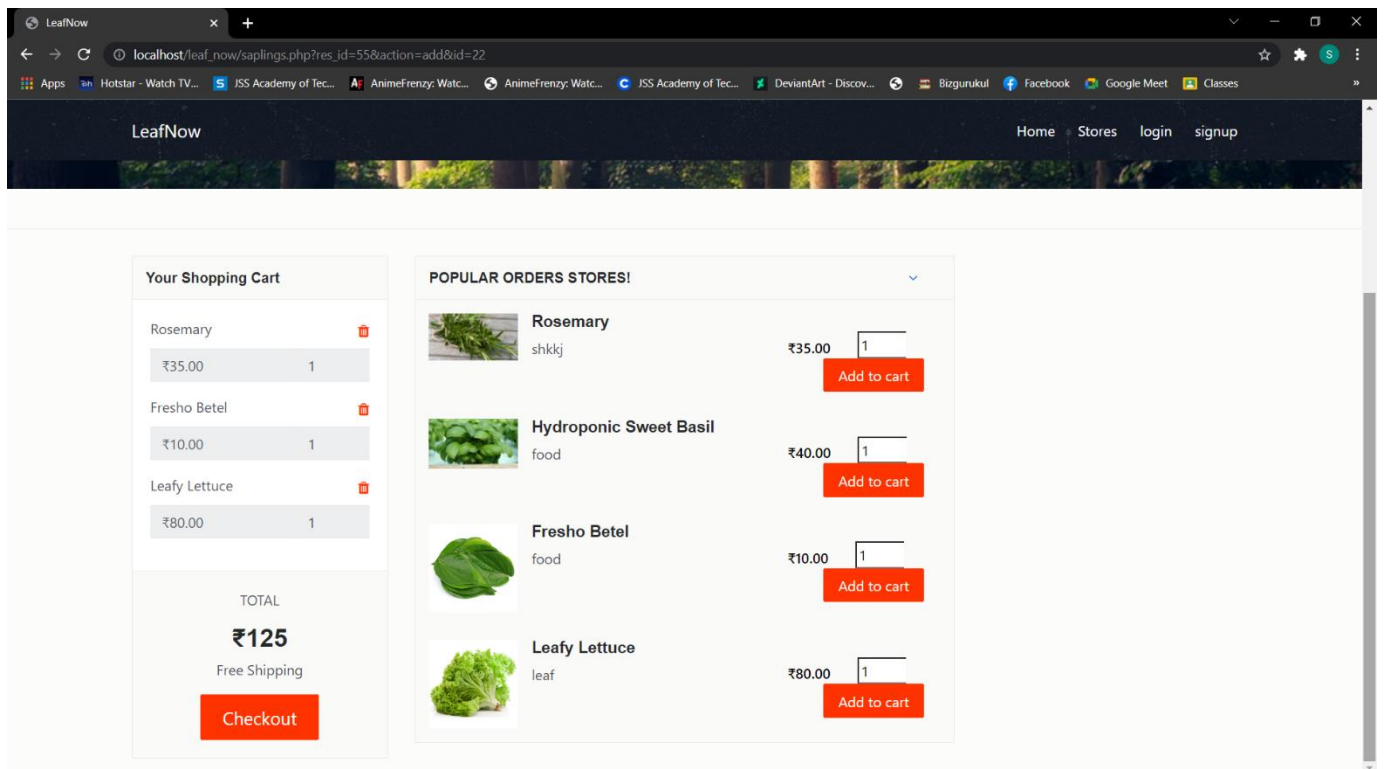
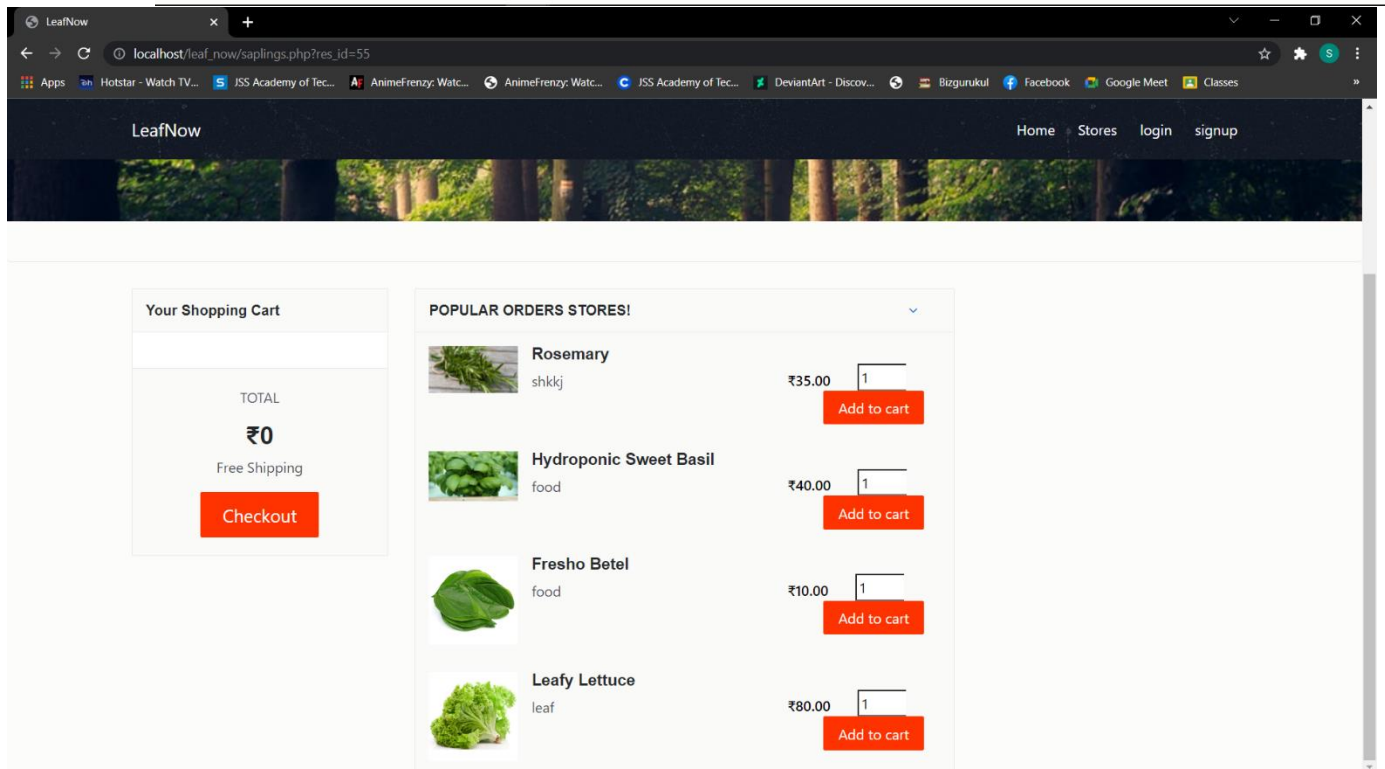


Rosemary
shklj
₹35.00
[Add to cart](#)



Hydroponic Sweet Basil
food
₹40.00
[Add to cart](#)

P1



P1

The image shows two screenshots of a web browser. The top screenshot displays a login form titled "Login Form" at the URL `localhost/leaf_now/login.php`. The form includes a text input for the username "Sujithap67", a password input field, a red "login" button, a "Home" link, and a "Not registered? Create an account" link. The bottom screenshot shows the checkout page at `localhost/leaf_now/checkout.php` for "LeafNow". It features a "Cart Summary" table with a subtotal of ₹125, free shipping, and a total of ₹125. Below the table, there are radio buttons for "Payment on delivery" (selected) and "Paypal". The "Payment on delivery" option includes a note: "Please send your cheque to Store Name, Store Street, Store Town, Store State / County, Store Postcode." At the bottom, there is a green "Order now" button and a "Print Receipt" button.

login

localhost/leaf_now/login.php

Login Form

Login to your account

Sujithap67

login

[Home](#)

Not registered? [Create an account](#)

LeafNow

localhost/leaf_now/checkout.php

Home Stores your orders logout

Cart Summary

Cart Subtotal	₹125
Shipping & Handling	free shipping
Total	₹125

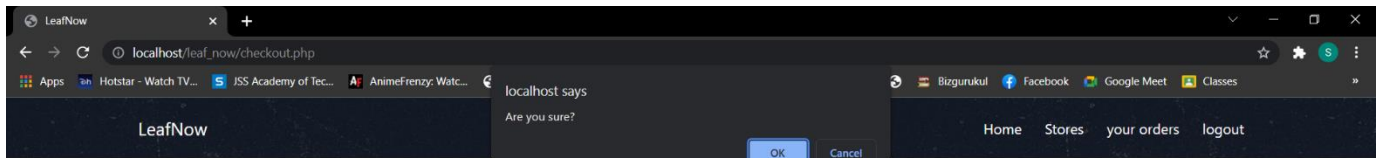
☒ Payment on delivery
Please send your cheque to Store Name, Store Street, Store Town, Store State / County, Store Postcode.

☐ Paypal

Order now

Print Receipt


P1



Cart Summary

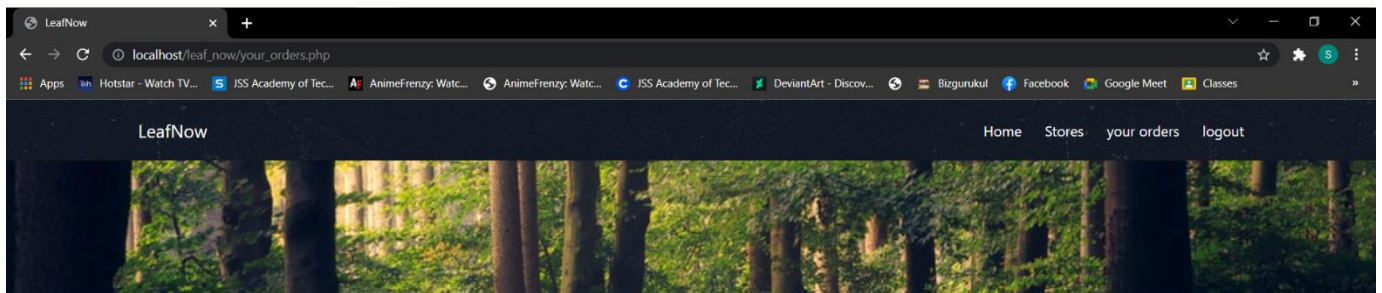
Cart Subtotal	₹125
Shipping & Handling	free shipping
Total	₹125

☒ Payment on delivery
Please send your cheque to Store Name, Store Street, Store Town, Store State / County, Store Postcode.

☐ Paypal 

[Order now](#)

[Print Receipt](#)



Item	Quantity	price	status	Date	Action
Rosemary	2	₹35.00	Dispatch	2021-10-17 11:41:21	🗑️
Hydroponic Sweet Basil	2	₹40.00	Dispatch	2021-10-17 11:41:21	🗑️
Fresho Betel	1	₹10.00	Dispatch	2021-10-17 11:41:21	🗑️
Leafy Lettuce	1	₹80.00	Dispatch	2021-10-17 11:41:21	🗑️

The image displays two screenshots of a web application. The top screenshot shows a registration form for 'LeafNow' at the URL `localhost/leaf_now/registration.php`. The form includes fields for User-Name, First Name, Last Name, Email address, Phone number, Password, Repeat password, and Delivery Address. A red 'Register' button is at the bottom. The bottom screenshot shows an administration login page at `localhost/Leaf_Now/admin/index.php`. It features a red circular profile icon, input fields for 'username' and 'password', a red 'login' button, and a link to 'Create an account' for users who are not registered.

LeafNow

Home Stores login signup

User-Name

UserName

First Name

First Name

Last Name

Last Name

Email address

Enter email

Phone number

Phone

We'll never share your email with anyone else.

Password

Password

Repeat password

Password

Delivery Address

Register

Administration

login Account

username

password



login

Not registered? [Create an account](#)

[HOME](#)

The screenshot shows the Leaf Now admin dashboard. The left sidebar contains a menu with 'HOME' and 'LOG' sections. Under 'HOME', there is a 'Dashboard' link. Under 'LOG', there are links for 'Users', 'Store', 'Plant', and 'Orders'. The main content area is titled 'Dashboard' and displays four summary cards: 'Stores' (2), 'Plants' (6), 'Customer' (1), and 'Orders' (4). Each card has a corresponding icon (shopping bag, leaf, person, and shopping cart respectively).

The screenshot shows the Leaf Now admin dashboard with the 'Users' section selected in the sidebar. The main content area is titled 'Dashboard' and displays a section for 'All Registered users'. It includes a search bar and a table with the following data:

Username	First-Name	Last-Name	Email	Phone	Address	Reg-Date	Action
Sujithap67	sujith	Ap	sujithapsuji67@gmail.com	+916361844216	Jss Boys hostel, Bangalore	2021-10-15 19:06:05	 

Showing 1 to 1 of 1 entries

Navigation: Previous | 1 | Next

Leaf Now

localhost/Leaf_Now/admin/add_users.php

Stores

LOG

- Users
 - All Users
 - Add Users
- Store
- Plants
- Orders

Add Users

Username:

First-Name:

Last-Name:

Email:

Password:

Phone:

Address:

Leaf Now

localhost/Leaf_Now/admin/allstores.php



Leaf Now

HOME

- Dashboard
- LOG
- Users
- Store
 - All Stores
 - Add Category
 - Add Store
- Plants
- Orders

All stores data

Search:

Cat	Store-Name	Email	Phone	Url	Open Hrs	Close Hrs	Open Days	Address	Store-Image	Date	Action
Herbs	Take Plants	takeplants@gmail.com	9856741235	www.takeplants.com	9am	7pm	mon-fri	take plant, near kengeri bus stand		2021-10-15 19:57:43	<input type="button" value="edit"/> <input type="button" value="delete"/>
Shrubs	Sell Plants	SellPlants@gmail.com	9854736217	www.SellPlants.com	9am	7pm	mon-fri	qwe, fgh, 2314156		2021-10-15 20:16:12	<input type="button" value="edit"/> <input type="button" value="delete"/>

Showing 1 to 2 of 2 entries

Previous **1** Next

Leaf Now

localhost/Leaf_Now/admin/add_category.php

LOG

- Users
- Store
 - All Stores
 - Add Category
 - Add Stores
- Types
- Orders

Add Stores Category

Category

Category Name

save Cancel

Listed Categories

ID#	Category Name	Date	Action
14	Climbers	2021-10-15 19:26:08	
13	Creepers	2021-10-15 19:25:48	
12	Shrubs	2021-10-15 19:24:08	
11	Herbs	2021-10-15 19:23:51	

Leaf Now

localhost/Leaf_Now/admin/add_stores.php

HOME

- Dashboard
- LOG
 - Users
 - Store
 - All Stores
 - Add Category
 - Add Stores
 - Plants
 - Orders

Add Stores

Store Name

BeFree

Bussiness E-mail

example@gmail.com

Phone

+91-1234567890

website URL

http://example.com

Open Hours

--Select your Hours--

Close Hours

--Select your Hours--

Open Days

--Select your Days--

Image

Choose File No file chosen

Select Category

--Select Category--

Store Address

Leaf Now

localhost/Leaf_Now/admin/all_types.php

Leaf Now

HOME

Dashboard

LOG

Users

Store

Plants

All Plants

Add Plant



















Orders

All Plants data

Export data to Copy, CSV, Excel, PDF & Print

Copy CSV Excel PDF Print

Search:

Stores	Plants-Name	Slogan	Price	Image	Action
Sell Plants	Schefflera Variegated	plants	₹210.00		 
Sell Plants	Rosemary	skjj	₹38.00		 
Take Plants	Leafy Lettuce	leaf	₹80.00		 
Take Plants	Fresho Betel	food	₹10.00		 
Take Plants	Hydroponic Sweet Basil	food	₹40.00		 
Take Plants	Rosemary	shkkj	₹35.00		 
Stores	Plants-Name	Slogan	Price	Image	Action

Showing 1 to 6 of 6 entries

Previous 1 Next

Leaf Now

localhost/Leaf_Now/admin/add_types.php

Leaf Now

HOME

Dashboard

LOG

Users

Store

Plants

All Plants

Add Plants

Orders

Dashboard

Add Plants to Store

Plant Name

Plants

About

slogan

price

₹

Image

Choose File No file chosen

Select Category

--Select Store--

save Cancel

Leaf Now

localhost/Leaf_Now/admin/all_orders.php

AppsHotstar - Watch TV...JSS Academy of Tec...AnimeFrenzy: Watc...AnimeFrenzy: Watc...JSS Academy of Tec...DeviantArt - Discov...BizgurukulFacebookGoogle MeetClasses

Leaf Now

HOME

Dashboard

LOG

Users

Store

Plant

Orders









All Orders

Dashboard

All user Orders

Show 10 entries

Search:

Username	Title	Quantity	price	Address	status	Reg-Date	Action
Sujithap67	Rosemary	2	₹35.00	Jss Boys hostel, Bangalore	Dispatch	2021-10-17 11:41:21	 
Sujithap67	Hydroponic Sweet Basil	2	₹40.00	Jss Boys hostel, Bangalore	Dispatch	2021-10-17 11:41:21	 
Sujithap67	Fresho Betel	1	₹10.00	Jss Boys hostel, Bangalore	Dispatch	2021-10-17 11:41:21	 
Sujithap67	Leafy Lettuce	1	₹80.00	Jss Boys hostel, Bangalore	Dispatch	2021-10-17 11:41:21	 

Showing 1 to 4 of 4 entries

Previous1Next

BIBLIOGRAPHY

- <https://www.w3schools.com>
- <https://www.geeksforgeeks.org>

About my TEAM

Sujith A P <HTML>

Priya Varshini <CSS>

Ajay <Design and info>

George<Design and info>

