

# ADIDAS DASHBOARD

899.90M

Sum of Total Sales

332.13M

Sum of Operating Profit

2M

Sum of Units Sold

6

Count of Product

Region



All



State



All



City



All



Invoice Date



01-01-2020



31-12-2021



Sales Method

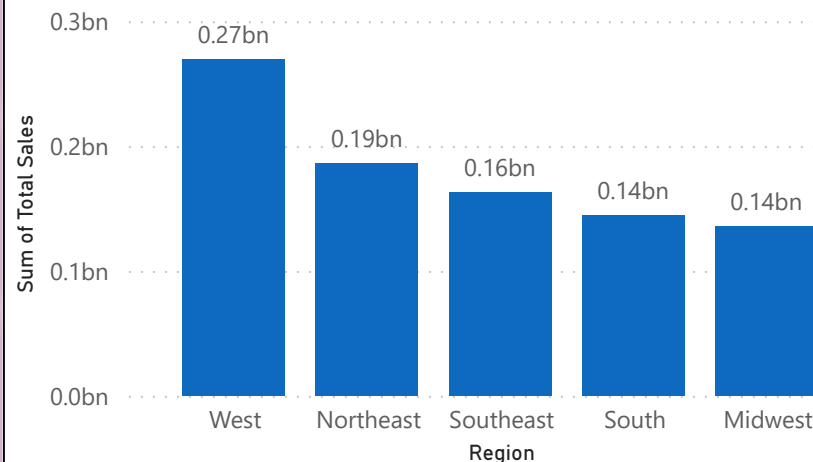


☐ In-store

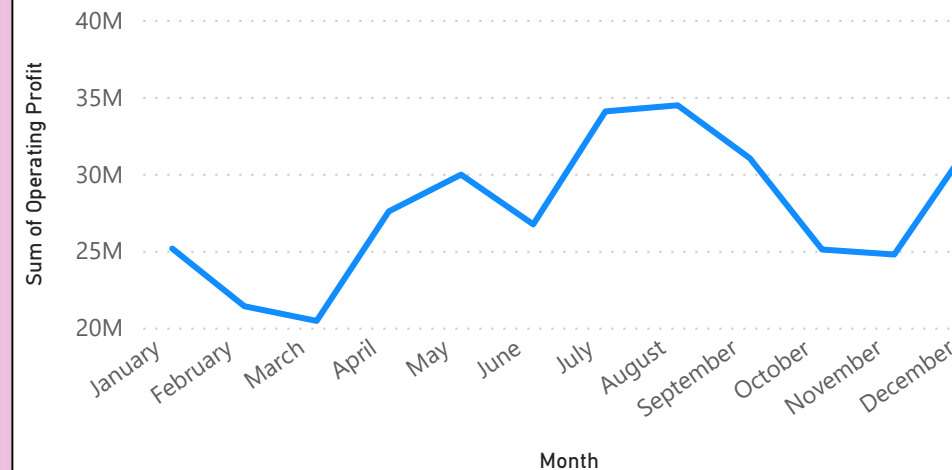
☐ Online

☐ Outlet

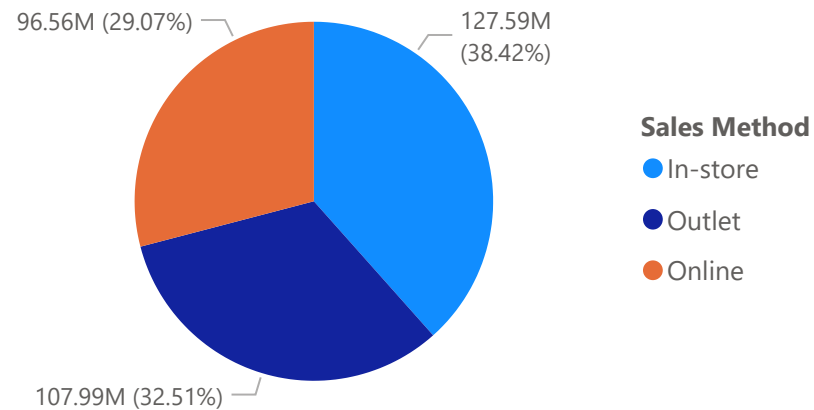
Sum of Total Sales by Region



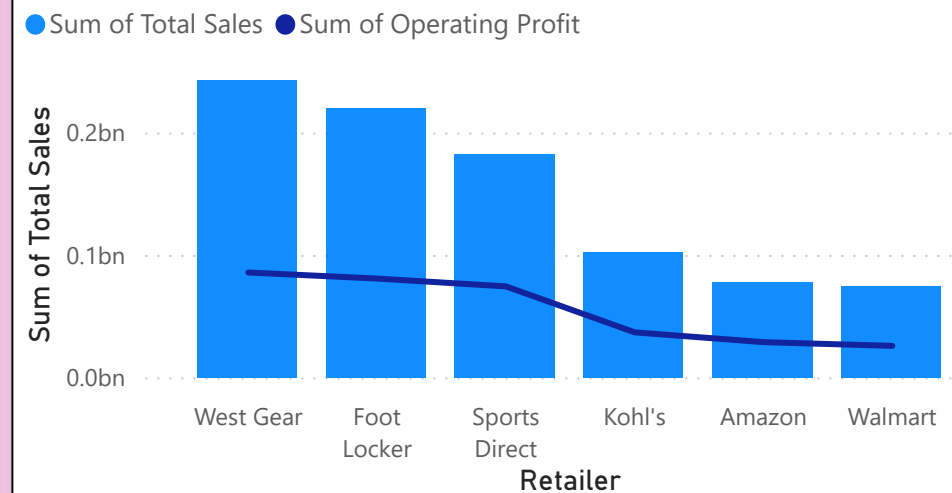
Sum of Operating Profit by Month



Sum of Operating Profit by Sales Method



Sum of Total Sales and Sum of Operating Profit by Retailer



# ADIDAS DASHBOARD

899.90M

Sum of Total Sales

332.13M

Sum of Operating Profit

2M

Sum of Units Sold

6

Count of Product

Region

All

State

All

City

All

Invoice Date

01-01-2020

31-12-2021

Sales Method

☐ In-store

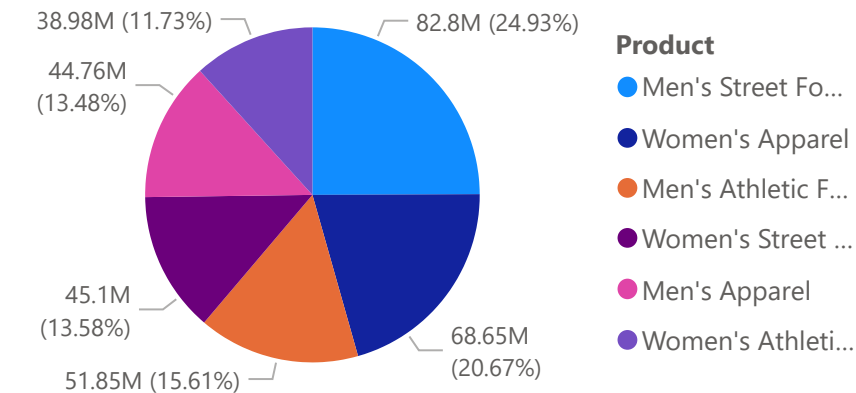
☐ Online

☐ Outlet

Sum of Total Sales by Product



Sum of Operating Profit by Product



| Product                   | In-store | Online | Outlet | Total   |
|---------------------------|----------|--------|--------|---------|
| Men's Apparel             | 85375    | 117766 | 103542 | 306683  |
| Men's Athletic Footwear   | 117150   | 163855 | 154521 | 435526  |
| Men's Street Footwear     | 176030   | 225121 | 192169 | 593320  |
| Women's Apparel           | 120500   | 163937 | 149390 | 433827  |
| Women's Athletic Footwear | 85450    | 120755 | 111031 | 317236  |
| Women's Street Footwear   | 105485   | 147659 | 139125 | 392269  |
| Total                     | 689990   | 939093 | 849778 | 2478861 |

Sum of Units Sold by Retailer

