

HOSPITAL BEDS DASHBOARD

156

Count of Cities

58K

Sum of No of Hospitals

69K

Sum of ICU Beds

512K

Sum of General Beds

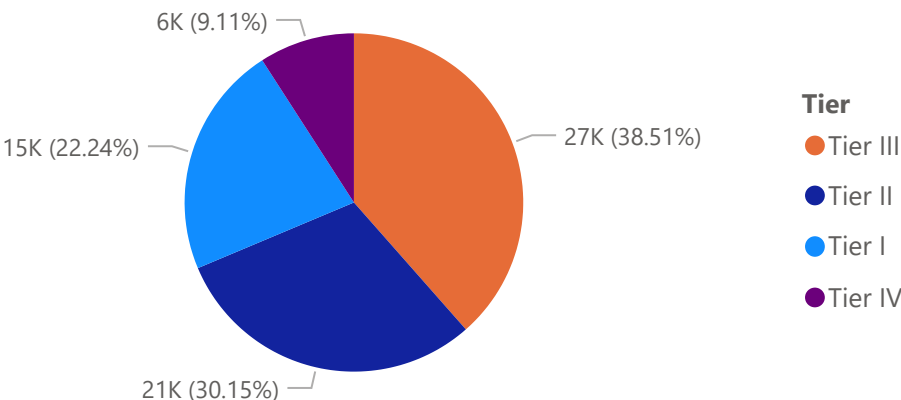
Tier

- ☐ Tier I
- ☐ Tier II
- ☐ Tier III
- ☐ Tier IV

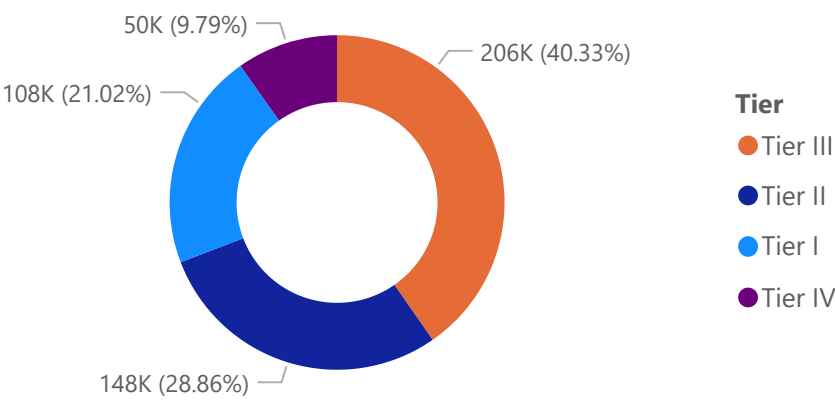
State code

- ☐ AP
- ☐ BR
- ☐ CG
- ☐ CH
- ☐ DL
- ☐ GJ
- ☐ HR
- ☐ JH
- ☐ JK
- ☐ KA
- ☐ KL

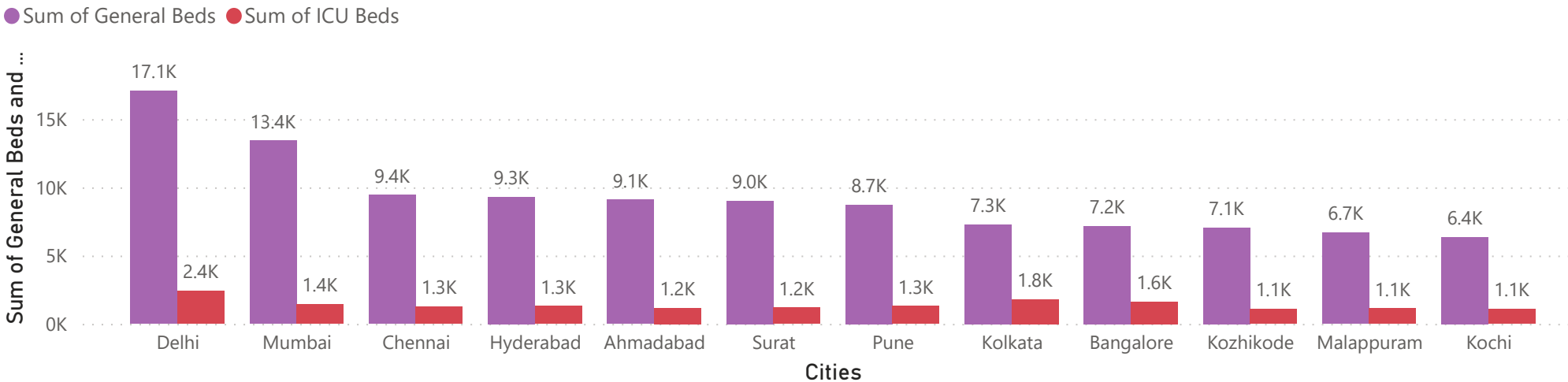
Sum of ICU Beds by Tier



Sum of General Beds by Tier



Sum of General Beds and Sum of ICU Beds by Cities



HOSPITAL BEDS DASHBOARD

58K

Sum of No of Hospitals

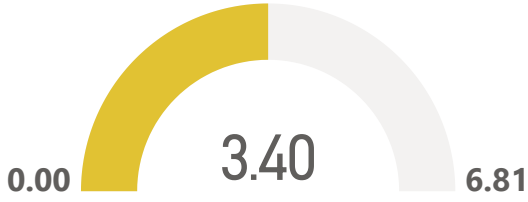
69K

Sum of ICU Beds

275M

Sum of Population

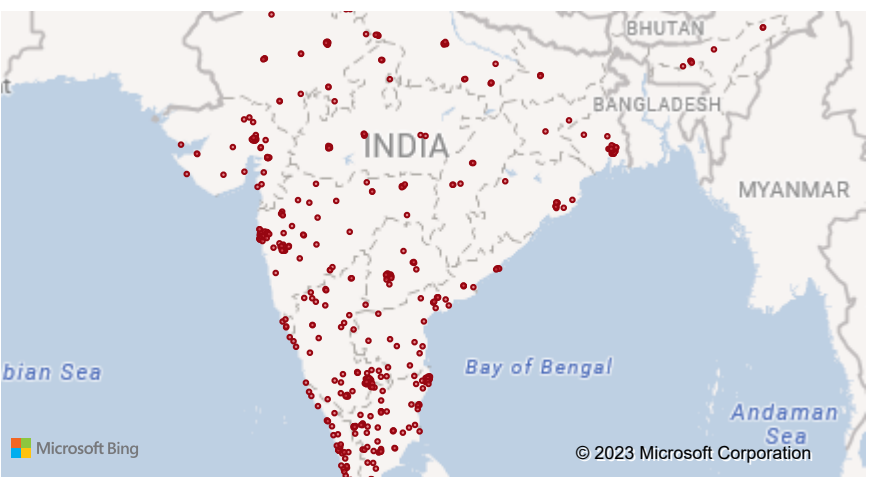
Average of beds per 1000 people



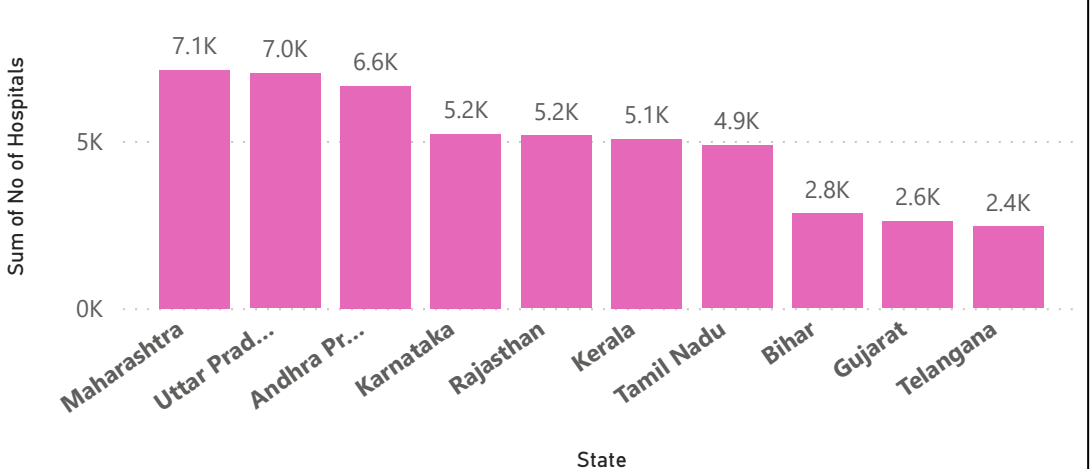
- Tier
- ☐ Tier I
 - ☐ Tier II
 - ☐ Tier III
 - ☐ Tier IV

- State code
- ☐ AP
 - ☐ BR
 - ☐ CG
 - ☐ CH
 - ☐ DL
 - ☐ GJ
 - ☐ HR
 - ☐ JH
 - ☐ JK
 - ☐ KA
 - ☐ KL

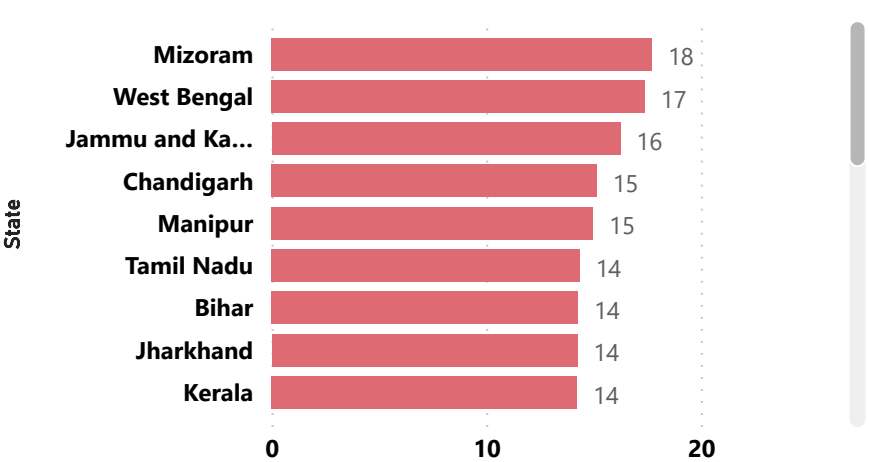
Pincode



Sum of No of Hospitals by State



Average of ratio of icu beds to General beds by State



Sum of Population and Sum of Total Beds by Cities

