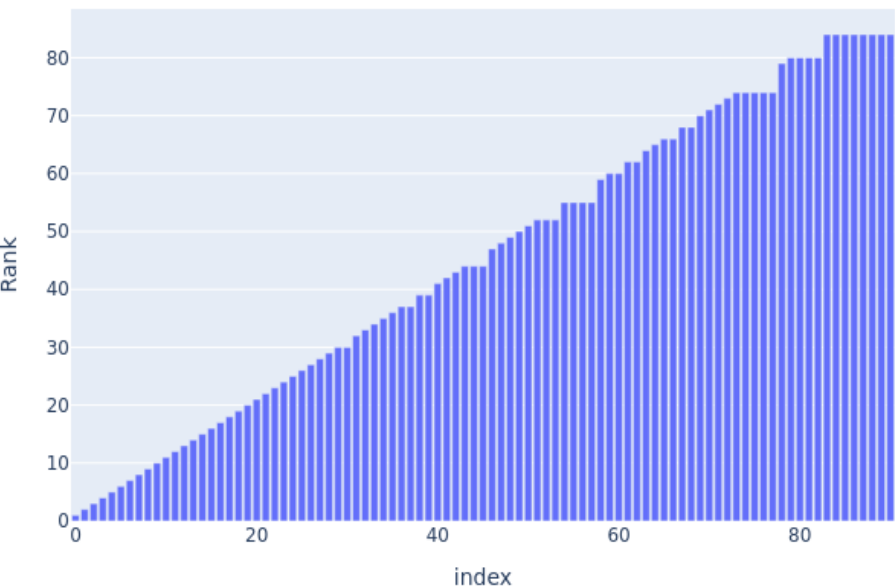


Report with Visualizations and Summa

Summary of Rank:

| | |
|-------|-----------|
| count | 91.000000 |
| mean | 45.307692 |
| std | 25.652244 |
| min | 1.000000 |
| 25% | 23.500000 |
| 50% | 44.000000 |
| 75% | 68.000000 |
| max | 84.000000 |

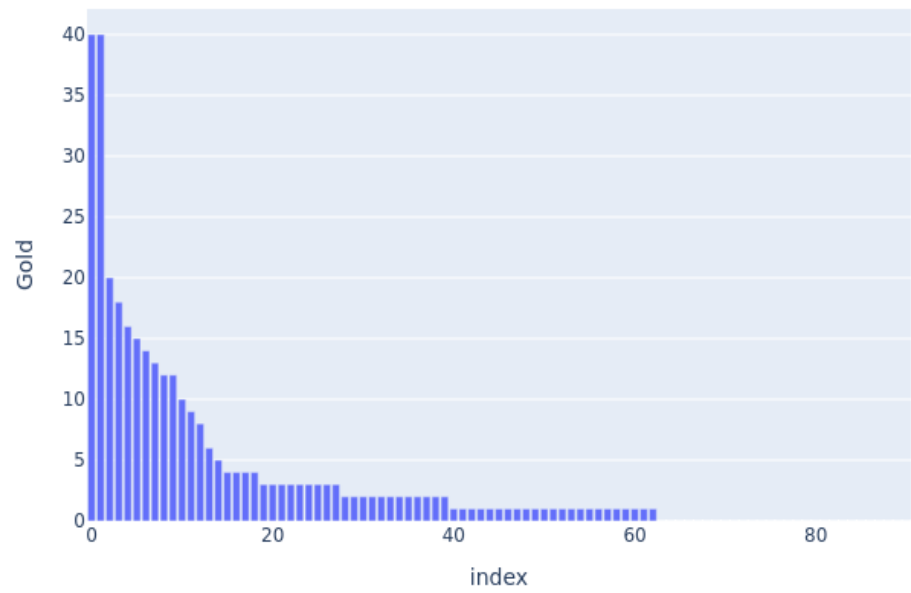
Rank Distribution



Summary of Gold:

| | |
|-------|-----------|
| count | 91.000000 |
| mean | 3.604396 |
| std | 6.990278 |
| min | 0.000000 |
| 25% | 0.000000 |
| 50% | 1.000000 |
| 75% | 3.000000 |
| max | 40.000000 |

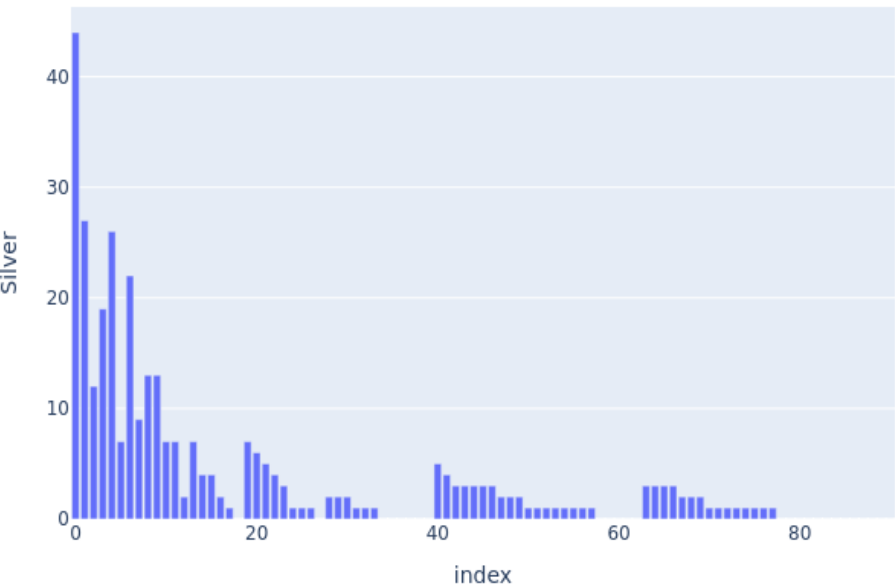
Gold Distribution



Summary of Silver:

| | |
|-------|-----------|
| count | 91.000000 |
| mean | 3.593407 |
| std | 6.770816 |
| min | 0.000000 |
| 25% | 0.000000 |
| 50% | 1.000000 |
| 75% | 3.000000 |
| max | 44.000000 |

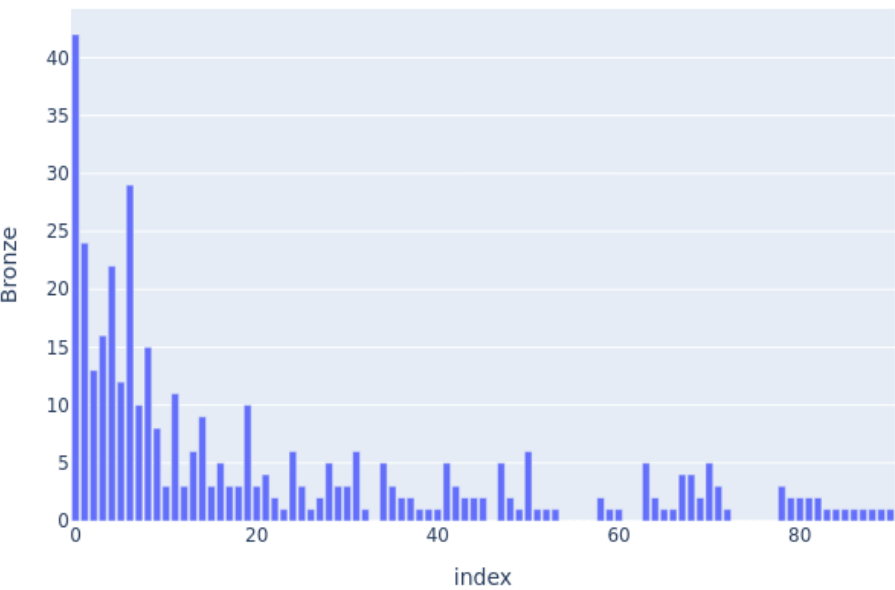
Silver Distribution



Summary of Bronze:

| | |
|-------|-----------|
| count | 91.000000 |
| mean | 4.219780 |
| std | 6.558798 |
| min | 0.000000 |
| 25% | 1.000000 |
| 50% | 2.000000 |
| 75% | 5.000000 |
| max | 42.000000 |

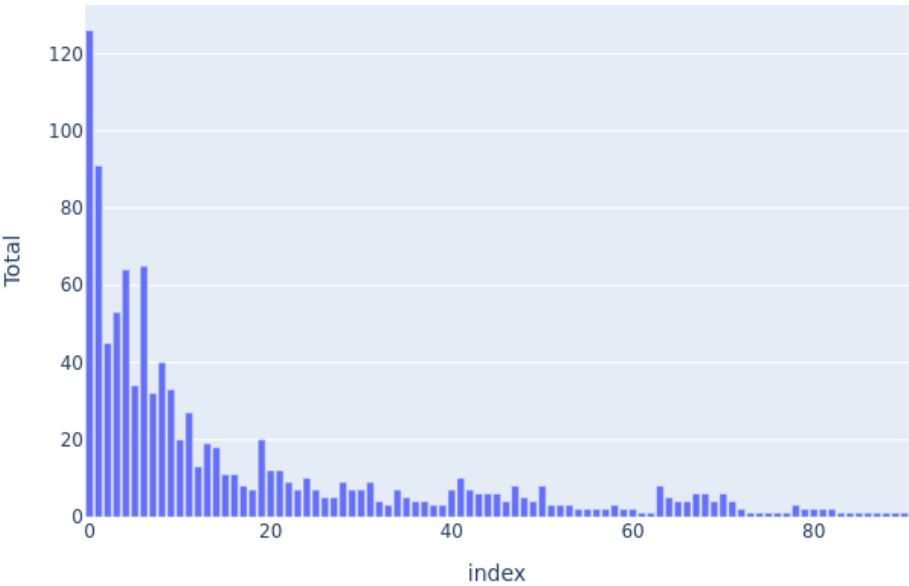
Bronze Distribution



Summary of Total:

| | |
|-------|------------|
| count | 91.000000 |
| mean | 11.417582 |
| std | 19.702829 |
| min | 1.000000 |
| 25% | 2.000000 |
| 50% | 5.000000 |
| 75% | 9.000000 |
| max | 126.000000 |

Total Distribution



Summary of Country:

Country

| | |
|----------------|---|
| United States | 1 |
| China | 1 |
| Japan | 1 |
| Australia | 1 |
| France | 1 |
| Netherlands | 1 |
| Great Britain | 1 |
| South Korea | 1 |
| Italy | 1 |
| Germany | 1 |
| New Zealand | 1 |
| Canada | 1 |
| Uzbekistan | 1 |
| Hungary | 1 |
| Spain | 1 |
| Sweden | 1 |
| Kenya | 1 |
| Norway | 1 |
| Ireland | 1 |
| Brazil | 1 |
| Iran | 1 |
| Ukraine | 1 |
| Romania | 1 |
| Georgia | 1 |
| Belgium | 1 |
| Bulgaria | 1 |
| Serbia | 1 |
| Czech Republic | 1 |
| Denmark | 1 |
| Azerbaijan | 1 |
| Croatia | 1 |
| Cuba | 1 |
| Bahrain | 1 |
| Slovenia | 1 |
| Chinese Taipei | 1 |
| Austria | 1 |
| Hong Kong | 1 |
| Philippines | 1 |

| | | |
|--------------------|---|--|
| Algeria | 1 | |
| Indonesia | 1 | |
| Israel | 1 | |
| Poland | 1 | |
| Kazakhstan | 1 | |
| Jamaica | 1 | |
| South Africa | 1 | |
| Thailand | 1 | |
| Ethiopia | 1 | |
| Switzerland | 1 | |
| Ecuador | 1 | |
| Portugal | 1 | |
| Greece | 1 | |
| Argentina | 1 | |
| Egypt | 1 | |
| Tunisia | 1 | |
| Botswana | 1 | |
| Chile | 1 | |
| St Lucia | 1 | |
| Uganda | 1 | |
| Dominican Republic | 1 | |
| Guatemala | 1 | |
| Morocco | 1 | |
| Dominica | 1 | |
| Pakistan | 1 | |
| Turkey | 1 | |
| Mexico | 1 | |
| Armenia | 1 | |
| Colombia | 1 | |
| North Korea | 1 | |
| Kyrgyzstan | 1 | |
| Lithuania | 1 | |
| India | 1 | |
| Moldova | 1 | |
| Kosovo | 1 | |
| Cyprus | 1 | |
| Fiji | 1 | |
| Jordan | 1 | |
| Mongolia | 1 | |
| Panama | 1 | |

| | |
|----------------------|---|
| Tajikistan | 1 |
| Albania | 1 |
| Grenada | 1 |
| Malaysia | 1 |
| Puerto Rico | 1 |
| Cape Verde | 1 |
| Ivory Coast | 1 |
| Refugee Olympic Team | 1 |
| Peru | 1 |
| Qatar | 1 |
| Singapore | 1 |
| Slovakia | 1 |
| Zambia | 1 |



Summary of Country Code:

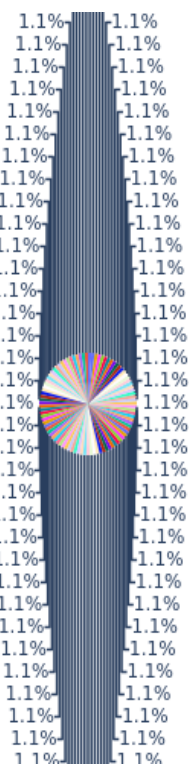
Country Code

| | |
|-----|---|
| US | 1 |
| CHN | 1 |
| JPN | 1 |
| AUS | 1 |
| FRA | 1 |
| NED | 1 |
| GBG | 1 |
| KOR | 1 |
| ITA | 1 |
| GER | 1 |
| NZ | 1 |
| CAN | 1 |
| UZB | 1 |
| HUN | 1 |
| SPA | 1 |
| SWE | 1 |
| KEN | 1 |
| NOR | 1 |
| IRE | 1 |
| BRZ | 1 |
| IRN | 1 |
| UKR | 1 |
| ROM | 1 |
| GEO | 1 |
| BEL | 1 |
| BUL | 1 |
| SER | 1 |
| CZE | 1 |
| DEN | 1 |
| AZE | 1 |
| CRO | 1 |
| CUB | 1 |
| BHR | 1 |
| SLO | 1 |
| TPE | 1 |
| AUT | 1 |
| HK | 1 |
| PHI | 1 |

| | |
|-----|---|
| ALG | 1 |
| IDN | 1 |
| ISR | 1 |
| POL | 1 |
| KAZ | 1 |
| JAM | 1 |
| SA | 1 |
| THA | 1 |
| ETH | 1 |
| SWI | 1 |
| ECU | 1 |
| POR | 1 |
| GRE | 1 |
| ARG | 1 |
| EGY | 1 |
| TUN | 1 |
| BOT | 1 |
| CHI | 1 |
| LCA | 1 |
| UGA | 1 |
| DOM | 1 |
| GUA | 1 |
| MOR | 1 |
| DMA | 1 |
| PKN | 1 |
| TUR | 1 |
| MEX | 1 |
| ARM | 1 |
| COL | 1 |
| PRK | 1 |
| KGZ | 1 |
| LTU | 1 |
| IND | 1 |
| MDA | 1 |
| KOS | 1 |
| CYP | 1 |
| FIJ | 1 |
| JOR | 1 |
| MGL | 1 |
| PAN | 1 |

| | |
|-----|---|
| TJK | 1 |
| ALB | 1 |
| GRN | 1 |
| MAS | 1 |
| PUR | 1 |
| CPV | 1 |
| CIV | 1 |
| EOR | 1 |
| PER | 1 |
| QAT | 1 |
| SIN | 1 |
| SVK | 1 |
| ZAM | 1 |

Country Code Distribution



| |
|-----|
| US |
| CHN |
| JPN |