

week_num2	previous_week_revenue	current_week_revenue	wow_revenue
53	933,134.43	1,201,600.58	28.8%
52	1,070,439.10	933,134.43	-12.8%
51	1,026,549.11	1,070,439.10	4.3%
50	980,152.37	1,026,549.11	4.7%
49	1,008,776.60	980,152.37	-2.8%
Total	933,134.43	1,201,600.58	28.8%

CREDIT CARD TRANSACTION REPORT

57M

Revenue

8M

Total Interest

46M

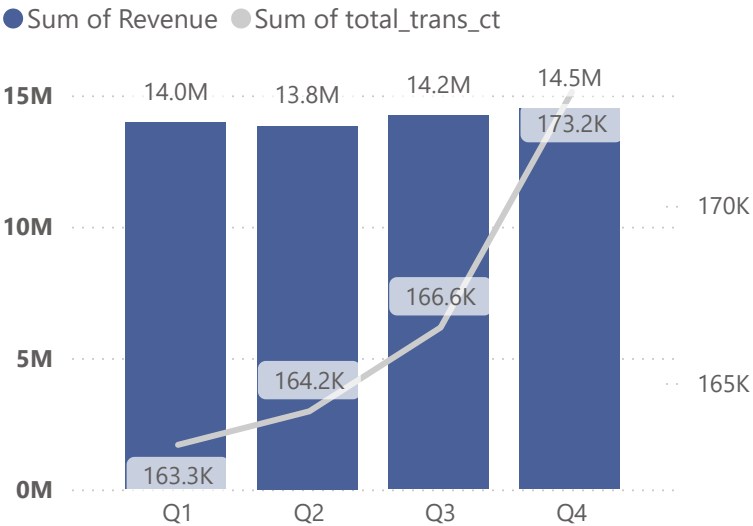
Amount

667K

Count

card_category	Sum of Revenue	Sum of total_trans_amt	Sum of interest_earned
Blue	47188612	37840749	6614173
Gold	2533682	2091362	384755
Platinum	1135608	953314	161629
Silver	5659109	4647596	821923
Total	56517011	45533021	7982480

QTR Revenue and Total transaction count



week_start_date

All

Gold

Silver

Blue

Platinum

low Income

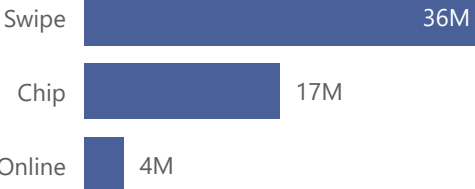
Medium

High

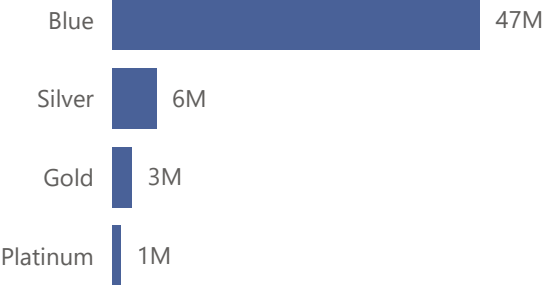
F

M

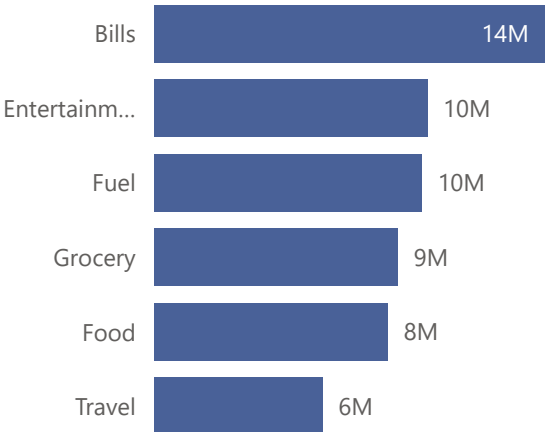
Revenue by used_chip



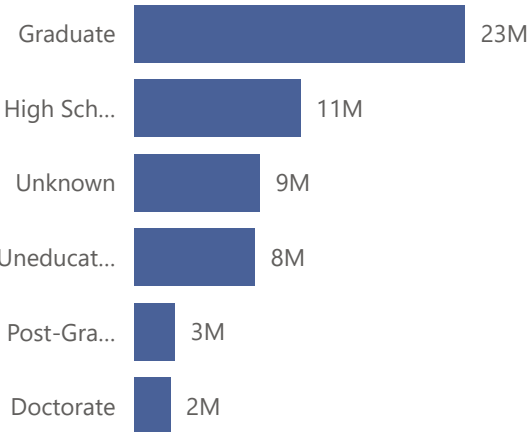
Revenue by Card_category



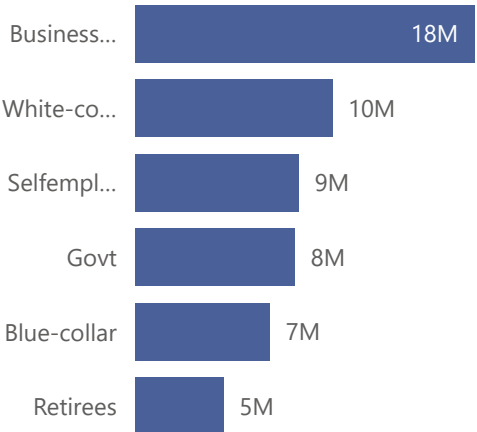
Revenue by Expenditure



Revenue by Education-level



Revenue by Customer_job



CREDIT CARD CUSTOMER REPORT

Revenue

57M

Total Interest

8M

Income

588M

CSS

3.19

Q4

Q3

Q2

Q1

week_start_date

All

M

31M

F

26M

Swipe

Online

Chip

Gold

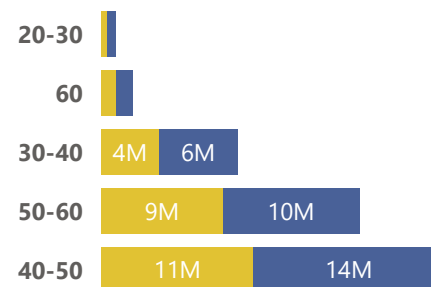
Silver

Blue

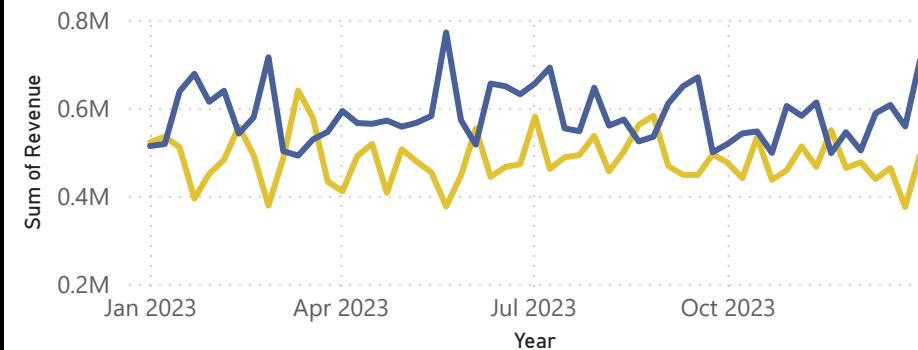
Platinum

customer_job	Sum of Revenue	Sum of interest_earned	Sum of income
Businessman	17697472	2584604	190350431
White-collar	10283124	1464691	105618475
Selfemployeed	8542826	1141510	77659931
Govt	8335534	1182231	90834727
Blue-collar	7040606	967751	73516911
Retirees	4617448	641692	49619308
Total	56517011	7982480	587599783

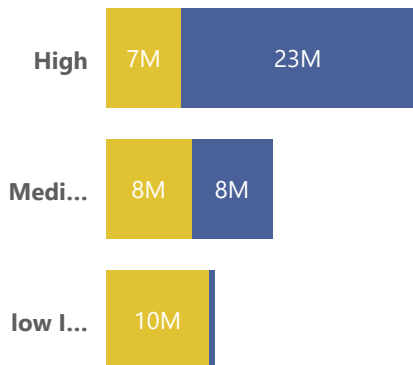
Revenue by Age Group



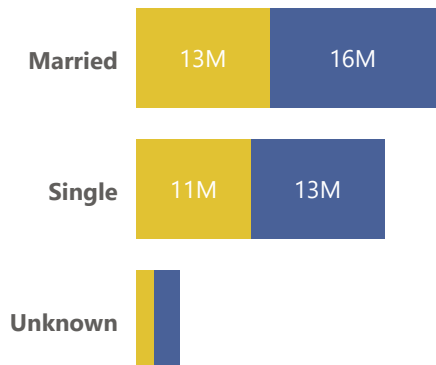
Revenue by Week



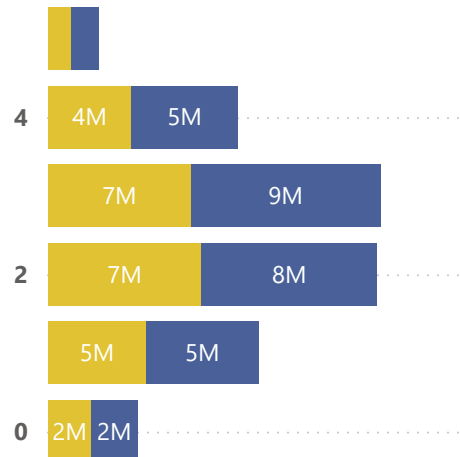
Revenue by Income



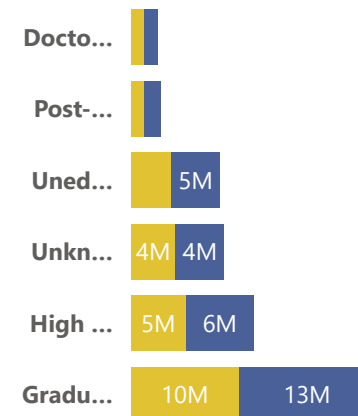
Revenue by Marital Status



Revenue by Dependent_count



Revenue by Education_level



Top 5 States

