

# Bank Loan Report/Summary



Unfiltered

Summary

Overview

Details

## PURPOSE

All

## GRADE

All

## STATE

All

### Total Loan Application

38.58K

MTD  
4314

MOM  
6.9%

### Total Funded Amount

\$435.8M

MTD  
54.0M

MOM  
13.0%

### Total Amount Received

473.1M

MTD  
58.1M

MOM  
15.8%

### Total Interest Rate

12.0%

MTD  
12.4%

MOM  
3.5%

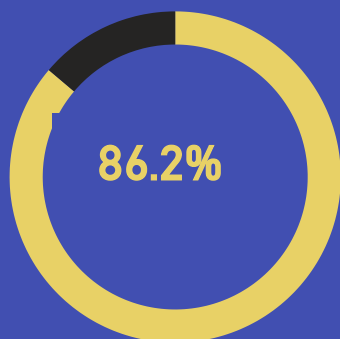
### AVG DTI

13.3%

MTD  
13.7%

MOM  
2.7%

### Good Loan Issued



#### Good Loan Applications

33K

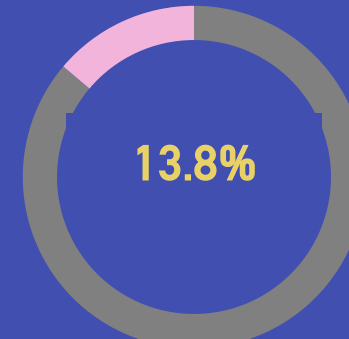
#### Good Loan Funded...

370M

#### Good Loan Total Received

436M

### Bad Loan Issued



#### Bad Loan Applications

5K

#### Bad Loan Funded Amount

66M

#### Bad Loan Total Received

37M

### Loan Status

loan_status	Total Loan Applications	Total Funded Amount	Total Amount Received	MTD Funded Amount	MTD Amount Received	Total Intrest Rate	Avg DTI
Fully Paid	32145	\$35,13,58,350	411586256	41302025	47815851	11.64%	13.17%
Current	1098	\$1,88,66,500	24199914	3946625	4934318	15.10%	14.72%
Charged Off	5333	\$6,55,32,225	37284763	8732775	5324211	13.88%	14.00%
Total	38576	\$43,57,57,075	473070933	53981425	58074380	12.05%	13.33%



Unfiltered

Summary

Overview

Details

SELECT MEASURE

Total Funded Am... ▾

PURPOSE

All ▾

GRADE

All ▾

STATE

All ▾

# Bank Loan Report/Summary

Total Loan Application

38.58K

MTD

4314

MOM

6.9%

Total Funded Amount

\$435.8M

MTD

54.0M

MOM

13.0%

Total Amount Received

473.1M

MTD

58.1M

MOM

15.8%

Total Interest Rate

12.0%

MTD

12.4%

MOM

3.5%

AVG DTI

13.3%

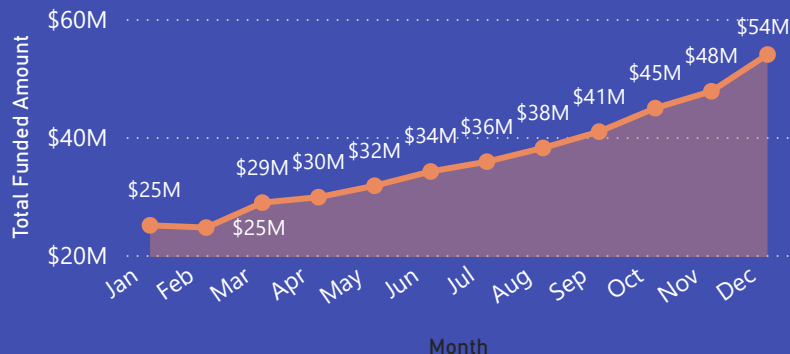
MTD

13.7%

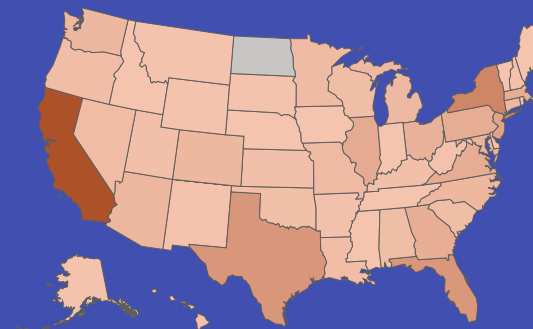
MOM

2.7%

Total Funded Amount by Month

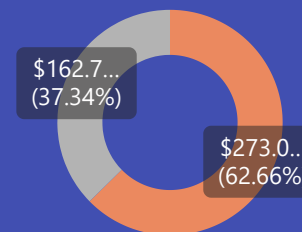


Total Funded Amount by address\_state

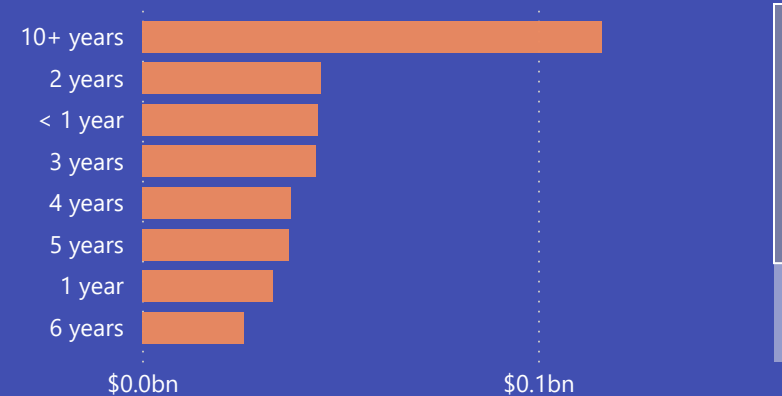


Total Funded Amount by term

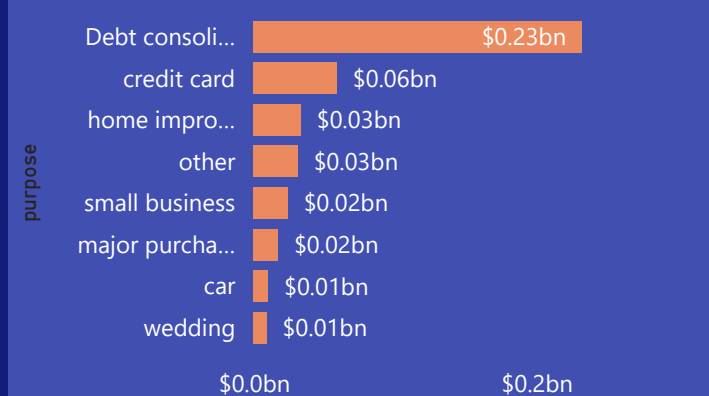
36 months 60 months



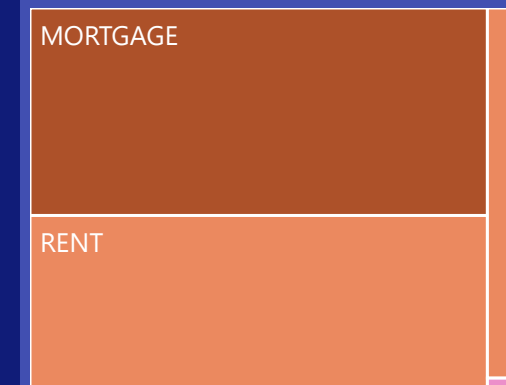
Total Funded Amount by emp\_length



Total Funded Amount by purpose



Total Funded Amount by home\_ownership





Unfiltered

Summary

Overview

Details

SELECT MEASURE

All

PURPOSE

All

GRADE

All

STATE

All

# Bank Loan Report/Summary

Total Loan Application

38.58K

MTD  
4314

MOM  
6.9%

Total Funded Amount

\$435.8M

MTD  
54.0M

MOM  
13.0%

Total Amount Received

473.1M

MTD  
58.1M

MOM  
15.8%

Total Interest Rate

12.0%

MTD  
12.4%

MOM  
3.5%

AVG DTI

13.3%

MTD  
13.7%

MOM  
2.7%

Sum of id	purpose	home_ownership	grade	sub_grade	issue_date	Total Funded Amount	Sum of int_rate	Sum of installment	Total Amount F
60990561	Debt consolidation	RENT	B	B5	11-12-2021	\$8,00,825	7.36	22,689.42	
63190957	Debt consolidation	RENT	B	B3	11-11-2021	\$7,31,800	7.26	22,220.72	
41321087	Debt consolidation	MORTGAGE	A	A4	11-11-2021	\$6,27,650	3.24	19,318.75	
37923397	Debt consolidation	MORTGAGE	B	B4	11-11-2021	\$7,21,500	4.72	18,553.60	
29863069	Debt consolidation	MORTGAGE	A	A4	11-09-2021	\$5,89,300	2.62	17,921.71	
34665881	Debt consolidation	MORTGAGE	B	B5	11-10-2021	\$6,31,950	4.57	17,046.79	
33062285	Debt consolidation	MORTGAGE	B	B5	11-09-2021	\$6,71,850	4.63	16,662.00	
46354870	Debt consolidation	RENT	B	B3	11-12-2021	\$5,78,450	5.15	16,449.69	
42723137	Debt consolidation	MORTGAGE	B	B3	11-11-2021	\$6,18,375	4.92	16,424.42	
41300286	Debt consolidation	RENT	B	B1	11-12-2021	\$5,03,925	3.86	16,239.06	
35309018	Debt consolidation	RENT	B	B3	11-07-2021	\$5,12,425	4.84	16,202.11	
33340963	Debt consolidation	MORTGAGE	B	B3	11-09-2021	\$6,31,850	4.28	15,808.46	
34141651	Debt consolidation	RENT	B	B3	11-04-2021	\$5,33,450	4.87	15,670.51	
41134142	Debt consolidation	RENT	B	B4	11-12-2021	\$5,19,950	4.84	15,653.51	
26271685680						\$43,57,57,075	4,647.96	1,26,09,065.74	473