

Credit Card Customer Report

Week_Start_Date

All

Revenue

57M

Total Interest

8M

Income

588M

CSS

3.19

Q4

Q3

Q2

Q1

M

31M

F

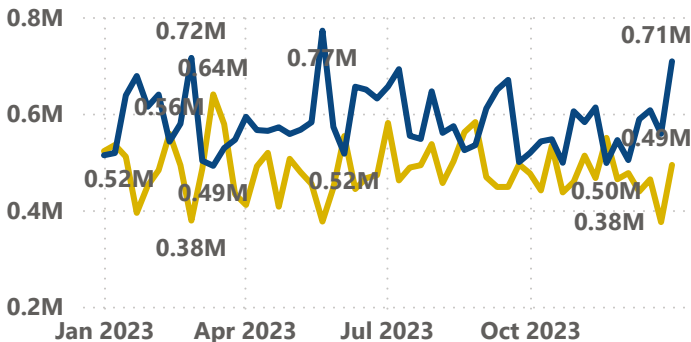
26M

Swipe

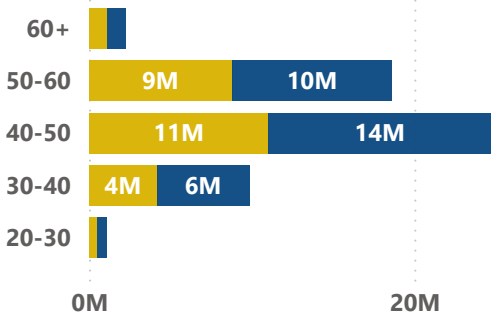
Online

Chip

Revenue by Week

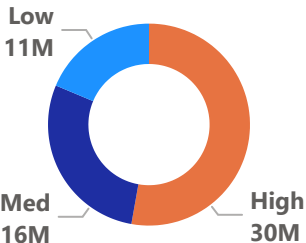


Revenue by Age Group

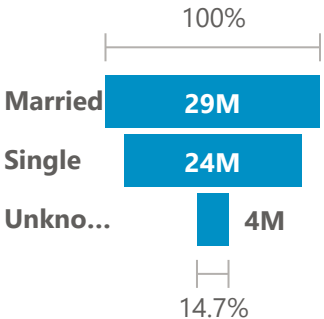


Customer_Job	Sum of Income	Sum of Revenue	Sum of Interest_Earned
White-collar	105618475	10283124	14,64,690.92
Selfemployed	77659931	8542826	11,41,510.40
Retirees	49619308	4617448	6,41,692.22
Govt	90834727	8335534	11,82,230.84
Businessman	190350431	17697472	25,84,604.01
Blue-collar	73516911	7040606	9,67,751.42
Total	587599783	56517011	79,82,479.81

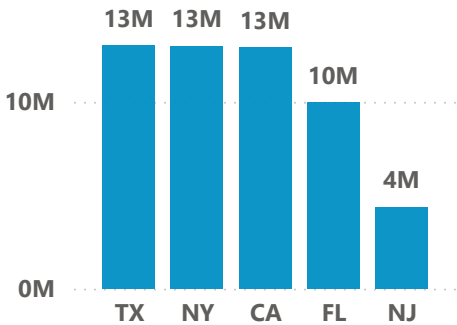
Revenue by Income Group



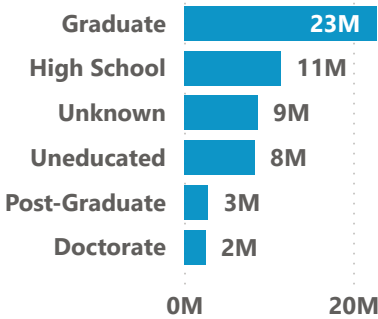
Revenue by Marital Status



Top 5 States



Revenue by Education



Revenue by Job

