

Credit Card Transaction Report

Silver Blue Gold Platinum

F M

Q4 Q3 Q2 Q1

Week_Start_Date
All

LOW MEDIUM HIGH

Revenue

55M

Amount

45M

Total Interest

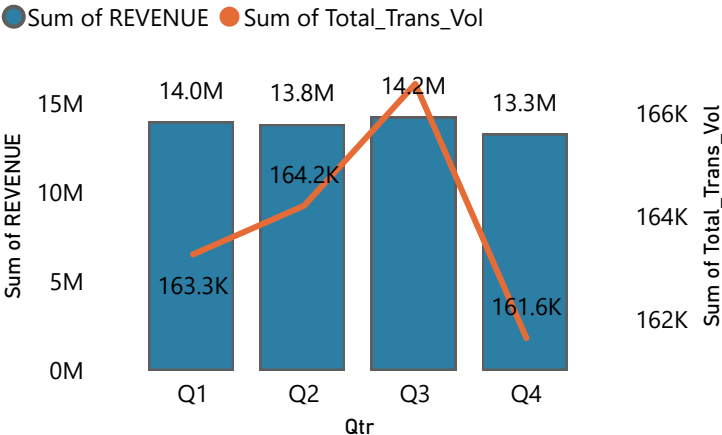
8M

Total Count

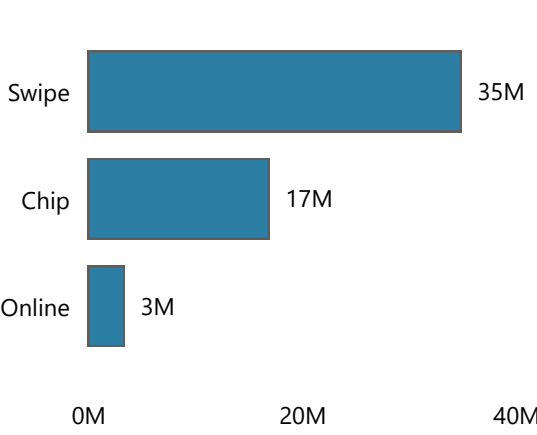
656K

Card_Category	Sum of REVENUE	Sum of Total_Trans_Amt	Sum of Interest_Earned
Blue	4,61,39,397.74	36957875	64,95,887.74
Gold	24,54,072.16	2024078	3,73,784.16
Platinum	11,35,608.05	953314	1,61,629.05
Silver	55,86,332.28	4586746	8,12,081.28
Total	5,53,15,410.23	44522013	78,43,382.23

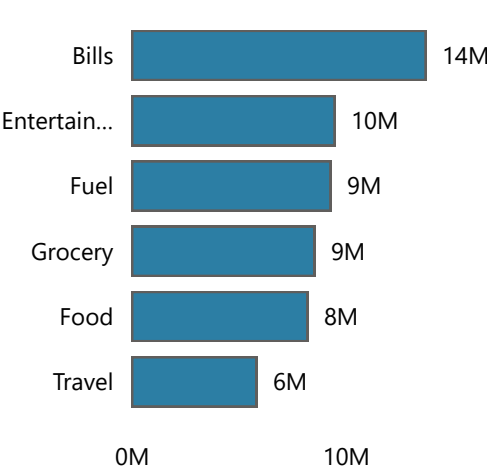
QTR Revenue and total trans count



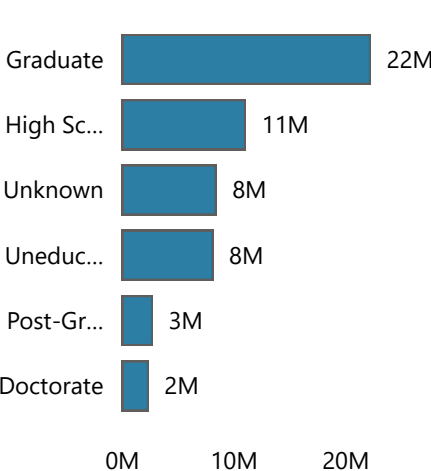
Revenue by Use Chip



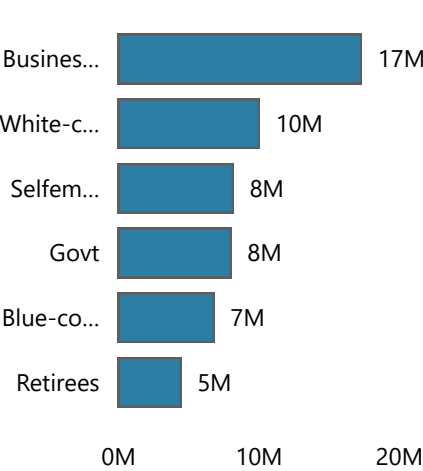
Revenue by Exp Type



Revenue by Education Level



Revenue by Customer Job



Revenue by Card Category

