

Credit Card Transaction Report

Revenue

\$57M

Total Interest

\$8.0M

Amount

\$45.5M

Count

\$667K

Card Category	Revenue Generated	Total Transactions Amount	Interest Earned
Blue	\$4,71,88,612	\$3,78,40,749.0	\$66,14,172.6
Silver	\$56,59,109	\$46,47,596.0	\$8,21,923.0
Gold	\$25,33,682	\$20,91,362.0	\$3,84,755.2
Platinum	\$11,35,608	\$9,53,314.0	\$1,61,629.1
Total	\$5,65,17,011	\$4,55,33,021.0	\$79,82,479.8

week_start_date

All

Q4

Q3

Q2

Q1

Gold

Silver

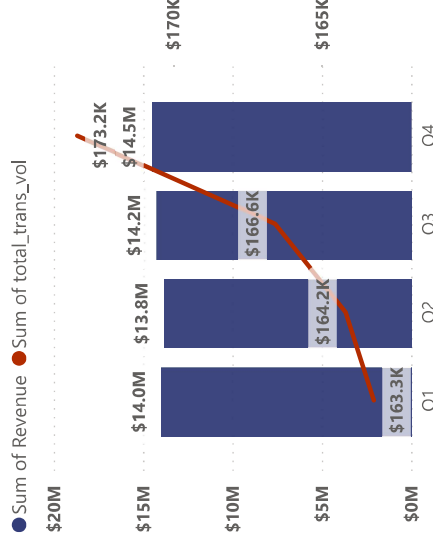
Blue

Platinum

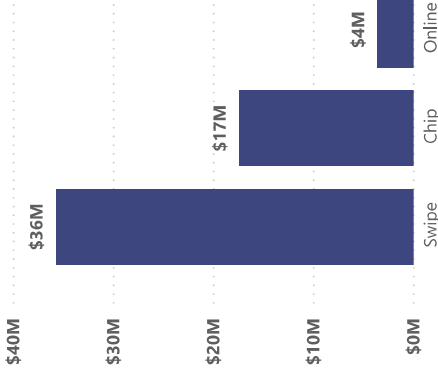
F

M

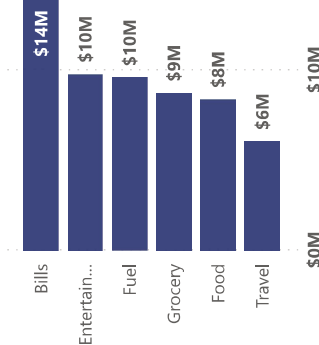
Qtr Revenue and Total_trans_vol



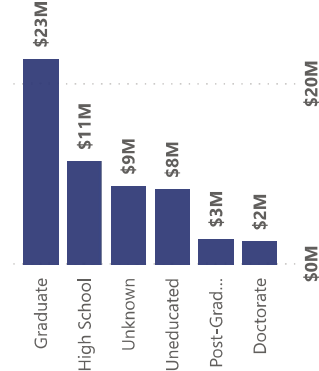
Revenue by Method Use



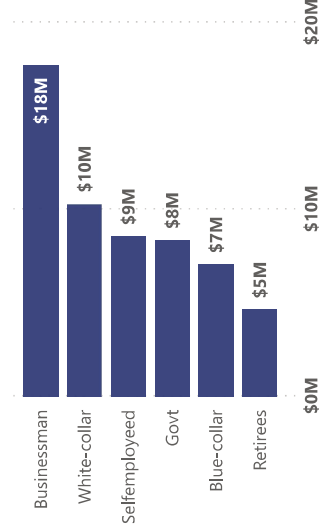
Revenue by Expenditure Type



Revenue by Education Level



Revenue by Job Type



Revenue by Card Type

