

Record Count

700.0

Cost

1.9M

Units Sold

1.1M

Revenue per cookie

2,926

Revenue

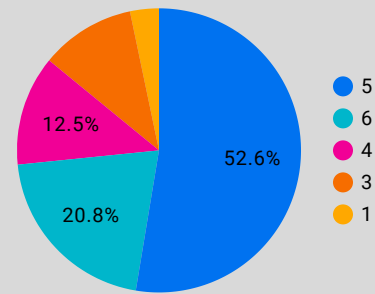
4.7M

Monthly Revenue

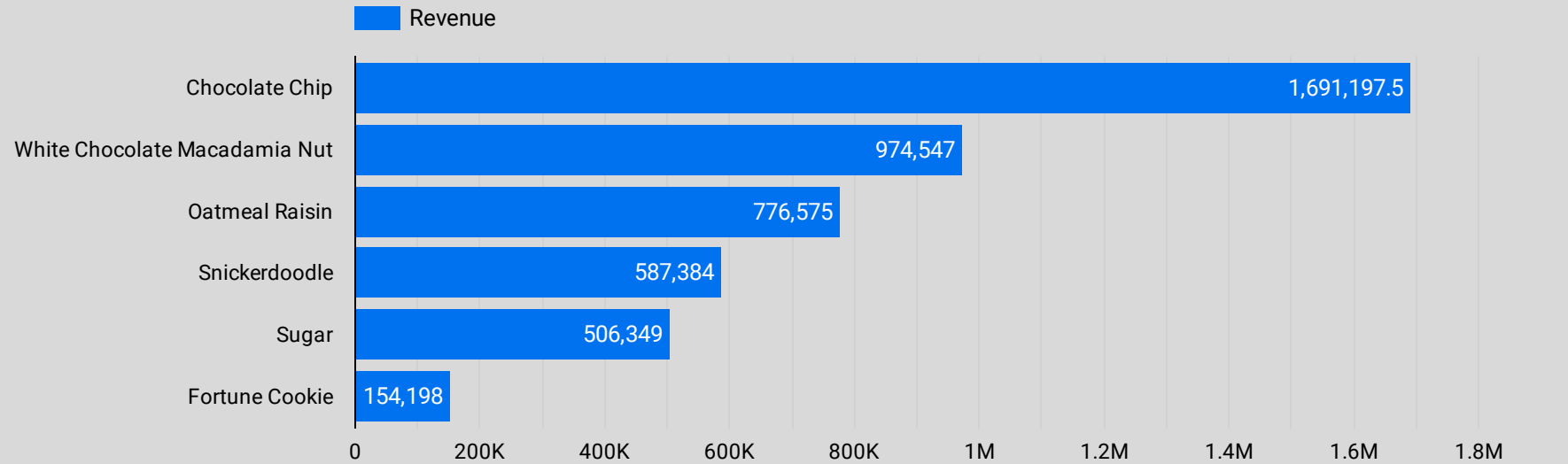
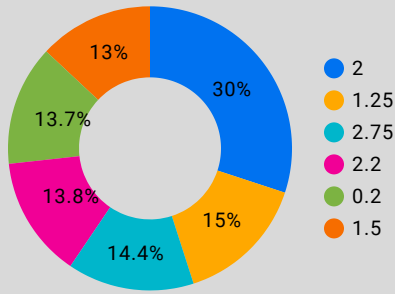
	Product	Revenue ▾
1.	Chocolate Chip	1,691,197.5
2.	White Chocola...	974,547
3.	Oatmeal Raisin	776,575
4.	Snickerdoodle	587,384
5.	Sugar	506,349
6.	Fortune Cookie	154,198

1 - 6 / 6

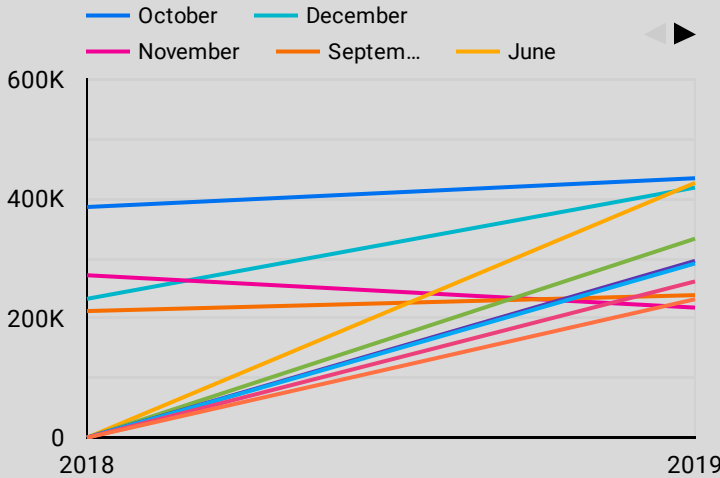
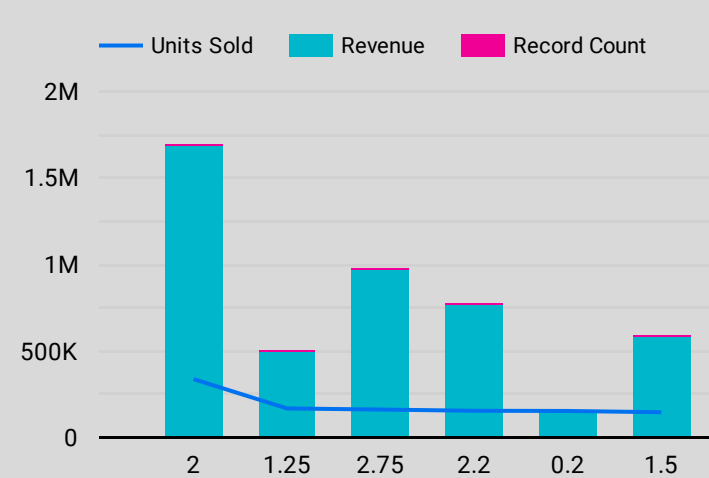
Revenue Per Cookie



Cost Per Cookie



Units Sold 247,428.5



Monthly Profit

	Month Name	Profit ▾
1.	October	\$484,486.65
2.	December	\$384,764.7
3.	November	\$289,837.1
4.	September	\$265,778.1
5.	June	\$250,815.45
6.	April	\$196,750.85
7.	July	\$173,919.78