

Credit Card Transaction Report

55M

Total Revenue

45M

Total Trans Am...

7.8M

Total Interest ...

656K

Total Trans Vol

Card_Category	Total Revenue	Total_Trans_Amt	Total Interest_Earned
---------------	---------------	-----------------	-----------------------

Blue	4,61,39,397.74	36957875	64,95,887.74
------	----------------	----------	--------------

Silver	55,86,332.28	4586746	8,12,081.28
--------	--------------	---------	-------------

Gold	24,54,072.16	2024078	3,73,784.16
------	--------------	---------	-------------

Platinum	11,35,608.05	953314	1,61,629.05
----------	--------------	--------	-------------

Total	5,53,15,410.23	44522013	78,43,382.23
-------	----------------	----------	--------------

Client Num

Q2

Q3

Q1

Q4

Gender

F

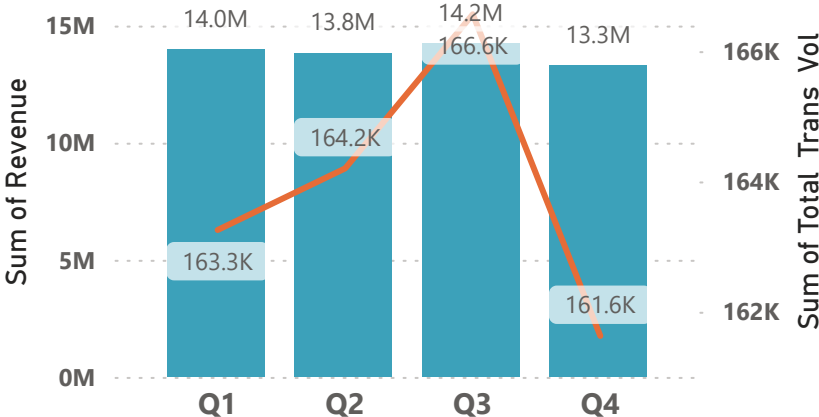
M

Week_Start_Date

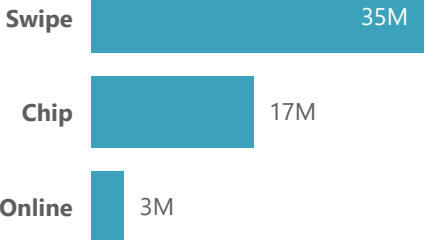
All

QTR Revenue and Total Trans count

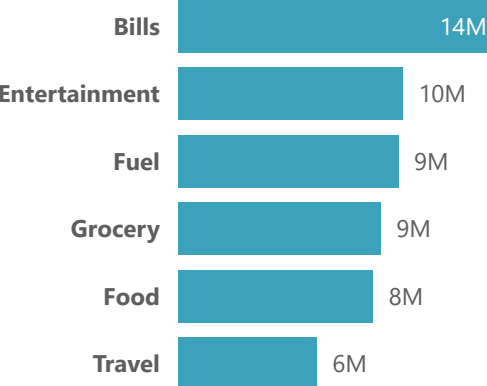
Sum of Revenue Sum of Total_Trans_Vol



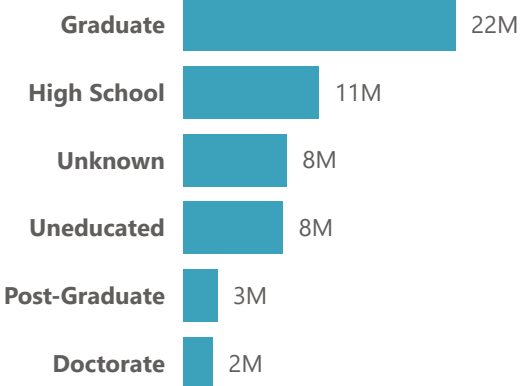
Revenue by Use Chip



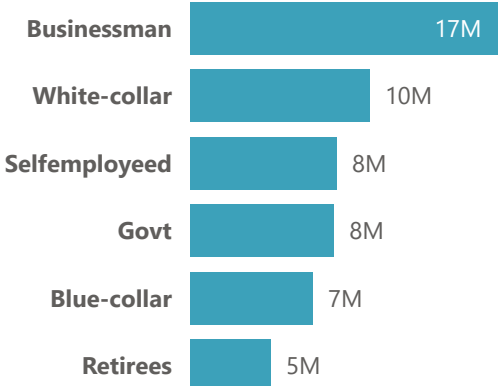
Revenue by Expenditure Type



Revenue by Customer Education



Revenue by Customer Job



Card Category

