

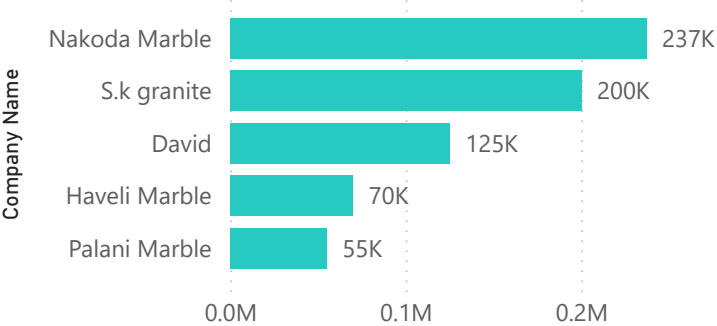
Jos Stone Works

11500 887.90K 40 322700 565200 5680 5820

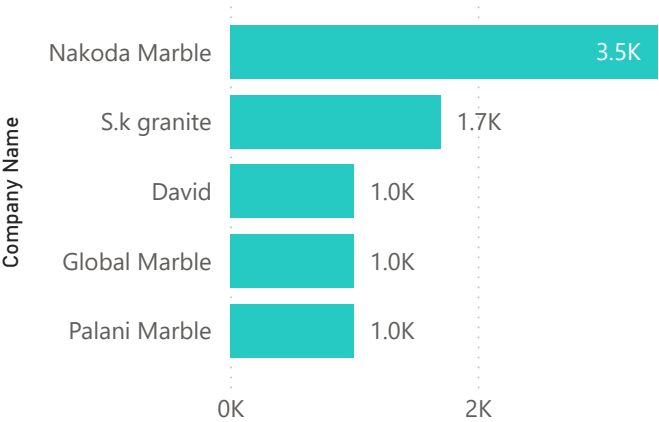
Total Square Feet Total Amount Total Customer Total Amount In Nov Total Amount in Dec Total S.F.T in Nov Total S.F.T in Nov

Company Name	Colour	Sum of Amount	Sum of S.F.T
S.k granite	Black	150000	1400
David	S.gold	125000	1000
Nakoda Marble	Black	107000	1700
Nakoda Marble	Brown	75000	800
Haveli Marble	L.Red	70000	250
S.k granite	S.brown	50000	300
Global Marble	Marble	30000	1000
Nakoda Marble	S.brown	30000	150
Palani Marble	L.Red	30000	500
Nakoda Marble	Tan Brown	25000	800
Palani Marble	B.pearl	25000	500
Sree Enterprise	Black	20000	500
KB Stone	Black	15000	500
Suraj Traders	Black. Pearl	12000	200
Jay Marble	B.galaxy	10000	100
Krishna Marble	S.grey	10000	100
Marble Kingdom	K.white	10000	200
Natural Granite	Paradiso	10000	100
Rio granite	Marble	10000	100
S.L Jegan	Black. Pearl	10000	200
Jay Marble	Marble	9000	200
Goyal Marble S-world	Paradiso	7500	150
Krishna Marble Ph	Yellow Marble	6000	150
Balaram	SK Blue	5000	10
Goyal Marble S-world	Black	5000	100
Krishna Marble	Marble	5000	100
Rio granite	K.white	5000	100
S. L Anand	Black. Pearl	4000	50
M.S Mani Stone	Black	3200	10
Prince Marble	Steelgrey	3200	30
Jain Granite	Marble	3000	100
Metro Granite	Black	3000	20
Jay Marble	S.gold	2500	20
Krishna Marble Ph	Yellow Marble	1500	50
Ayyappan Stones	Marble	1000	10
Total		887900	11500

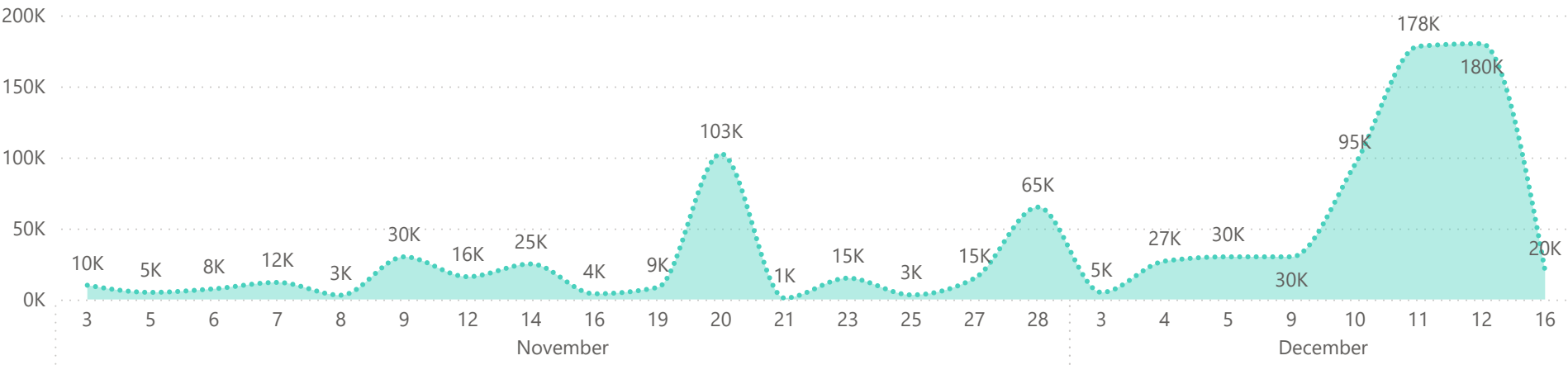
Top 5 companies vs Amount



Top 5 Companies vs Squarefeet



Sum of Amount, Sum of S.F.T and First Colour by Month and Day



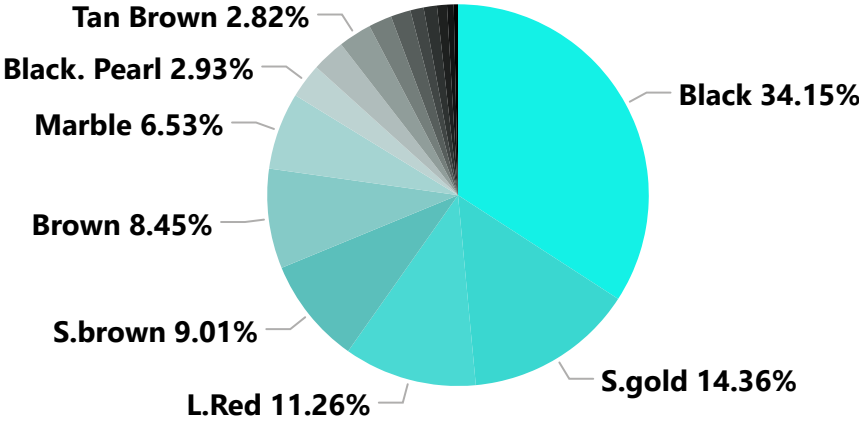
Colour

All

Month

November

December



Total Amount by Company Name and Colour

