

# Cucumber Report

25-Nov-2021 13:32:56

**Start : Nov 25, 1:32:26.657 PM**

**End : Nov 25, 1:32:53.808 PM**

**Duration : 27.151 s**

*Features*

*Scenarios*

*Steps*

**PASSED - 1**

**FAILED - 0**

**SKIPPED - 0**

**PASSED - 1**

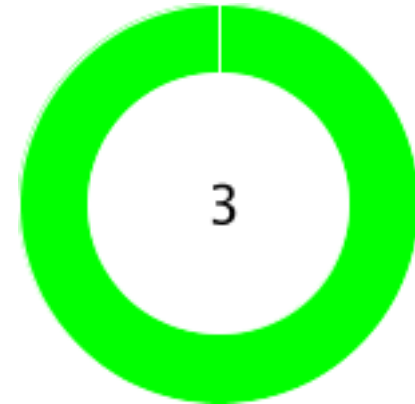
**FAILED - 0**

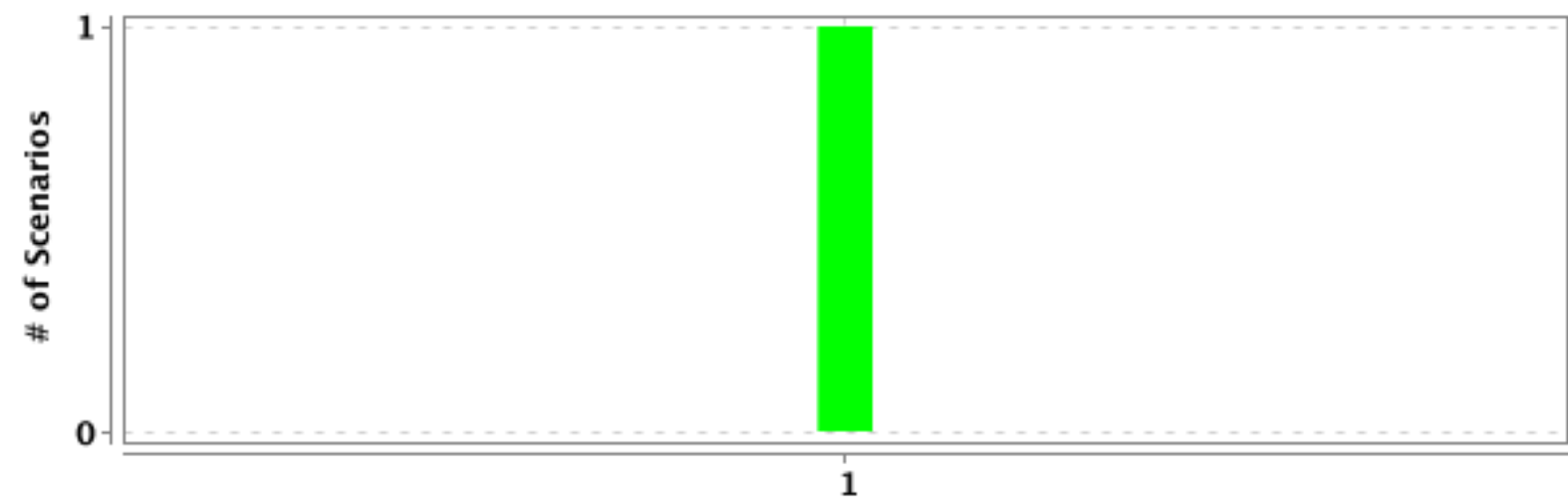
**SKIPPED - 0**

**PASSED - 3**

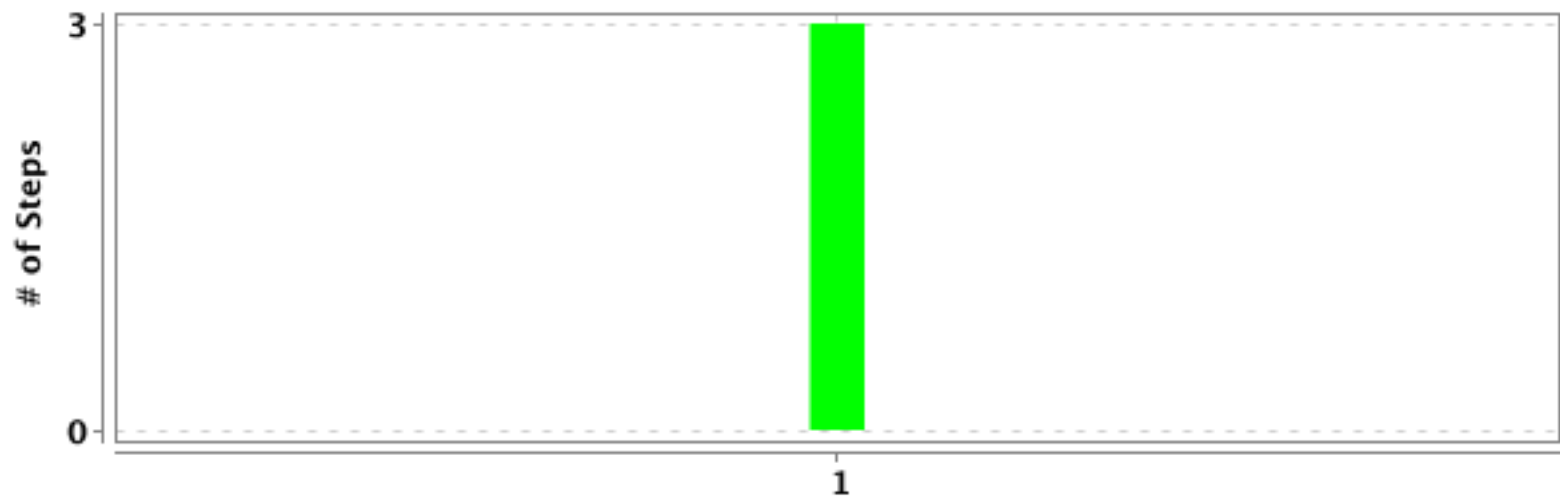
**FAILED - 0**

**SKIPPED - 0**



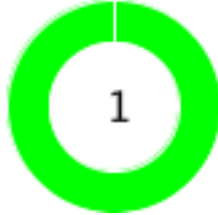



#	Feature Name	T	P	F	S	Duration
1	<u>Get the Request call Back</u>	1	1	0	0	27.151 s

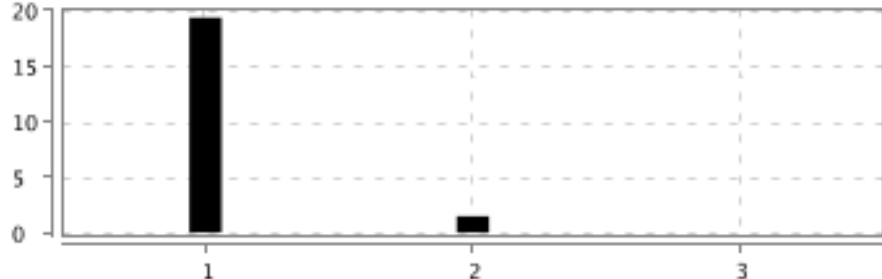



#	Feature Name	Scenario Name	T	P	F	S	Duration
1	<u>Get the Request call Back</u>	<u>Enter the mandatory details in the form</u>	3	3	0	0	27.146 s

**(F)- Get the Request call Back**

<b>PASSED</b>	<b>DURATION - 27.151 s</b>	Scenarios		Steps	
/ 1:32:26.657 PM // 1:32:53.808 PM /		Total - 1		Total - 3	
		Pass - 1		Pass - 3	
		Fail - 0		Fail - 0	
		Skip - 0		Skip - 0	

**(S)- Enter the mandatory details in the form**

<div>PASSED</div> <div>DURATION - 27.146 s</div>		<div></div>	<div>Steps</div> <div>Total - 3</div> <div>Pass - 3</div> <div>Fail - 0</div> <div>Skip - 0</div>	<div></div>
<div>/ 1:32:26.662 PM // 1:32:53.808 PM /</div>				
<div>Get the Request call Back</div>				
<div>@Enter_Form_Details</div>				

#	Step / Hook Details	Status	Duration
1	Given User is in Contact-us page	PASSED	19.318 s
2	When User enters the below details in the Request Call back form "Sunil","shankaramurthy","msunil1@gmail.com", "0740000000","4 PM","Conveyancing"	PASSED	1.459 s
3	Then user should be able to see the entered details in the form	PASSED	0.004 s