



# Bank Loan Report | Summary

Summary

Overview

Details

State

All

Grade

All

Purpose

All

Total Loan Applications

38.58K

Total Funded Amount

\$435.76M

Total Amount Received

\$473.07M

Average Interest rate

12.05%

Average DTI

13.33%

MTD

4.3K

PMTD

4.0K

MoM

7%

MTD

\$54.0M

PMTD

47.8M

MOM

13.0%

MTD

\$58.1M

PMTD

\$50.1M

MOM

15.8%

MTD

12.4%

PMTD

11.9%

MOM

3.5%

MTD

13.3%

PMTD

13.3%

MOM

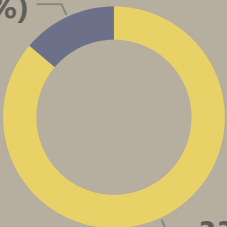
2.7%

Total Loan Issue

Total Amount Received

● Good Loan ● Bad Loan

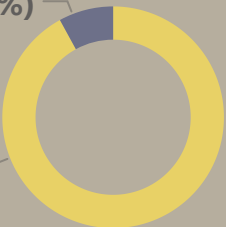
5.3K (13.8%)



33.2K (86.2%)

● Good Loan ● Bad Loan

\$4.0M (7.97%)



\$46.1M (92.03%)

loan_status	Total Loan Applications	Total Loan Funded Amount	Total Amount Received	Month To Date Funded Amount	Month To Date Toatal Amount Recived	Avreage Intrest Rate	Average DTI
Current	1098	\$1,88,66,500	\$2,41,99,914	\$39,46,625	\$49,34,318	15.10%	14.72%
Charged Off	5333	\$6,55,32,225	\$3,72,84,763	\$87,32,775	\$53,24,211	13.88%	14.00%
Fully Paid	32145	\$35,13,58,350	\$41,15,86,256	\$4,13,02,025	\$4,78,15,851	11.64%	13.17%
Total	38576	\$43,57,57,075	\$47,30,70,933	\$5,39,81,425	\$5,80,74,380	12.05%	13.33%



# Bank Loan Report | Overview

Summary

Overview

Details

Select Measure

Total Amount Re... ▾

State

All ▾

Grade

All ▾

Purpose

All ▾

Total Loan Applications

38.58K

MTD

4.3K

PMTD

4.0K

MoM

7%

Total Funded Amount

\$435.76M

MTD

\$54.0M

PMTD

47.8M

MOM

13.0%

Total Amount Received

\$473.07M

MTD

\$58.1M

PMTD

\$50.1M

MOM

15.8%

Average Interest rate

12.05%

MTD

12.4%

PMTD

11.9%

MOM

3.5%

Average DTI

13.33%

MTD

13.3%

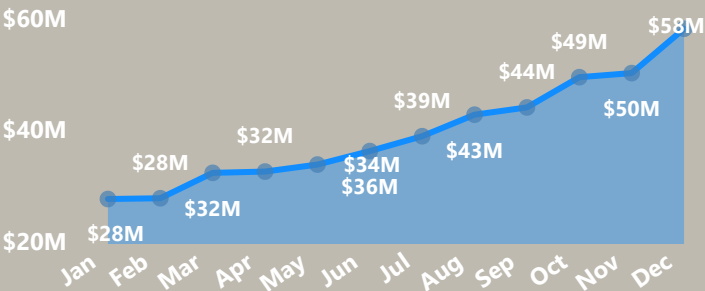
PMTD

13.3%

MOM

2.7%

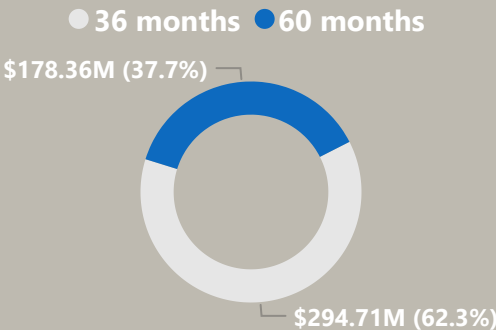
Total Amount Received by Month




Total Amount Received by State



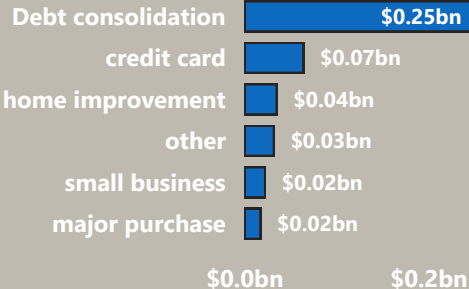
Total Amount Received by Term



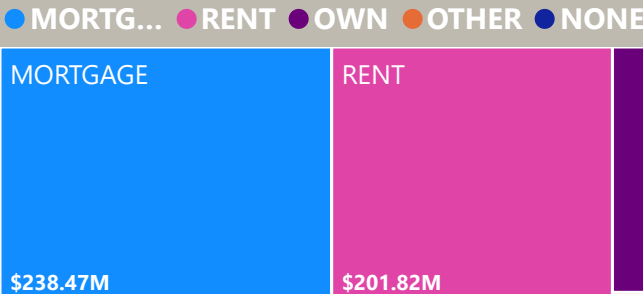
Total Loan Funded Amount by Employee Length



Total Loan Funded Amount by Purpose



Total Amount Received by Home Ownership





# Bank Loan Report | Overview

Summary

Overview

Details

Select Measure

Total Amount Re... ▾

State

All ▾

Grade

All ▾

Purpose

All ▾

Total Loan Applications			Total Funded Amount			Total Amount Received			Average Interest rate			Average DTI		
38.58K			\$435.76M			\$473.07M			12.05%			13.33%		
MTD	PMTD	MoM	MTD	PMTD	MOM	MTD	PMTD	MOM	MTD	PMTD	MOM	MTD	PMTD	MOM
4.3K	4.0K	7%	\$54.0M	47.8M	13.0%	\$58.1M	\$50.1M	15.8%	12.4%	11.9%	3.5%	13.3%	13.3%	2.7%

id	Purpose	Home Ownership	Grade	Sub Grade	Issue Date	Funded Amount	Int-Rate	Installment	Amount Received
779386	other	MORTGAGE	G	G5	11 June 2021	\$25,000	0.25	556.03	\$32,724
774690	renewable_energy	RENT	G	G4	11 June 2021	\$12,000	0.24	348.01	\$4,778
976164	Debt consolidation	RENT	G	G5	11 October 2021	\$21,250	0.24	612.68	\$10,259
1045885	credit card	MORTGAGE	G	G5	11 December 2021	\$25,000	0.24	720.80	\$31,602
1047612	credit card	MORTGAGE	G	G5	11 December 2021	\$24,250	0.24	699.18	\$35,627
882097	home improvement	MORTGAGE	G	G4	11 September 2021	\$18,000	0.24	516.89	\$28,347
968447	Debt consolidation	MORTGAGE	G	G4	11 October 2021	\$29,700	0.24	852.86	\$37,473
977981	other	MORTGAGE	G	G4	11 October 2021	\$17,625	0.24	506.12	\$20,896
987992	Debt consolidation	MORTGAGE	G	G4	11 October 2021	\$20,000	0.24	574.32	\$23,086
998792	Debt consolidation	MORTGAGE	G	G4	11 November 2021	\$20,000	0.24	574.32	\$31,530
1003497	Debt consolidation	RENT	G	G4	11 November 2021	\$25,000	0.24	717.90	\$41,470
1034059	Debt consolidation	RENT	G	G4	11 December 2021	\$35,000	0.24	1,005.06	\$26,028
1040822	Debt consolidation	RENT	G	G4	11 December 2021	\$21,575	0.24	619.55	\$26,083
1055225	Debt consolidation	RENT	G	G4	11 December 2021	\$29,100	0.24	835.63	\$40,059
1060644	Debt consolidation	MORTGAGE	G	G4	11 December 2021	\$24.250	0.24	519.76	\$22.207