

Credit Card Customer Report

55M

Sum of Revenue

576M

Income

8M

Total Interest Earned

46

Average Age

Week_Start_Date

All

Silver

Blue

Gold

Platinum

M

30M

F

25M

Swipe

Online

Chip

Q4

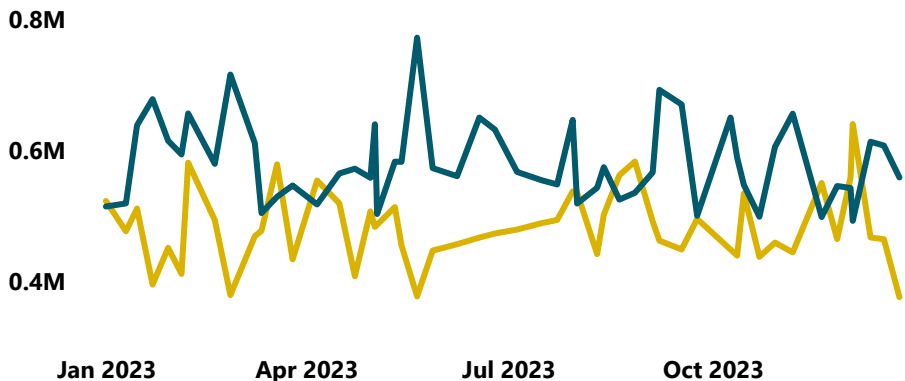
Q3

Q2

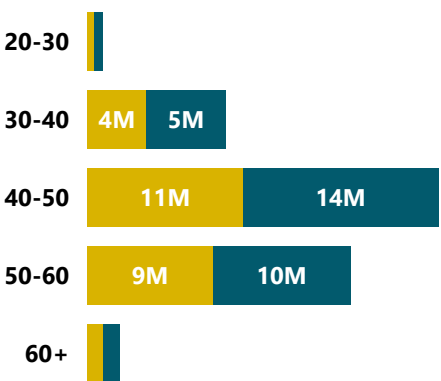
Q1

Revenue by Week

Gender ● F ● M



Revenue by Age Group



Customer_Job	Sum of Revenue	Sum of Total_Trans_Amt	Sum of Interest_Earned
--------------	----------------	------------------------	------------------------

Businessman	17387832	14285412	2,539,390.31
-------------	----------	----------	--------------

White-collar	10114656	8221742	1,441,073.93
--------------	----------	---------	--------------

Selfemployeed	8261758	6395026	1,119,741.81
---------------	---------	---------	--------------

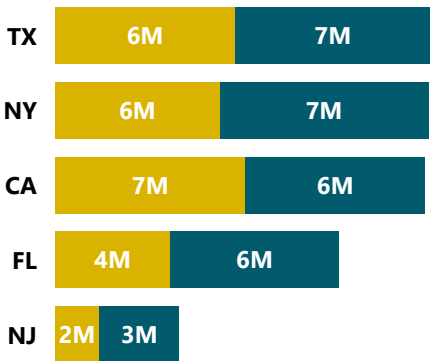
Govt	8111701	6507875	1,160,016.37
------	---------	---------	--------------

Blue-collar	6904279	5488838	952,800.57
-------------	---------	---------	------------

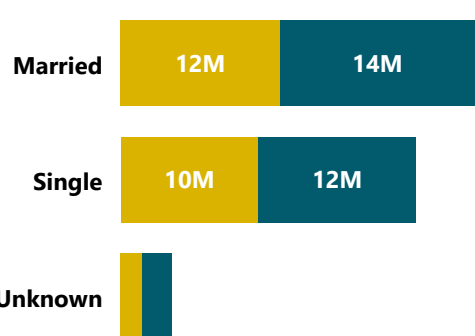
Retirees	4535184	3623120	630,359.24
----------	---------	---------	------------

Total	55315410	44522013	7,843,382.23
-------	----------	----------	--------------

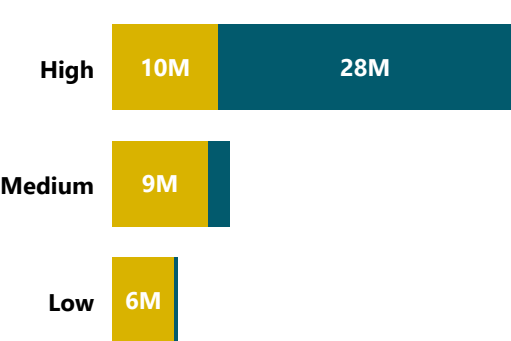
Top 5 States



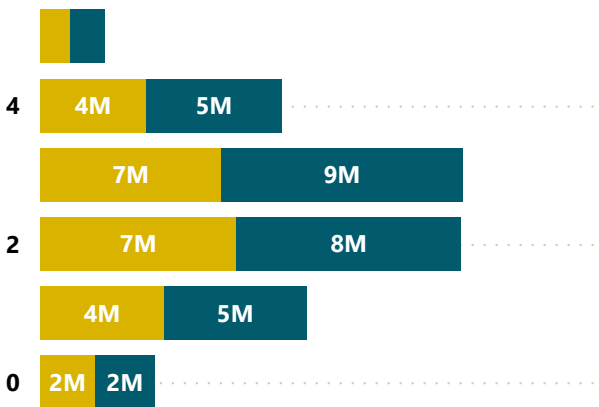
Revenue by Marital status



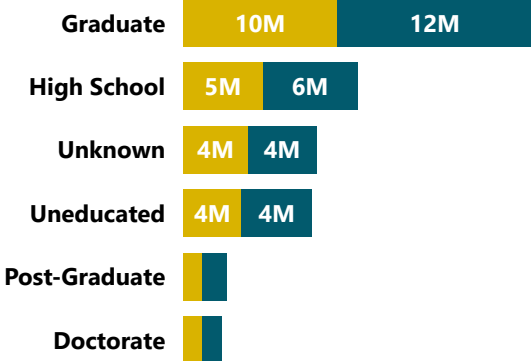
Revenue by Income Group




Revenue by Dependent



Revenue by Education



Credit Card Transaction Report



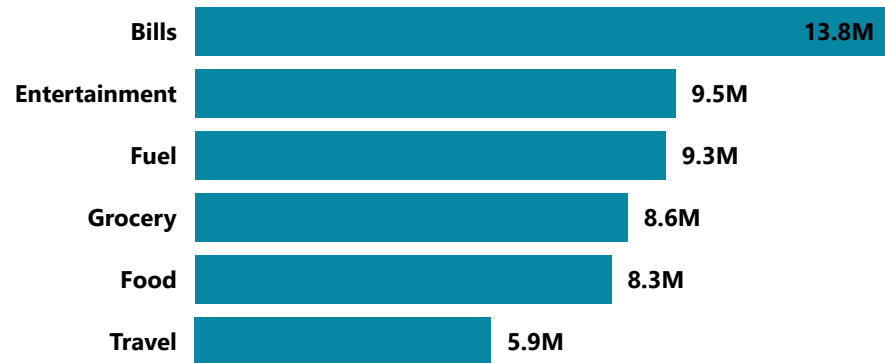
55M
Sum of Revenue

45M
Total Trans. Amount

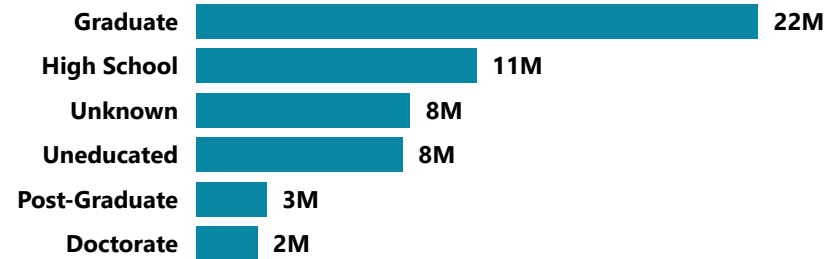
7.84M
Total Interest Earned

656K
Total Trans. Count

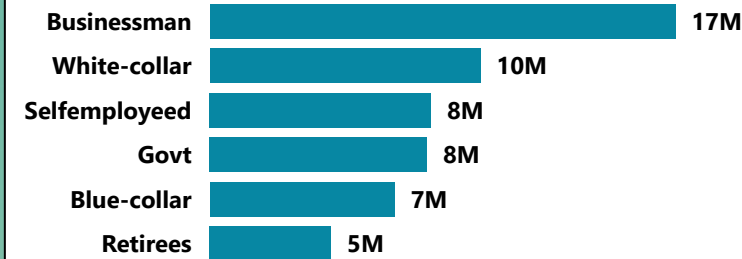
Revenue by Expenditure Type



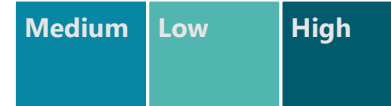
Revenue by Education level



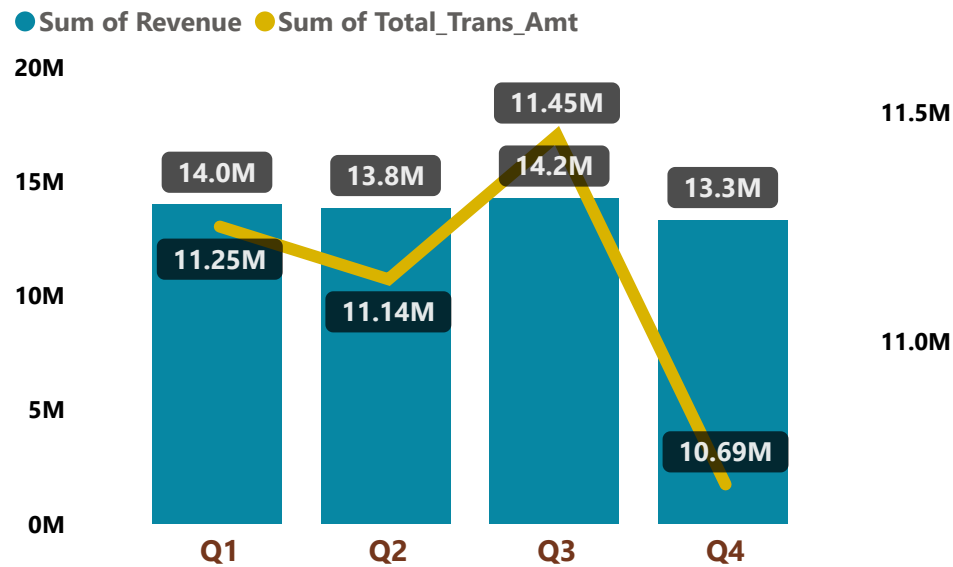
Revenue by Customer Job



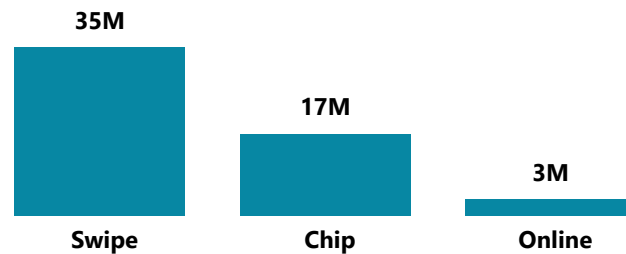
Week_Start_Date
All



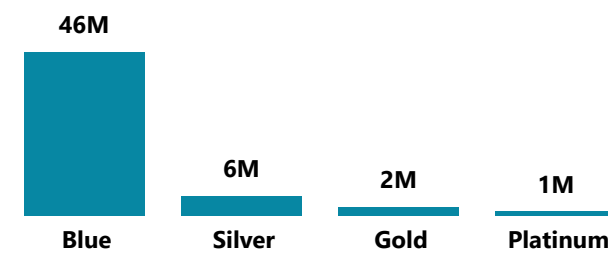
QTR Revenue and Total Transaction



Revenue by Exp Type



Revenue by Exp Type



Card_Category	Sum of Revenue	Sum of Total_Trans_Amt	Sum of Interest_Earned
Silver	5586332	4586746	812,081.28
Platinum	1135608	953314	161,629.05
Gold	2454072	2024078	373,784.16
Blue	46139398	36957875	6,495,887.74
Total	55315410	44522013	7,843,382.23

