



OL



Overview



Vehicle



Revenue



Canceled



Rating

Date

01-07-2024

31-07-2024

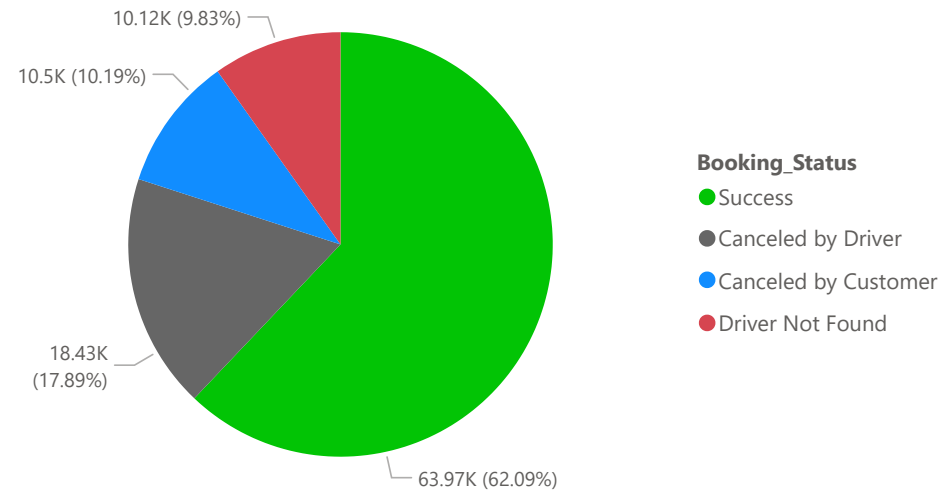
Total Bookings

103024

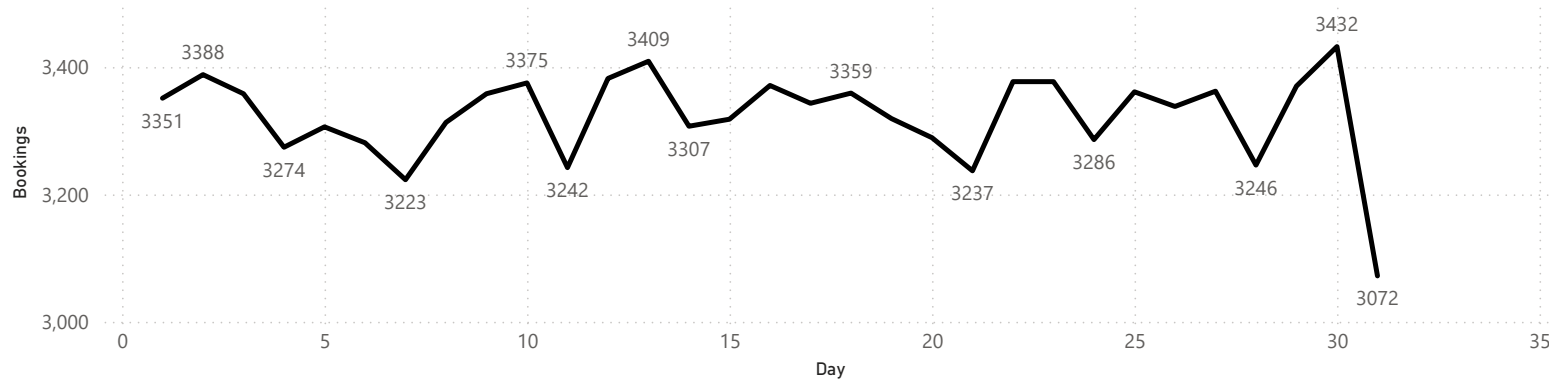
Total Booking Value

56534614

Booking Status Breakdown



Ride value over Time





Overall



Vehicle Type



Revenue










Cancellation



Ratings

Date



Vehicle Type	Total Booking Value	Success Booking Value	Avg. Distance Travelled	Total Distance Travelled
 Prime Sedan	8.30M	5.22M	25.01	234.5K
 Prime SUV	7.93M	4.88M	24.88	223.8K
 Prime Plus	8.05M	5.02M	25.03	227.2K
 Mini	7.99M	4.89M	24.98	225.7K
 Auto	8.09M	5.05M	10.04	92.0K
 Bike	7.99M	4.97M	24.93	227.7K
 E-Bike	8.18M	5.05M	25.15	230.8K



Overall



Vehicle Type



Revenue

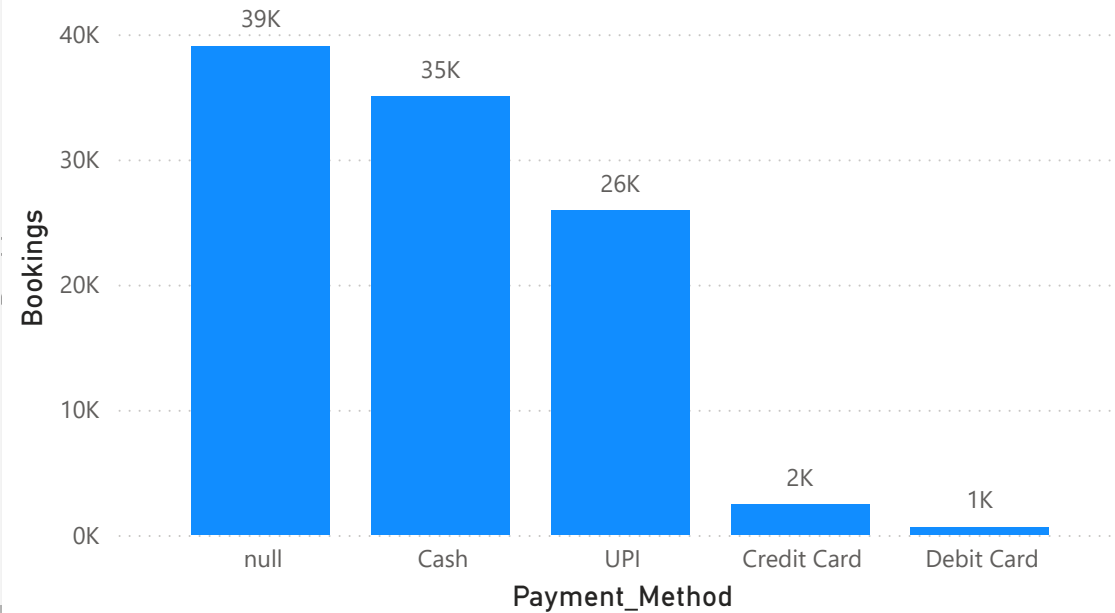


Cancellation



Ratings

Ride value over Time



Date

01-07-2024



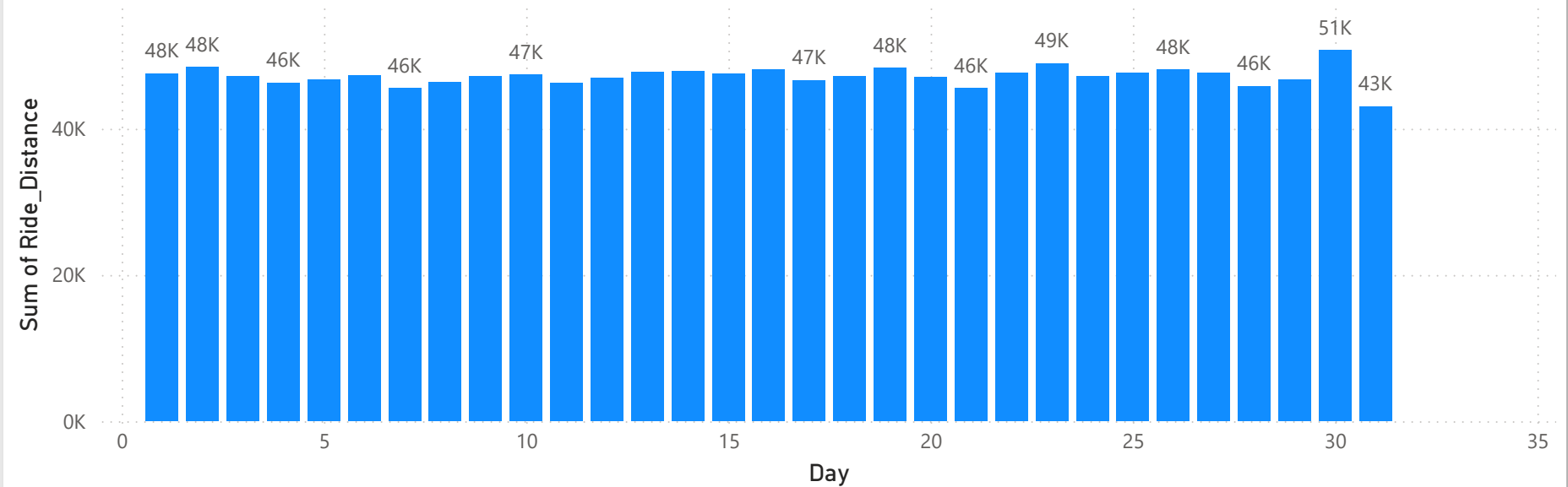
31-07-2024



Top 5 customers

Customer_ID	Sum of Booking_Value
CID308763	6281
CID353074	6110
CID734557	6177
CID785112	8025
CID836942	6019
Total	32612

Ride value over Time





Overall



Vehicle Type



Revenue



Cancellation



Ratings

Date

01-07-2024



31-07-2024



Total Bookings

103024

Succeded Bookings

63967

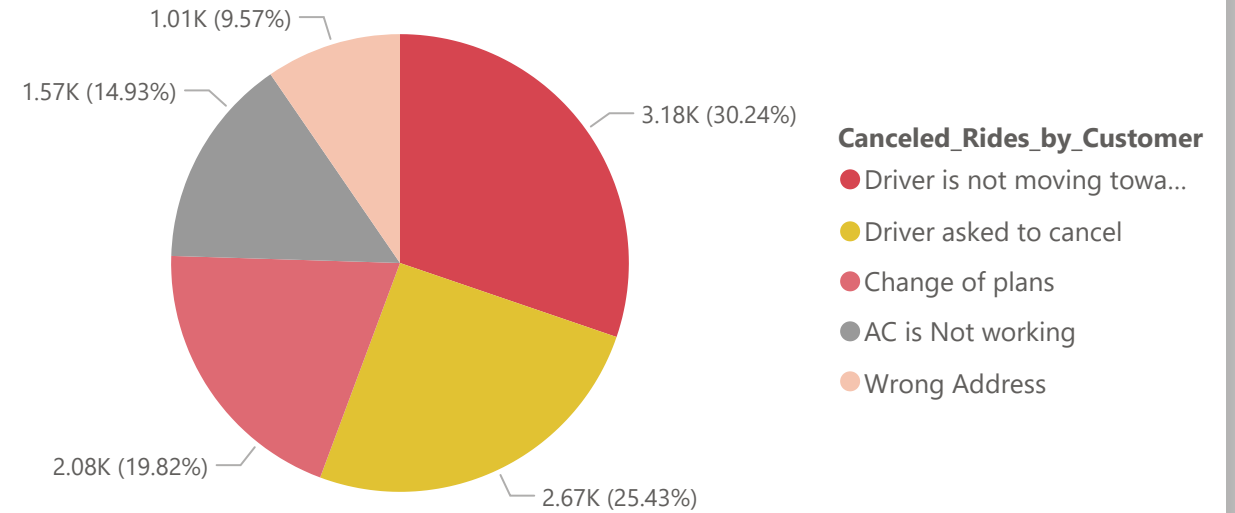
Cancelled Bookings

28933

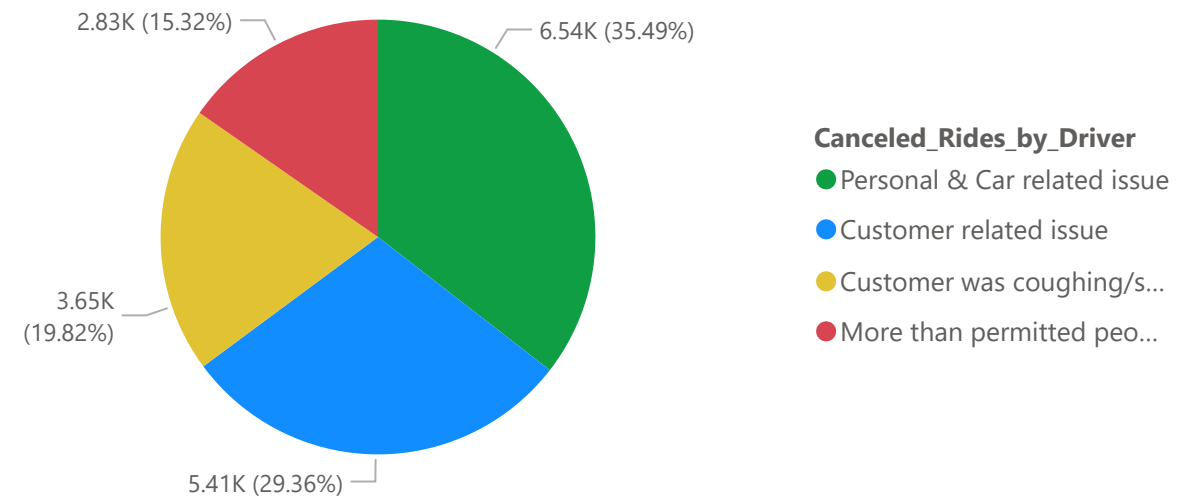
Percentage of Cancelled Rides in %

28.08

Cancelled Rides By Customers



Booking Status Breakedown





Overall



Vehicle Type



Revenue




Cancellation










Ratings

Average Of Ratings By Customers

 Prime Sedan	 Prime SUV	 Prime Plus	 Mini	 Auto	 Bike	 E-Bike
3.99	4.01	4.00	3.99	4.00	3.98	4.01

Average Of Ratings By Drivers

 Prime Sedan	 Prime SUV	 Prime Plus	 Mini	 Auto	 Bike	 E-Bike
4.00	4.00	4.01	4.00	4.00	3.99	3.99