



EDGE Group of Hotels

Filter By City

All

Filter by room class

All

Month_name

All

Week_number

All

Key Performance Indicators

Revenue

2bn

ADR

12.70K

RevPar

7.35K

Occupancy%

57.87%

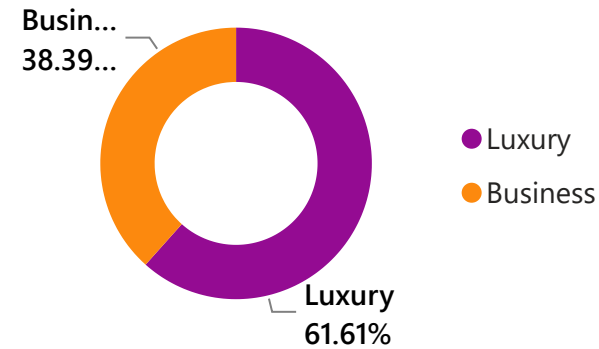
AverageRating

3.62

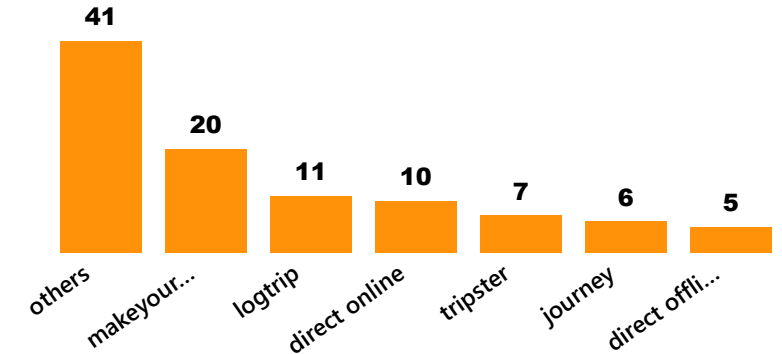
Total_Bookings

135K

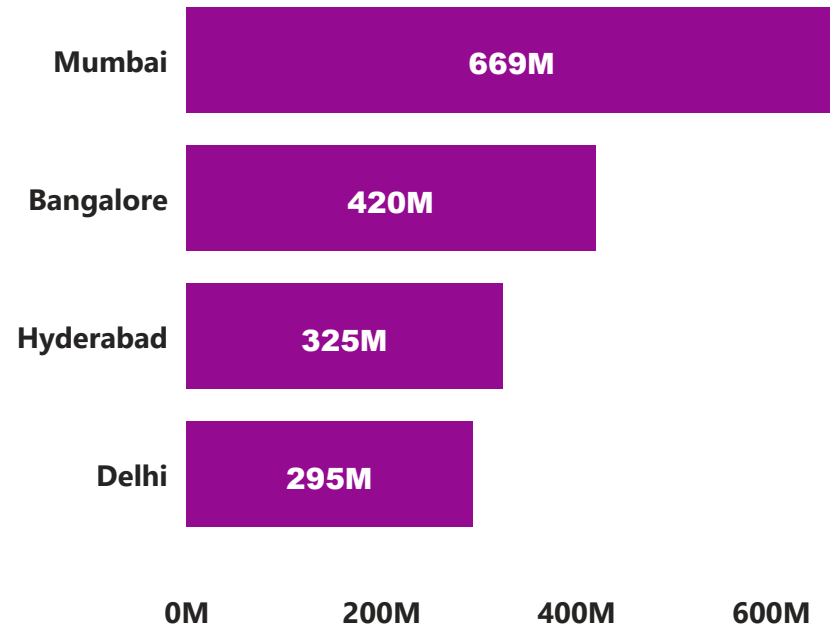
Total_revenue% by category



Booking % by Platform by booking_platform



Total_revenue% by cities



Property key_matrix

prope rty_id	property_ name	city	Total_re venue	RevPA R	Occup ancy %	ADR	DSRN	DUR N	DBR N	Realiza tion %	Cancell ation %	Averag e Rating
16558	Edge-Gra...	Delhi	36M	7,538	65.91%	11,4...	52	24	34	70.03%	25.06%	4.25
16559	Edge-Exo...	Mumb...	118M	10,640	65.92%	16,1...	121	56	80	70.37%	24.61%	4.32
16560	Edge-City	Delhi	55M	6,285	53.70%	11,7...	95	36	51	71.13%	24.12%	3.01
16561	Edge-Blu	Delhi	58M	8,626	65.78%	13,1...	73	34	48	69.87%	25.51%	4.28
16562	Edge-Bay	Delhi	56M	6,260	53.46%	11,7...	98	36	52	69.29%	25.27%	3.07
16563	Edge-Pal...	Delhi	89M	8,281	66.40%	12,4...	117	54	78	69.99%	25.26%	4.27
17558	Edge-Gra...	Mumb...	75M	7,964	53.67%	14,8...	102	38	55	69.92%	25.66%	3.05
17559	Edge-Exo...	Mumb...	94M	10,116	66.10%	15,3...	101	47	67	70.81%	24.01%	4.32
17560	Edge-City	Mumb...	88M	7,776	53.14%	14,6...	123	45	65	69.55%	25.06%	3.04
17561	Edge-Blu	Mumb...	74M	9,452	66.28%	14,2...	85	39	56	69.98%	24.52%	4.30
17562	Edge-Bay	Mumb...	52M	6,799	44.84%	15,1...	83	26	37	69.63%	25.44%	2.36
17563	Edge-Pal...	Mumb...	102M	10,609	66.23%	16,0...	104	49	69	70.66%	24.38%	4.29
17564	Edge-Sea...	Mumb...	66M	7,410	44.62%	16,6...	97	31	43	70.59%	24.79%	2.29
18558	Edge-Gra...	Hyder...	46M	5,524	53.45%	10,3...	91	34	49	69.81%	24.98%	3.07