



Property Name

All

City

All

Booking Status

All

Booking Platf...

All

Month

All

Week No

All

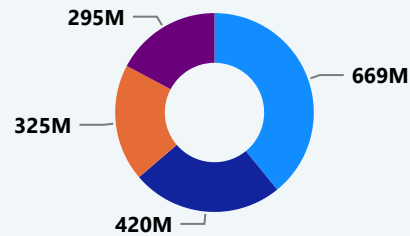
1.71bn
Revenue

3.62
Average Rating

57.87%
Occupancy %

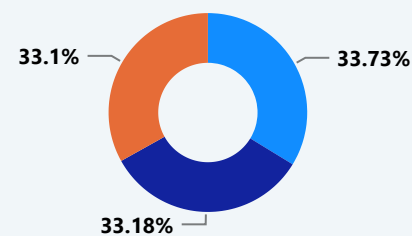
Revenue by city

Mumbai Bangalore Hyderabad Delhi



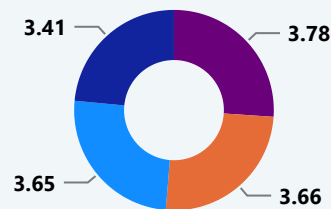
Ocuopancy % by month name

May Jun Jul



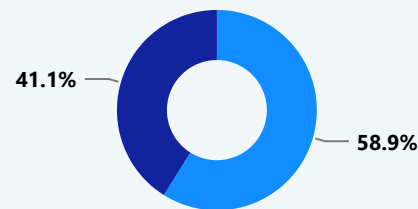
Average Rating by city

Delhi Hyderabad Mumbai Bangalore



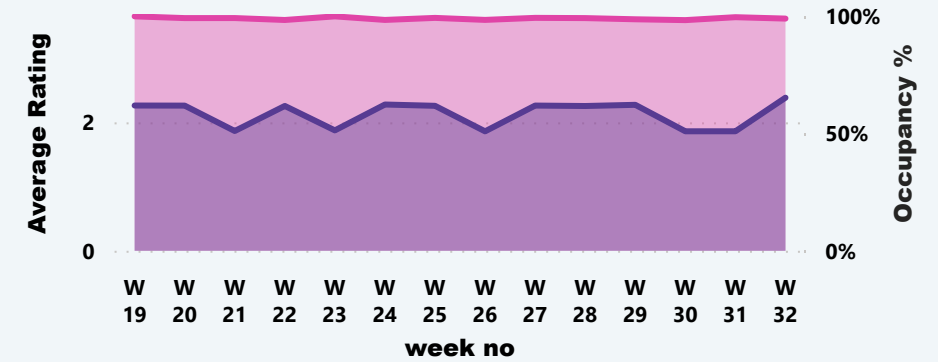
Ocuopancy % by day_type

weekend weekday



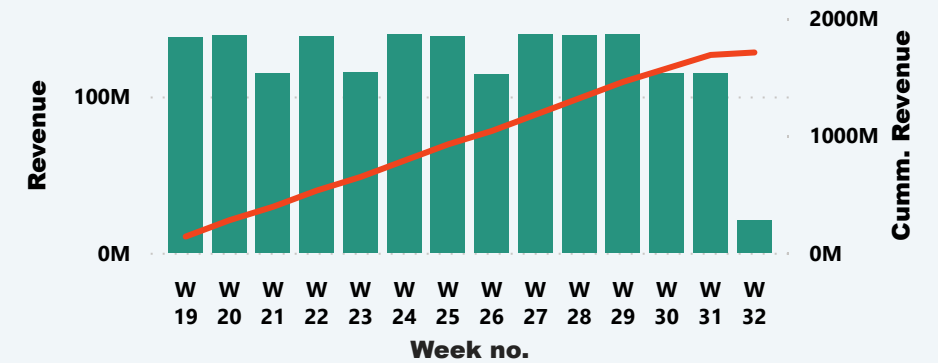
Average Rating and Occupancy % by week no

Average Rating Occupancy %

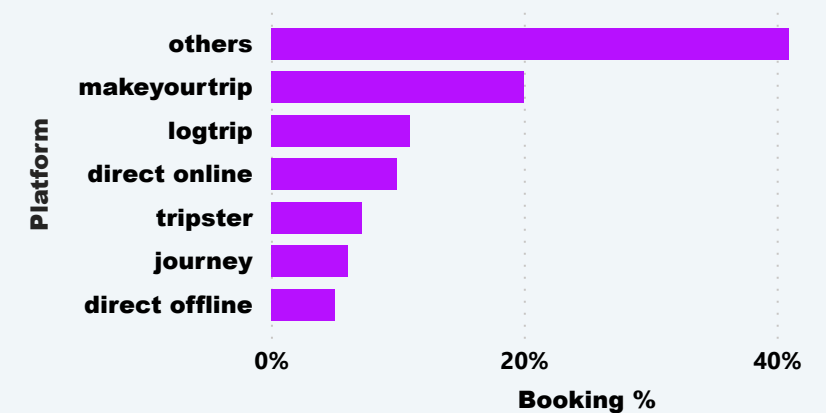


Revenue and Cumm. Revenue by Week no.

Revenue Cumm. Revenue



Booking % by Platform



Property Name	City	Category	Revenue	Avg Rating	Booking Canceled
Atliq Bay	Bangalore	Luxury	82443540	4.28	24.33%
Atliq Blu	Bangalore	Luxury	72963360	3.08	24.65%
Atliq City	Bangalore	Business	81876345	4.28	26.38%
Atliq Exotica	Bangalore	Luxury	60023460	3.05	24.48%
Atliq Grands	Bangalore	Luxury	54494340	2.36	24.55%
Atliq Palace	Bangalore	Business	68596005	3.02	25.35%
Atliq Bay	Delhi	Luxury	56437570	3.07	25.27%
Atliq Blu	Delhi	Luxury	57933400	4.28	25.51%
Atliq City	Delhi	Business	54932178	3.01	24.12%
Atliq Grands	Delhi	Luxury	36061172	4.25	25.06%