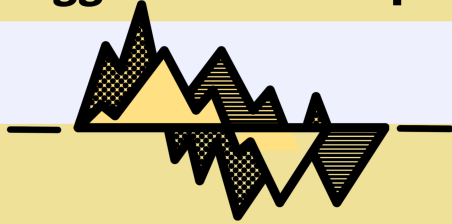


## Kaggle Random Report



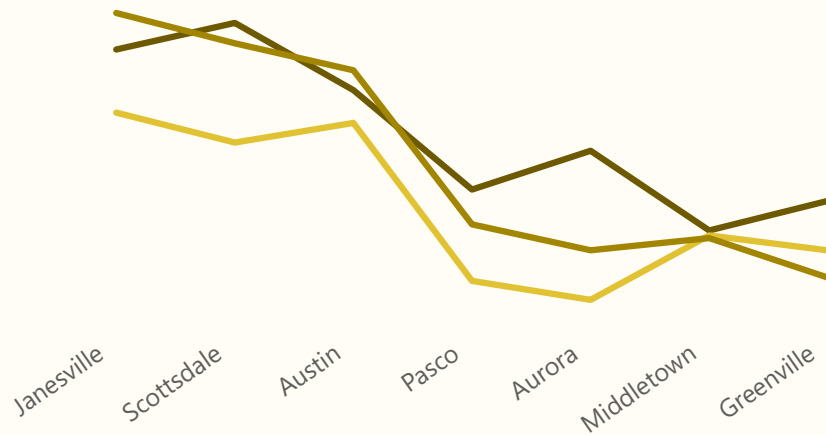
Region Tops the chart (Maximum car sales )

Janesville

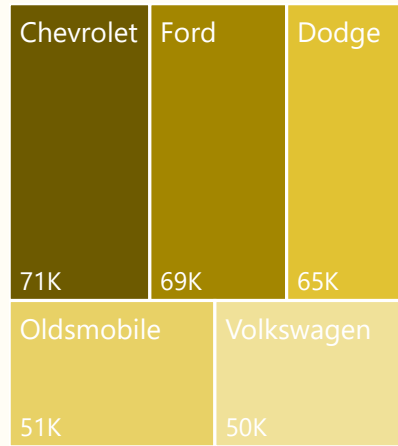
Has the Highest Percentage of Car Sales in the US.

Progressive Shippers  
Cooperative Association No

### Top 3 Companies & Regions By Total Price

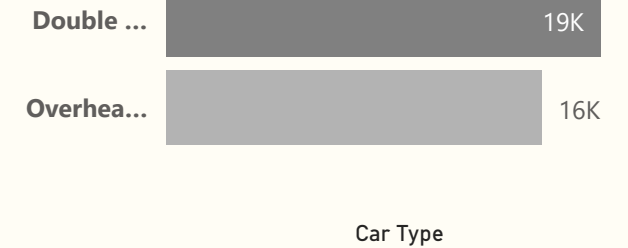


### Top 5 Most Popular Brand



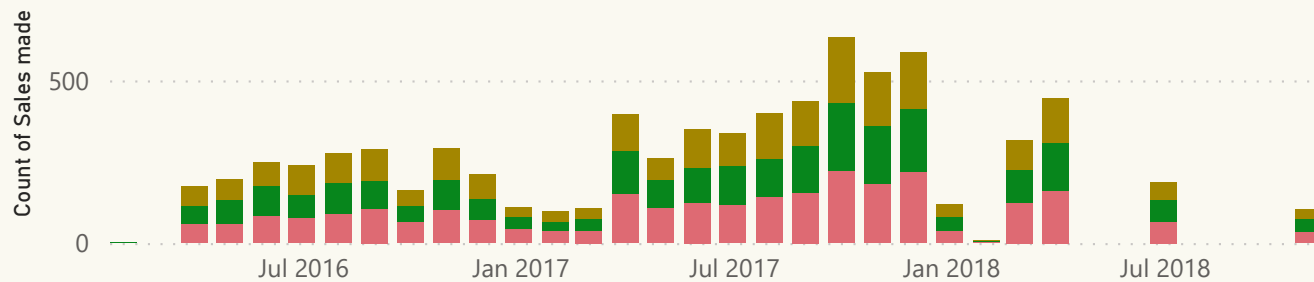
Company	Price(Thousand)
Chevrolet	70570
Ford	68654
Dodge	65216
Oldsmobile	50878
Volkswagen	49897
Mercedes-B	49523
Mitsubishi	48598
Toyota	47035
Chrysler	42032
Lexus	40381
Cadillac	39175
Nissan	35690
Mercury	34916
Pontiac	32061
Volvo	31663
BMW	28952
Honda	27717
Saturn	26379
Plymouth	24974
Acura	24199
Buick	22152
Lincoln	22063
Subaru	16200
Audi	15453
Jeep	11460

### Most Sold Cars Type

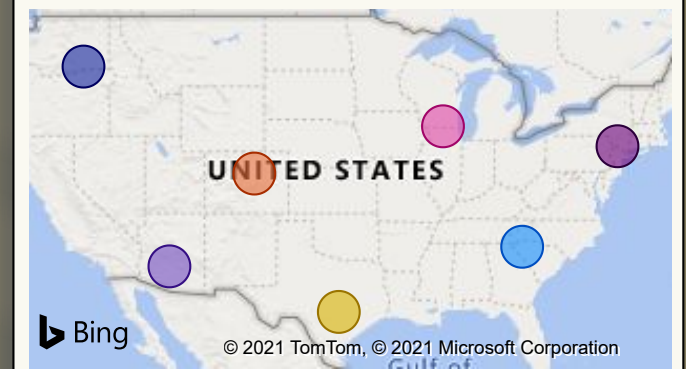


### Top 3 companies by End of Month

Company ● Chevrolet ● Dodge ● Ford



### Dealer Location With Total Price




[View Product Details](#)





Kaggle Random Report



Company

**Lexus**

Total Number  
of Cars sold

**1188**

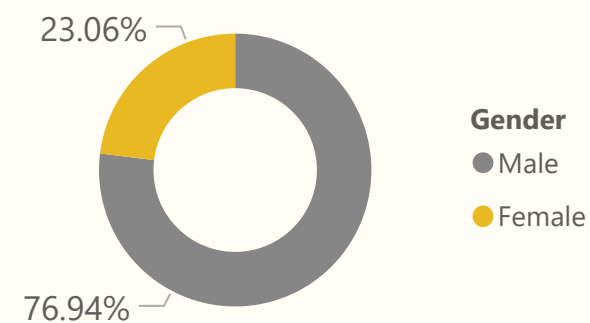
% of Total Sale

**4.16%**

Product Sales by End of Week



Popular Brand By Gender



Product Sales by End of Month



Product Sales (Quarterly)

