




## Top 5 Product By Sales



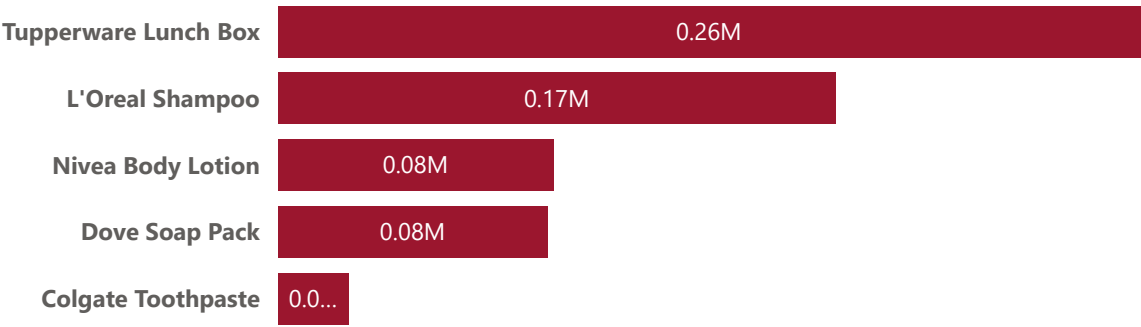
## Top 5 Product By Quantity




## Top 5 Product By Profit



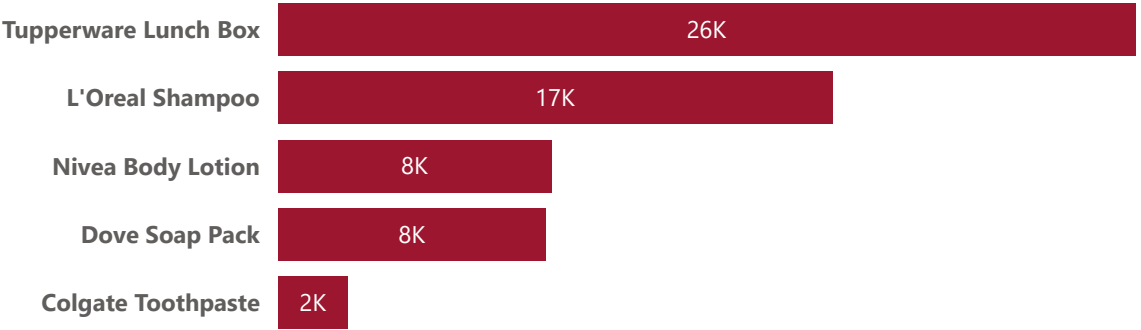
## Bottom 5 Product By Sales



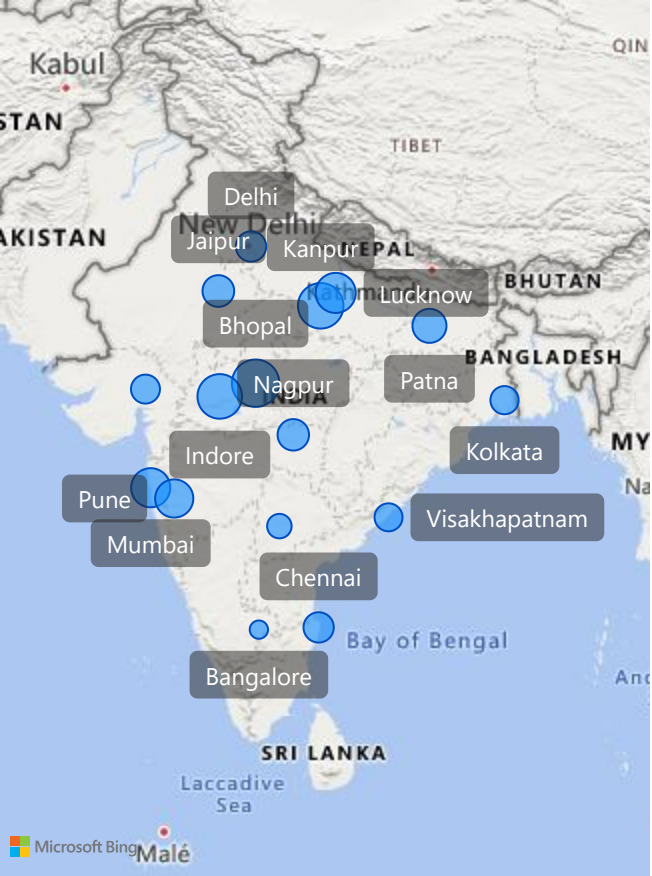
## Bottom 5 Product By Quantity



## Bottom 5 Product By Profit



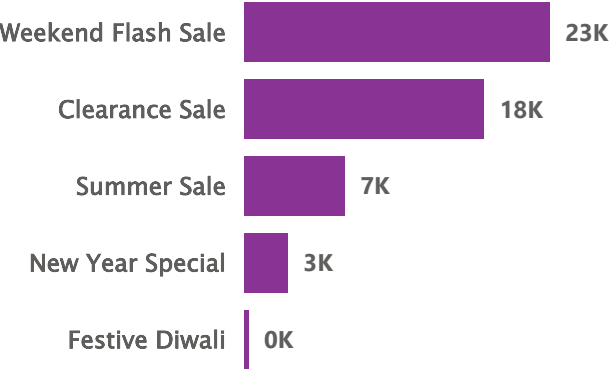
Sales By Different Cities



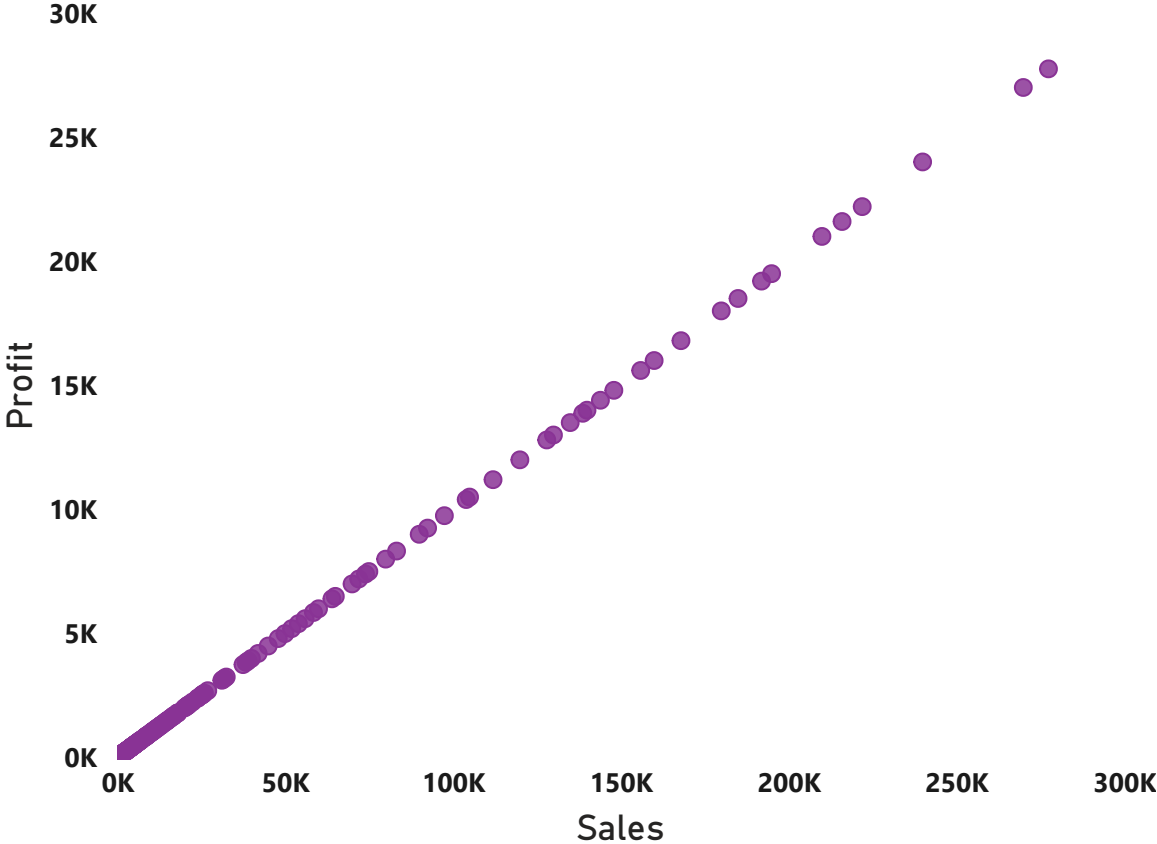
3510

No. Of Orders

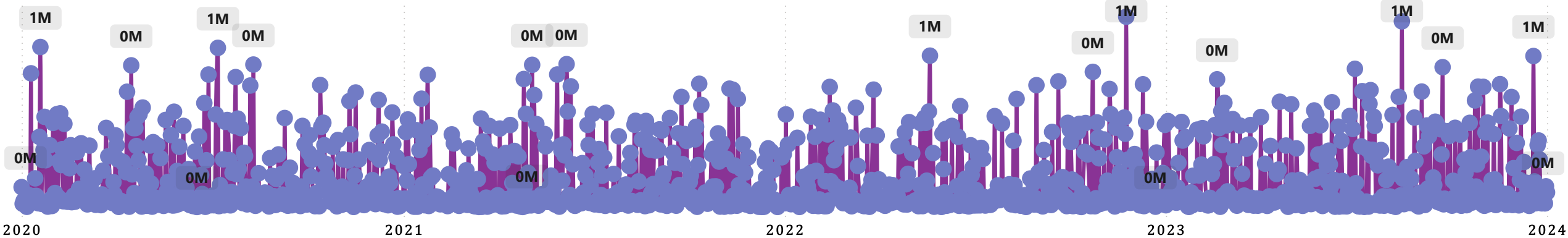
Average of Discount by Promotion Name



Profit Vs Sales



Sales Trends By Period



Date Filter 1

Date



01-01-2020



31-12-2024



Date Filter 2

Date



01-01-2020




31-12-2024



Total Sales

Sales 1 Sales 2


122M 122M



Total Profit

Profit 1 Profit 2


12.2M 12.2M

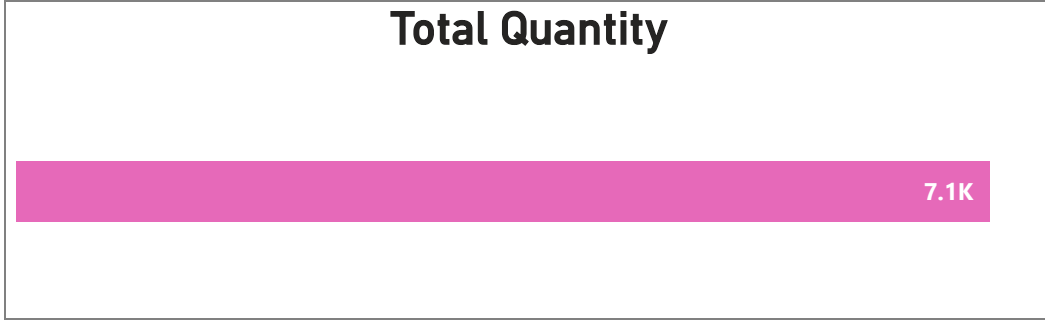
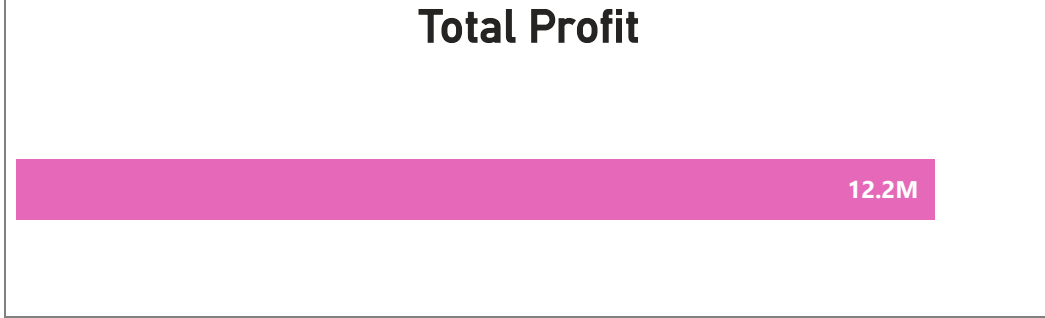
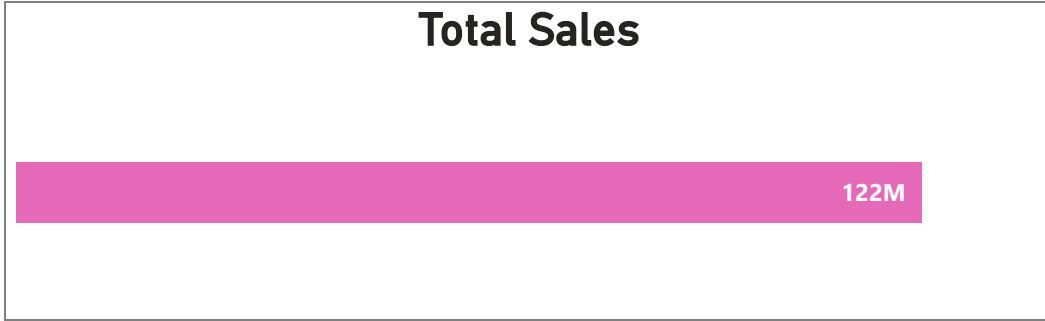
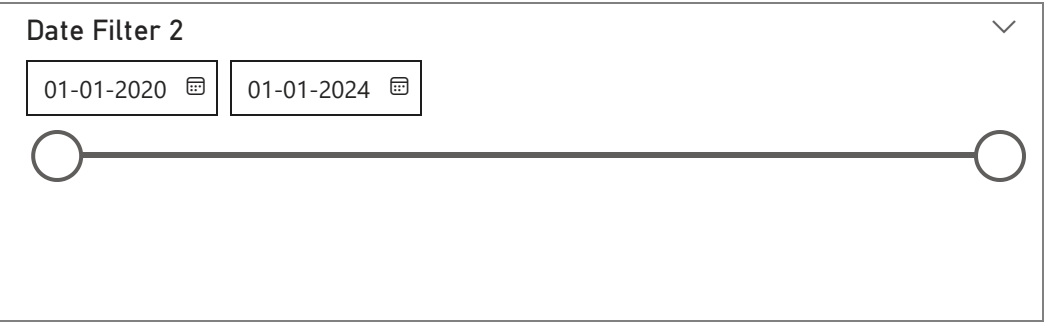
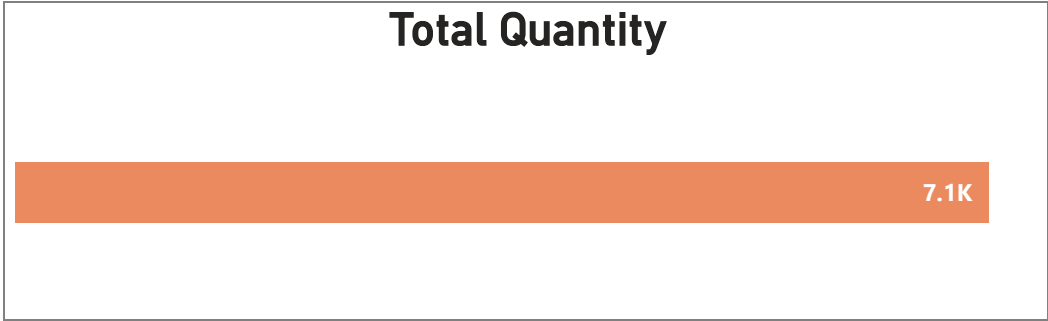
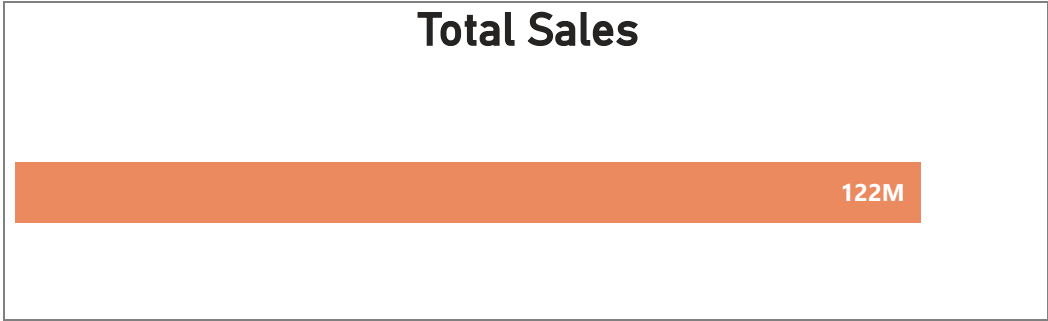
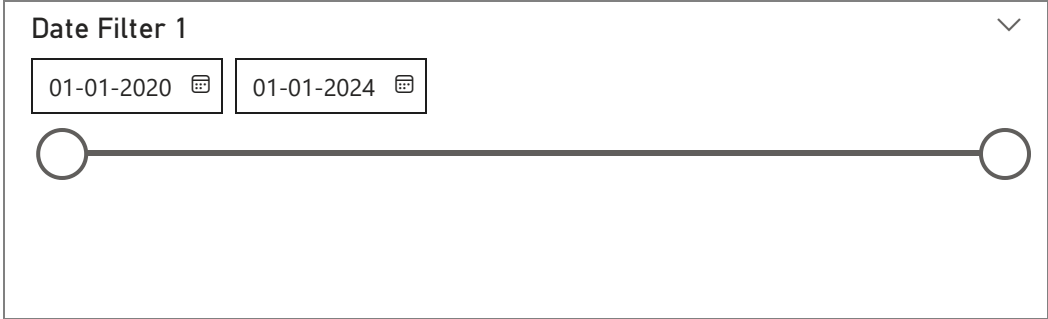


Total Quantity Sales

Quantiy Sold 1 Quantity Sold 2

7.1K 7.1K





Date

All

Customer Name

All

Product Name

All

Promotion Name

All

CustomerID	Order ID	Date (dd/mm/yyyy)	Discount	Discount Percentage	Net Sales	Price Per Unit	Product ID	Profit	PromotionID	Total
18	1978	01 January 2024	0.00	0	49,998.00	24999	P016	4,999.80	0	
2	72	31 December 2023	279.30	70	119.70	399	P030	11.97	PR005	
2	86	31 December 2023	34,998.60	70	14,999.40	24999	P016	1,499.94	PR005	
29	39	31 December 2023	1,609.30	70	689.70	2299	P018	68.97	PR005	
33	45	31 December 2023	12,597.90	70	5,399.10	5999	P019	539.91	PR005	
13	199	30 December 2023	3,218.60	70	1,379.40	2299	P018	137.94	PR005	
36	95	30 December 2023	2,798.60	70	1,199.40	1999	P022	119.94	PR005	
38	112	30 December 2023	1,049.30	70	449.70	1499	P023	44.97	PR005	
46	215	30 December 2023	1,609.30	70	689.70	2299	P018	68.97	PR005	
24	263	29 December 2023	1,818.60	70	779.40	1299	P021	77.94	PR005	
3	293	29 December 2023	10,497.90	70	4,499.10	4999	P014	449.91	PR005	
33	298	29 December 2023	4,199.30	70	1,799.70	5999	P019	179.97	PR005	
36	243	29 December 2023	837.90	70	359.10	399	P030	35.91	PR005	
Total				19880						