

Credit Card Transaction Report

Q4

Q3

Q2

Q1

week_start_date

All

Revenue

55M

Total Interest

8M

Amount

45M

Transaction
Count

656K

Med

Low

High

Silver

Blue

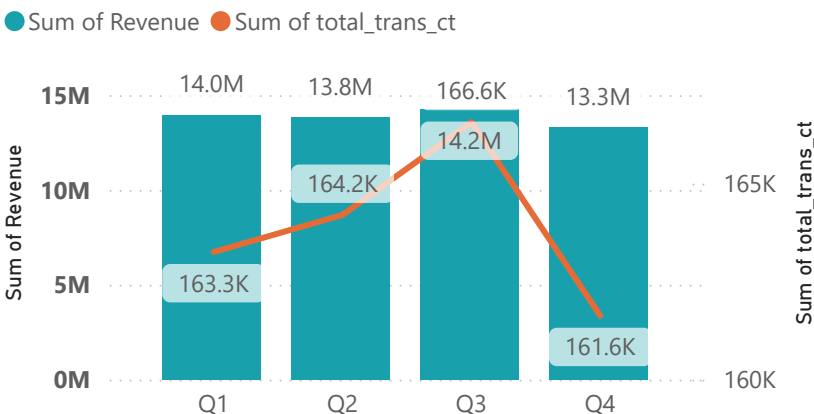
Gold

Platinu...

F

M

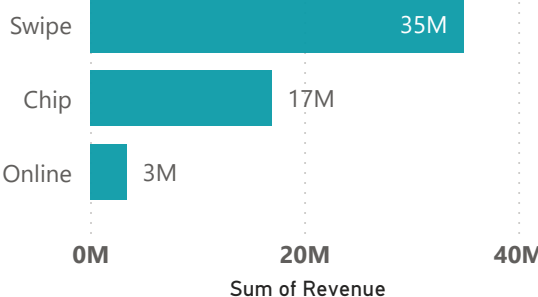
QTR Revenue and total trans count



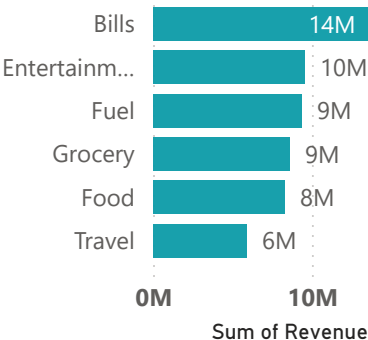
card_category Sum of Revenue Sum of total_trans_amt Sum of interest_earned

Blue	46139398	36957875	6495888
Gold	2454072	2024078	373784
Platinum	1135608	953314	161629
Silver	5586332	4586746	812081
Total	55315410	44522013	7843382

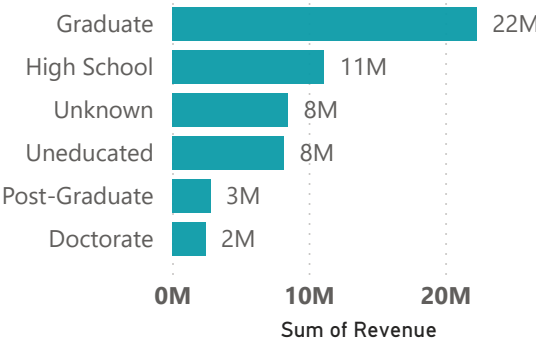
Revenue by Use-Chip



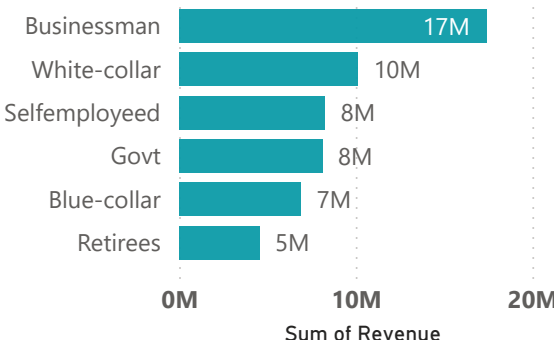
Revenue by Expenditure type



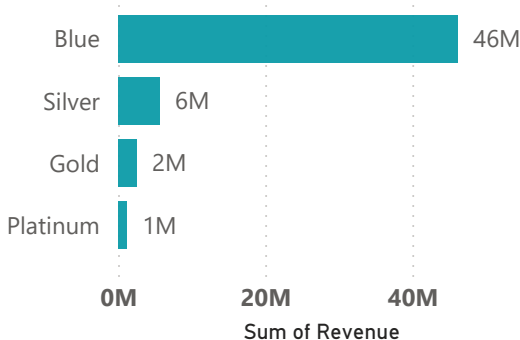
Revenue by Education Level



Revenue by Customer job



Revenue by Card Category



Credit Card Customer Report

Q4

Q3

Q2

Q1

week_start_date

All

Revenue

55M

Total Interest

8M

Income

576M

CSS

3.19

Med

Low

High

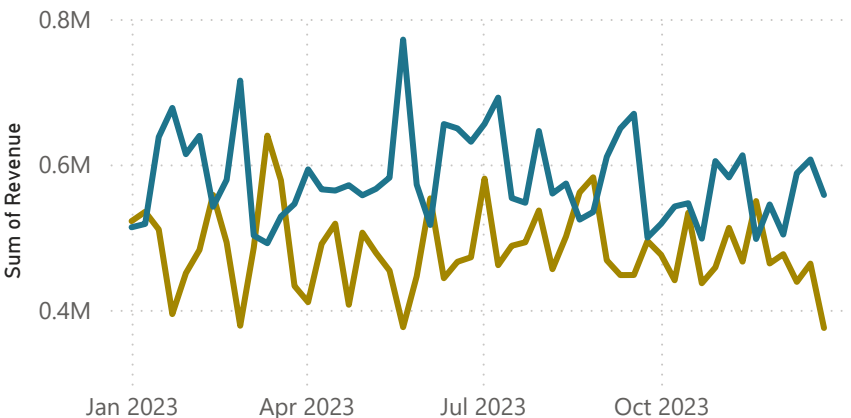
Silver

Blue

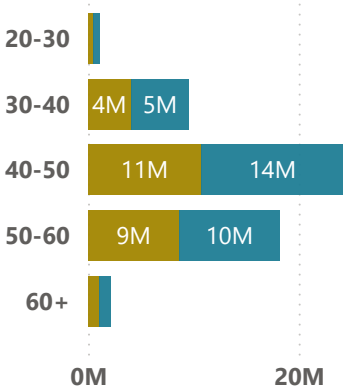
Gold

Platinu...

Revenue by Week



Revenue by AgeGroup



M

30M

F

25M

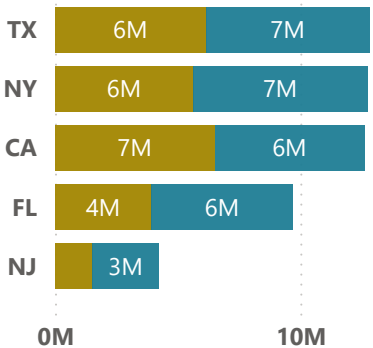
Swipe

Online

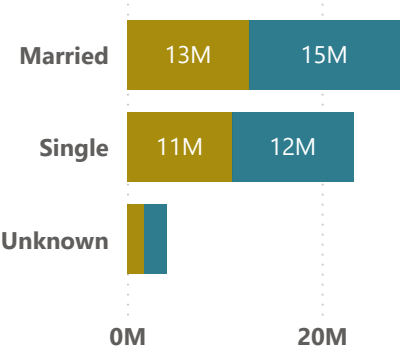
Chip

customer_job	Sum of Revenue	Sum of interest_earned	Sum of income
Blue-collar	6904279	952801	72262158
Businessman	17387832	2539390	186959919
Govt	8111701	1160016	88773989
Total	55315410	7843382	575914439

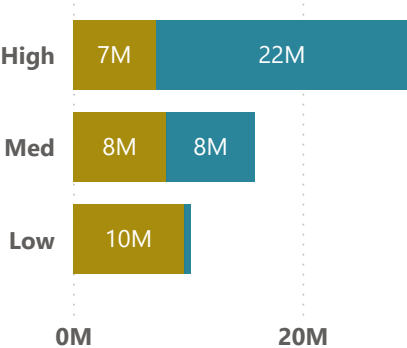
Revenue by Top 5 States



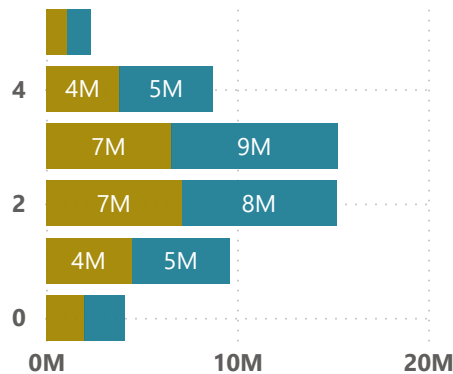
Revenue by Marital-Status



Revenue by IncomeGroup



Revenue by DependentCount



Revenue by Education

