

# Cucumber Report

14 Mar, 2022 3:58:59 AM

**Start : Mar 14, 3:58:32.427 AM**

**End : Mar 14, 3:58:57.902 AM**

**Duration : 25.475 s**

*Features*

*Scenarios*

*Steps*

**PASSED - 1**

**FAILED - 0**

**SKIPPED - 0**

**PASSED - 1**

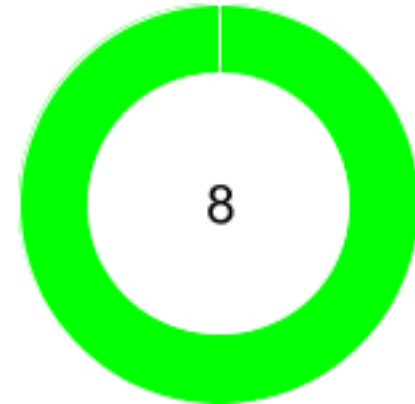
**FAILED - 0**

**SKIPPED - 0**

**PASSED - 8**

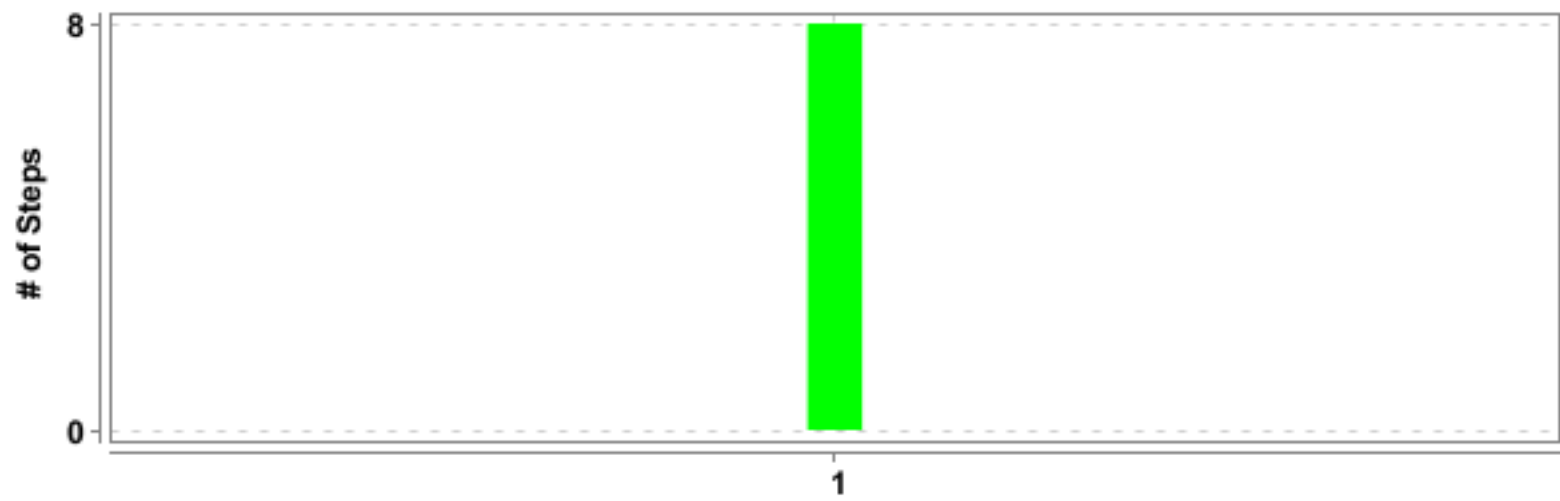
**FAILED - 0**

**SKIPPED - 0**







#	Feature Name	T	P	F	S	Duration
1	<u>Selenium Test Task</u>	1	1	0	0	25.475 s

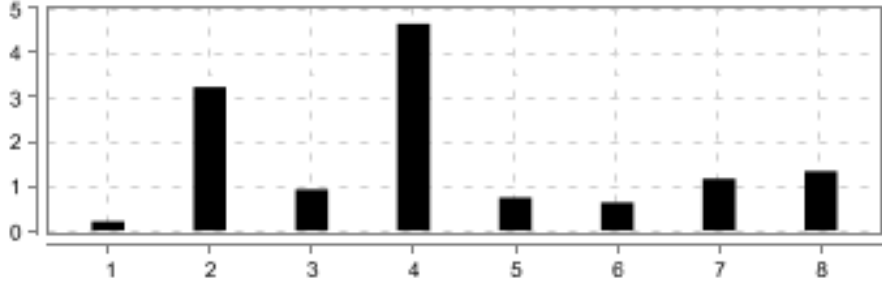



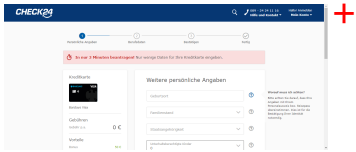
#	Feature Name	Scenario Name	T	P	F	S	Duration
1	<u>Selenium Test Task</u>	<u>To verify the Check24 functionality</u>	8	8	0	0	25.470 s

**(F)- Selenium Test Task**

<b>PASSED</b>	<b>DURATION - 25.475 s</b>	Scenarios Total - 1 Pass - 1 Fail - 0 Skip - 0		Steps Total - 8 Pass - 8 Fail - 0 Skip - 0	
/ 3:58:32.427 AM // 3:58:57.902 AM /					

**(S)- To verify the Check24 functionality**

<b>PASSED</b>	<b>DURATION - 25.470 s</b>		Steps Total - 8 Pass - 8 Fail - 0 Skip - 0	
/ 3:58:32.432 AM // 3:58:57.902 AM /				
Selenium Test Task				

#	Step / Hook Details	Status	Duration
1	Given - Given I click on cookie button	PASSED	0.207 s
2	When - When I verify cookie	PASSED	3.226 s
3	And - And I click on Further button	PASSED	0.923 s
4	And - And I Enter Email id	PASSED	4.646 s
5	And - And I click on Ich möchte als Gast fortfahren button	PASSED	0.742 s
6	Then - Then I Verify all the error messages	PASSED	0.634 s
7	When - When I Enter all details and click on further button	PASSED	1.163 s
8	Then - Then I should see No Error message	PASSED	1.334 s
	AFTER - AppHooks.ApplicationHooks.tearDown(io.cucumber.java.Scenario)	PASSED	0.186 s
	<u>To verify the Check24 functionality</u>		
			

(Step) AFTER - AppHooks.  
ApplicationHooks.tearDown(io.cucumber.  
java.Scenario)

(S) To verify the Check24 functionality

(F) Selenium Test Task

The screenshot displays the Check24 website's credit card application interface. The top navigation bar is dark blue with the Check24 logo, a search icon, a phone number (089 - 24 24 11 16), and links for 'Hilfe und Kontakt' and 'Mein Konto'. Below the navigation bar, a progress indicator shows four steps: 1. Persönliche Angaben (active), 2. Berufsdaten, 3. Bestätigen, and 4. Fertig. A red banner with a clock icon states: 'In nur 3 Minuten beantragen! Nur wenige Daten für Ihre Kreditkarte eingeben.' The main content area is divided into two columns. The left column, titled 'Kreditkarte', shows a Barclays Visa card image, the card type 'Barclays Visa', and a table of fees and benefits: 'Gebühren' (Gebühr p.a.) at 0 € and 'Vorteile' (Bonus) at 50 €. The right column, titled 'Weitere persönliche Angaben', contains four dropdown menus: 'Geburtsort', 'Familienstand', 'Staatsangehörigkeit', and 'Unterhaltsberechtigte Kinder' (set to 0). Each dropdown has a question mark icon to its right. To the right of these forms, a grey box titled 'Worauf muss ich achten?' contains a warning: 'Bitte achten Sie darauf, dass Ihre Angaben mit Ihrem Personalausweis bzw. Reisepass übereinstimmen. Dies ist für die Bestätigung Ihrer Identität notwendig.'