

Cucumber Report

15-Mar-2023, 6:33:12 pm

Start : Mar 15, 6:32:59.262 pm

End : Mar 15, 6:33:10.237 pm

Duration : 10.975 s

Features

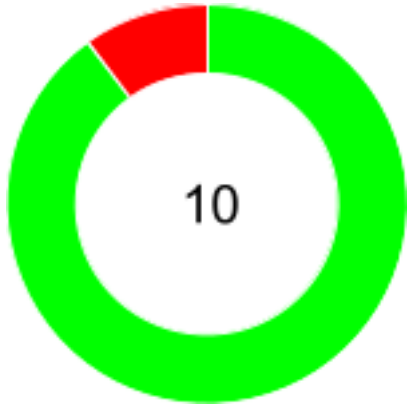
Scenarios

Steps

PASSED - 1
FAILED - 1
SKIPPED - 0

PASSED - 1
FAILED - 1
SKIPPED - 0

PASSED - 9
FAILED - 1
SKIPPED - 0




Feature		Scenario				Step			
Name	Duration	T	P	F	S	T	P	F	S
<u>Verify the admin details</u>	3.814 s	1	1	0	0	5	5	0	0
<u>User add the role</u>	7.145 s	1	0	1	0	5	4	1	0

Tag	Scenario				Feature			
Name	T	P	F	S	T	P	F	S
@VerifyAdminDetails	1	1	0	0	1	1	0	0
@Testcase1	2	1	1	0	2	1	1	0
@AddRole	1	0	1	0	1	0	1	0





#	Feature Name	T	P	F	S	Duration
1	<u>Verify the admin details</u>	1	1	0	0	3.814 s
2	<u>User add the role</u>	1	0	1	0	7.145 s

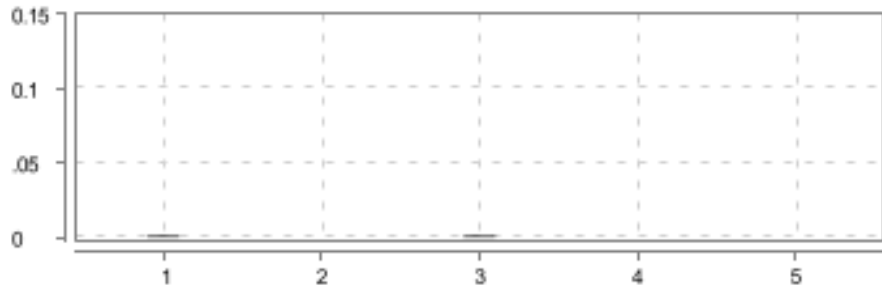



#	Feature Name	Scenario Name	T	P	F	S	Duration
1	<u>Verify the admin details</u>	<u>Verify the admin details</u>	5	5	0	0	3.803 s
2	<u>User add the role</u>	<u>User creates the new role</u>	5	4	1	0	7.145 s

Verify the admin details



PASSED	DURATION - 3.814 s	Scenarios		Steps	
/ 6:32:59.262 pm // 6:33:03.076 pm /		Total - 1 Pass - 1 Fail - 0 Skip - 0		Total - 5 Pass - 5 Fail - 0 Skip - 0	

Verify the admin details

<div>PASSED</div> <div>DURATION - 3.803 s</div>		<div>Steps</div> <div>Total - 5</div> <div>Pass - 5</div> <div>Fail - 0</div> <div>Skip - 0</div>	
<div>/ 6:32:59.273 pm // 6:33:03.076 pm /</div>			
<div>Verify the admin details</div>			
<div>@VerifyAdminDetails @Testcase1</div>			

#	Step / Hook Details	Status	Duration
1	Given User do the login successfully	PASSED	0.001 s
2	When User go to the admin user screen	PASSED	0.000 s
3	And User select the branch code "1006" form the dropdown	PASSED	0.001 s
4	And User clicks on the action and select "view" form the list	PASSED	0.000 s
5	Then Verify the name "PALASA (DIST SRIKAKULAM)"	PASSED	0.000 s

User add the role

FAILED	DURATION - 7.145 s	Scenarios		Steps	
/ 6:33:03.092 pm // 6:33:10.237 pm /		Total - 1 Pass - 0 Fail - 1 Skip - 0		Total - 5 Pass - 4 Fail - 1 Skip - 0	

User creates the new role

<div><div>FAILED</div><div>DURATION - 7.145 s</div></div>	<div><table><thead><tr><th>Step</th><th>Pass</th><th>Fail</th><th>Skip</th></tr></thead><tbody><tr><td>1</td><td>2</td><td>0</td><td>0</td></tr><tr><td>2</td><td>2</td><td>0</td><td>0</td></tr><tr><td>3</td><td>0</td><td>1</td><td>0</td></tr><tr><td>4</td><td>0</td><td>1</td><td>0</td></tr><tr><td>5</td><td>0</td><td>0</td><td>3</td></tr></tbody></table></div>	Step	Pass	Fail	Skip	1	2	0	0	2	2	0	0	3	0	1	0	4	0	1	0	5	0	0	3	<div><div>Steps</div><div>Total - 5</div><div>Pass - 4</div><div>Fail - 1</div><div>Skip - 0</div></div> <div></div>
Step		Pass	Fail	Skip																						
1		2	0	0																						
2	2	0	0																							
3	0	1	0																							
4	0	1	0																							
5	0	0	3																							
<div>/ 6:33:03.092 pm // 6:33:10.237 pm /</div>																										
<div>User add the role</div>																										
<div>@Testcase1 @AddRole</div>																										

#	Step / Hook Details	Status	Duration
1	Given User login successfully	PASSED	1.912 s
2	When User clicks on the admiin role page	PASSED	1.748 s
3	Then User clicks on the add role button	PASSED	0.220 s
4	Then User enters the rollname 'ad' click on the save button	PASSED	0.333 s
5	Then Verify the added roles in list 'ad'	FAILED	2.873 s
<div>org.openqa.selenium.NoSuchElementException: Unable to find element with locator By.xpath: //*[@class='MuiTableBody-root css-1xnox0e']/tr[1]/td[1] For documentation on this error, please visit: https://selenium.dev/exceptions/#no_such_element Build info: version: '4.8.1', revision: '8ebccac989' System info: os.name: 'Windows 10', os.arch: 'amd64', os.version: '10.0', java.version: '16.0.1' Driver info: driver.version: RemoteWebDriver at org.openqa.selenium.remote.ElementLocation\$ElementFinder\$2.findElement(ElementLocation.java:165) at org.openqa.selenium.remote.ElementLocation.findElement(ElementLocation.java:60) at org.openqa.selenium.remote.RemoteWebDriver.findElement(RemoteWebDriver.java:352) at org.openqa.selenium.remote.RemoteWebDriver.findElement(RemoteWebDriver.java:344) at org.openqa.selenium.support.pagefactory.DefaultElementLocator.findElement(DefaultElementLocator.java:70) at org.openqa.selenium.support.pagefactory.internal.LocatingElementHandler.invoke(LocatingElementHandler.java:39) at jdk.proxy2/jdk.proxy2.\$Proxy24.getText(Unknown Source) at Pages.DashboardPage.Verify_addRole(DashboardPage.java:40) at StepDefinitions.AddRoleSteps.verify_the_added_roles_in_list(AddRoleSteps.java:91) at ?.Verify the added roles in list 'ad'(file:///C:/Users/DB-L-133/eclipse-workspace/UI_Automation_Cucumber/src/test/resources/Features/addRole.feature:9) * Not displayable characters are replaced by '?'. AFTER_STEP - StepDefinitions.CommonSteps.attachscreenshot(io.cucumber.java.Scenario)</div>		FAILED	0.039 s
<div>org.openqa.selenium.NoSuchWindowException: no such window: target window already closed from unknown error: web view not found (Session info: chrome=111.0.5563.65) Build info: version: '4.8.1', revision: '8ebccac989' System info: os.name: 'Windows 10', os.arch: 'amd64', os.version: '10.0', java.version: '16.0.1' Driver info: org.openqa.selenium.chrome.ChromeDriver Command: [ace36c349eccc62a24e23951f2fd2c47, screenshot {}] Capabilities {acceptInsecureCerts: false, browserName: chrome, browserVersion: 111.0.5563.65, chrome: {chromedriverVersion: 111.0.5563.64 (c710e93d5b63..., userDataDir: C:\Users\DB-L-133\AppData\L...}, goog:chromeOptions: {debuggerAddress: localhost:50964}, networkConnectionEnabled: false, pageLoadStrategy: normal, platformName: WINDOWS, proxy: Proxy(), se:cdp: ws://localhost:50964/devtoo..., se:cdpVersion: 111.0.5563.65, setWindowRect: true, strictFileInteractability: false, timeouts: {implicit: 0, pageLoad: 300000, script: 30000}, unhandledPromptBehavior: dismiss and notify, webauthn:extension:credBlob:</div>			

#	Step / Hook Details	Status	Duration
	<pre>true, webauthn:extension:largeBlob: true, webauthn:extension:minPinLength: true, webauthn:extension:prf: true, webauthn:virtualAuthenticators: true} Session ID: ace36c349eccc62a24e23951f2fd2c47 at java.base/jdk.internal.reflect.NativeConstructorAccessorImpl.newInstance0(Native Method) at java.base/jdk.internal.reflect.NativeConstructorAccessorImpl.newInstance(NativeConstructorAccessorImpl.java:78) at java.base/jdk.internal.reflect.DelegatingConstructorAccessorImpl.newInstance(DelegatingConstructorAccessorImpl.java:45) at java.base/java.lang.reflect.Constructor.newInstanceWithCaller(Constructor.java:499) at java.base/java.lang.reflect.Constructor.newInstance(Constructor.java:480) at org.openqa.selenium.remote.codec.w3c.W3CHttpResponseCodec.createException(W3CHttpResponseCodec.java:200) at org.openqa.selenium.remote.codec.w3c.W3CHttpResponseCodec.decode(W3CHttpResponseCodec.java:133) at org.openqa.selenium.remote.codec.w3c.W3CHttpResponseCodec.decode(W3CHttpResponseCodec.java:53) at org.openqa.selenium.remote.HttpCommandExecutor.execute(HttpCommandExecutor.java:184) at org.openqa.selenium.remote.service.DriverCommandExecutor.invokeExecute(DriverCommandExecutor.java:167) at org.openqa.selenium.remote.service.DriverCommandExecutor.execute(DriverCommandExecutor.java:142) at org.openqa.selenium.remote.RemoteWebDriver.execute(RemoteWebDriver.java:543) at org.openqa.selenium.remote.RemoteWebDriver.execute(RemoteWebDriver.java:598) at org.openqa.selenium.remote.RemoteWebDriver.execute(RemoteWebDriver.java:602) at org.openqa.selenium.remote.RemoteWebDriver.getScreenshotAs(RemoteWebDriver.java:318) at StepDefinitions.CommonSteps.attachscreenshot(CommonSteps.java:98)</pre>		