







Name	Open	High	Low	Prev Close	LTP	Change	Change %	Volume	52 High	52 Low	MarketCap	PE	5 Day %	30 Day %	100 Day Chart
IRFC	124.34	126.85	124.00	124.47	124.46	-0.07	-0.06%	13,475,446	229.00	108.04	1,624 Cr	25 X	-2.18%	-6.33%	
BAJFINANCE	8,575.50	8,915.00	8,566.00	8,634.50	8,688.00	+233.50	+2.70%	2,202,675	9,660.00	6,375.70	5,501 Cr	33 X	-2.47%	-2.44%	
TATAMOTORS	641.00	661.35	635.55	644.25	652.00	+7.75	+1.20%	13,141,726	1,179.00	535.75	2,400 Cr	6 X	-2.42%	-8.62%	
HDFCLIFE	743.70	749.35	726.45	743.70	726.50	-17.20	-2.31%	3,286,801	761.20	511.40	1,555 Cr	86 X	+2.20%	+6.85%	
TATACONSUM	1,167.00	1,176.20	1,151.00	1,165.80	1,153.00	-12.20	-1.05%	1,046,942	1,247.37	882.90	98 Cr	44 X	+18.81%	+1.00%	
MCX	20,134.97	20,275.07	20,118.55	20,134.97	20,240.51	+105.54	+0.52%	0	21,786.21	17,392.49	#N/A	#N/A	+2.57%	+1.60%	
CDL	1,320.00	1,334.50	1,311.10	1,320.00	1,324.70	+4.70	+0.36%	3,877,045	1,989.80	917.63	278 Cr	50 X	-1.08%	+7.22%	
CAMS	3,906.30	3,935.00	3,825.00	3,906.30	3,828.50	-77.80	-1.99%	223,499	5,367.50	3,030.05	190 Cr	41 X	-2.93%	+0.42%	