



\$14.7M

Total Revenue




\$4.3M

Total Profit



29.6%

Avg Margin

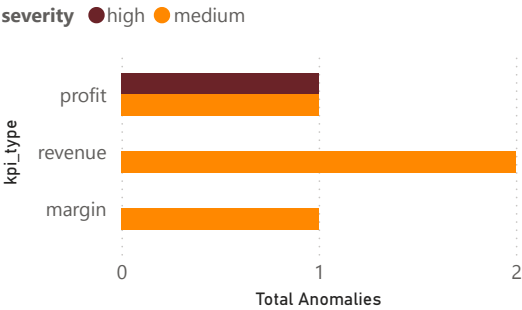
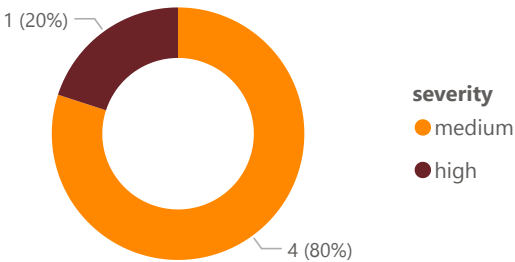


5

Total Anomalies

Total Anomalies by severity

Total Anomalies by kpi_type and severity



Date

11/1/2025

3/16/2026

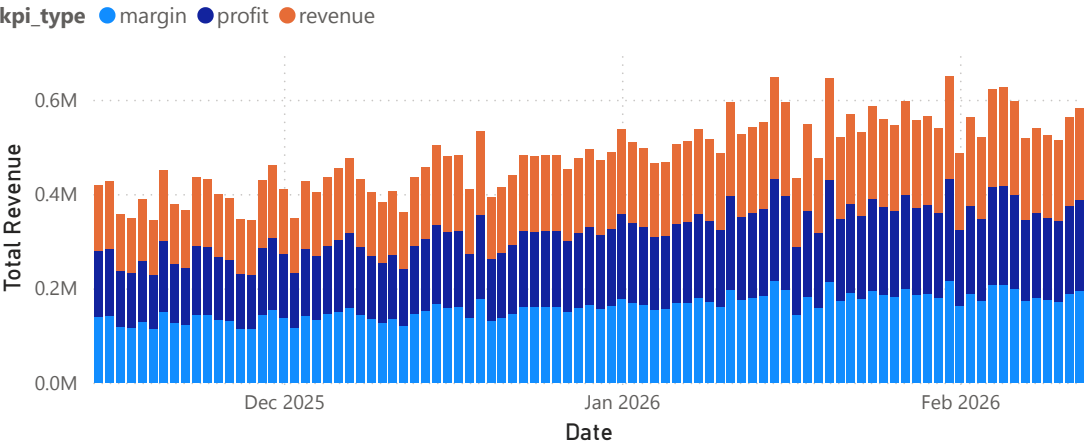
kpi_type

margin

profit

revenue

Total Revenue by Date and kpi_type



Root Cause Drivers

