

Credit Card Transaction Report

Average of Client_Num by Qtr



Week_Start_Date

All

Revenue

55M

Interest

8M

Transaction Amount

45M

Transaction Count

656K


Average of Client_Num by Card_Category



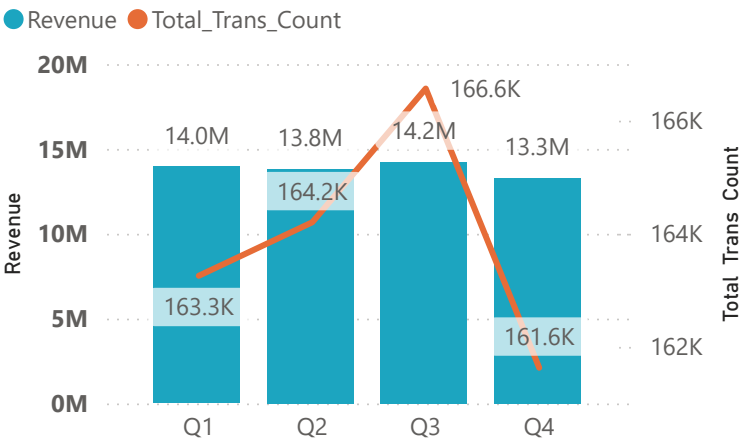
Average of Client_Num by Gender



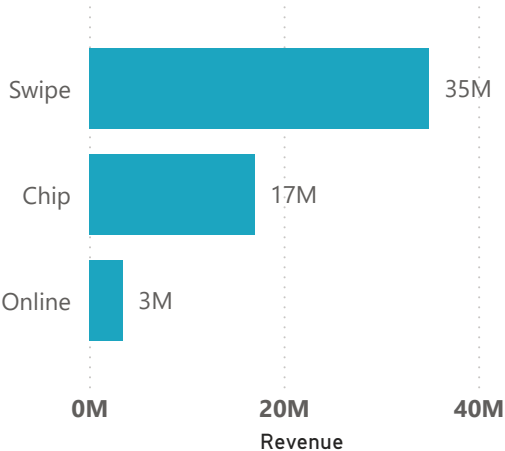
Average of Client_Num by IncomeGroup



Revenue and Total_Trans_Count by Qtr

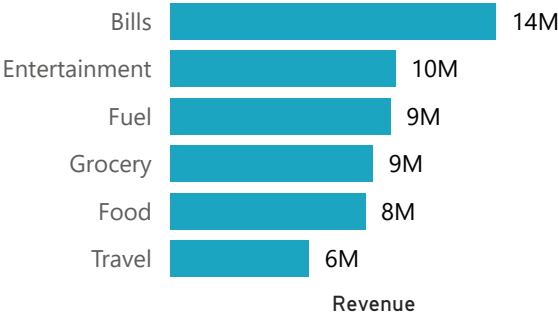


Revenue by Use Chip

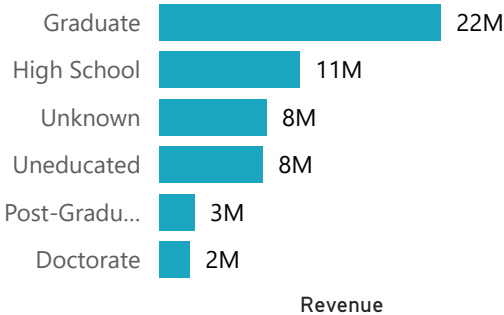


Card_Category	Sum of revenue	Sum of Interest_Earned	Sum of Total_Trans_Amt
Blue	4,61,39,397.74	64,95,887.74	36957875
Silver	55,86,332.28	8,12,081.28	4586746
Gold	24,54,072.16	3,73,784.16	2024078
Platinum	11,35,608.05	1,61,629.05	953314
Total	5,53,15,410.23	78,43,382.23	44522013

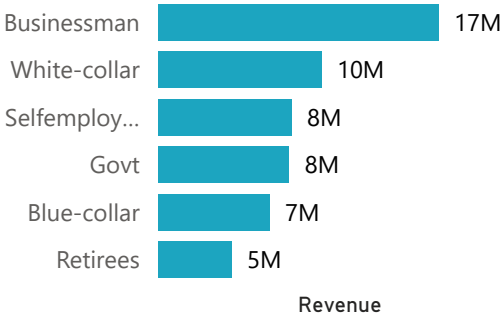
Revenue by Exp Type



Revenue by Education_Level



Revenue by Customer_Job



Revenue by Card_Category

