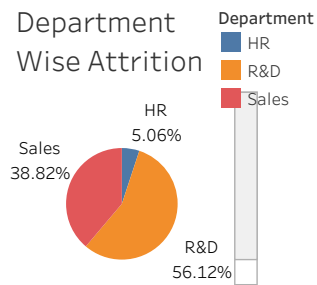


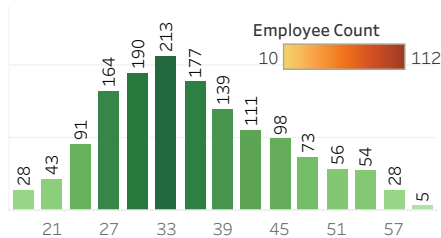
# HR ANALYTICS DASHBOARD

Employee Count	Attrition Count	Active Employees	Attrition Rate	Avg. Age
1,470	237	1,233	16.12%	37

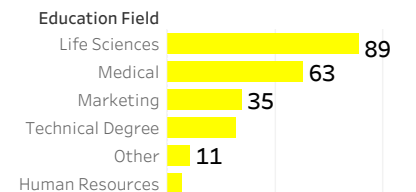
Department Wise Attrition



No. of employees by Age Group



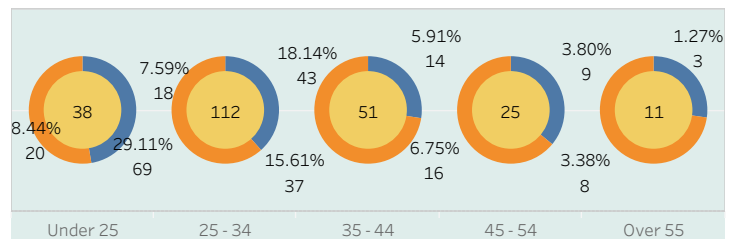
Education Field wise Attrition



Job satisfaction Rating

Job Role	Job Satisfaction				Grand Total
	1	2	3	4	
Sales Execu..	69	54	91	112	32
Research Sc..	54	53	90	95	29
Laboratory ..	56	48	75	80	25
Manufactur..	26	32	49	38	14

Attrition Rate by Gender for different Age group



Attrition by Gender

