

GRAND RAFFLE DRAWS II 2023 FUNCTIONALITY DOCUMENT

I. LOGICIS OF PICKING THE WINNER.

1. Default

2. Random

II. DEFAULT:

- The top most customers who purchased and participated in little draw.
- The participated customer should be a holder of at least one 10aed category of ticket.

III. RANDOM :

- The random customer should be chosen for the participants list that is eligible for the grand raffle (28th Dec 2022 to 25st Dec 2023).

IV. SETTING THE WINNER STRATEGY:

- **Step 01:** launch the admin site and Navigate to the menu.
Admin panel → Draw → Draw Announcement → Grand Raffle
<https://admin.littledraw.ae/grandraffleannounce/>.



- **Step 02:** Change the winner announcement strategy by the method given the column 'EXECUTION STRATEGY'.

Grand Raffle

Home / Grand Raffle

Grand Raffle List

Show 10 rows CSV Excel Print

Search:

DRAW NAME	START DATE & TIME	END DATE & TIME	RESULT DATE & TIME	RAFFLE NO	WINNER NAME	PRIZE CATEGORY	PRIZE AMOUNT	DRAW STATUS	EXECUTION STRAT
Raffle Draw #003	25 Dec 2023 07:55 pm	31 Dec 2024 07:55 pm	31 Dec 2024 08:00 pm					Active	
Raffle Draw #002	28 Dec 2022 07:00 pm	25 Dec 2023 07:55 pm	25 Dec 2023 08:00 pm	OT21278702	BIBIN SEBASTIAN	AED 10	AED 100,000	Active	DEFAULT
Raffle Draw #001	01 Jan 2022 12:00 am	28 Dec 2022 07:00 pm	28 Dec 2022 09:00 pm	OT877203	Sreejith	AED 10	AED 100,000	Completed	

Showing 1 to 3 of 3 entries

Previous 1 Next

- **Step 03:** Click on the button → Choose the method from the Drop Down (DEFAULT / RANDOM).

DRAW STATUS	EXECUTION STRAT
Active	
Active	DEFAULT
Comple	DEFAULT RANDOM

Previous 1 Next

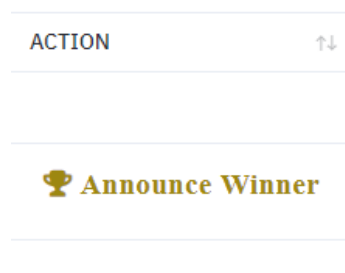
- **Note:** While we choose the strategy as the DEFAULT it will follow the Conditions according to the set strategy and fetch the data about the winner and showcase in the data table.
- **Verify the winner.**

V. WINNER ANNOUNCEMENT:

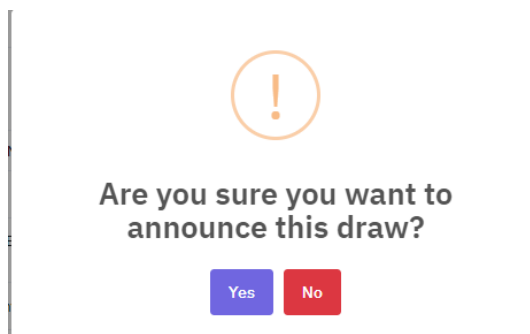
- **Step 01:** launch the admin site and Navigate to the menu.
Admin panel → Draw → Draw Announcement → Grand Raffle
<https://admin.littledraw.ae/grandraffleannounce/>.



- **Step 02:** Under the page, find the column which has the text 'Announce Winner'.



- Click → Announce Winnner.



- Click → Yes.

Winner Announced Successfully:

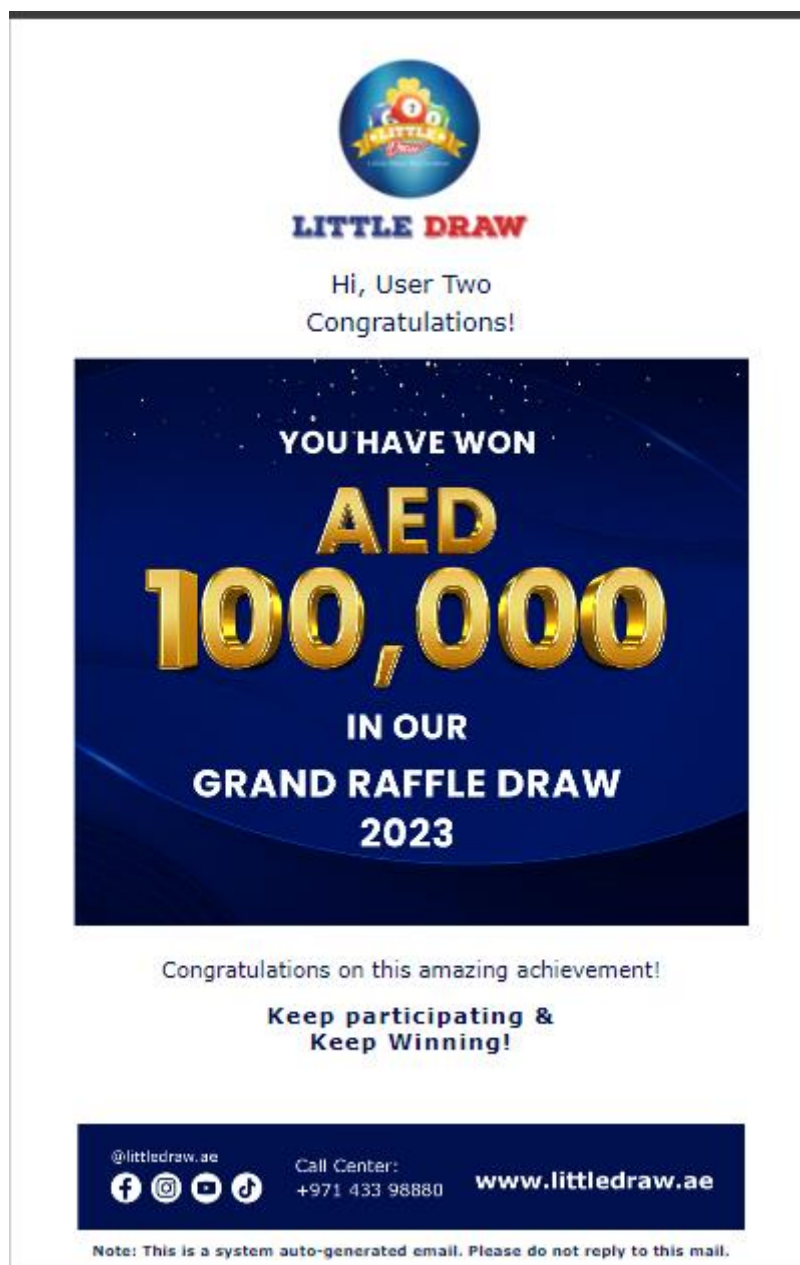
The screenshot displays the 'Little Draw' web application interface. A green-bordered notification box in the top right corner contains a green checkmark and the text: 'The Grand Raffle Winner Announcement Is Complete!'. The main content area is titled 'Grand Raffle' and features a 'Grand Raffle List' table. The table has columns for RAFFLE NO, WINNER NAME, PRIZE CATEGORY, PRIZE AMOUNT, DRAW STATUS, EXECUTION STRATEGY, and ACTION. Two rows are visible, both with a 'Completed' status. A search bar is located above the table. The left sidebar contains navigation links for Dashboard, App Notification, Overall Dashboard, Tickets, Users, Reports, Logs, Charts, Transactions, SMS Campaign, and Draw. The bottom of the screen shows a Windows taskbar with various icons and system information.

RAFFLE NO	WINNER NAME	PRIZE CATEGORY	PRIZE AMOUNT	DRAW STATUS	EXECUTION STRATEGY	ACTION
				Active		
OT7364901	USER TWO	AED 10	AED 100,000	Completed		
OT143001	Tony Stark	AED 10	AED 100,000	Completed		

➤ Action After the winner announcement:

1. Winner Email Will sent to the winner.
2. Winner SMS will be sent to the winner.
3. The Winning amount should be Transfer to the Winners Winning balance.
4. Past Draw Results and details page will be updated with the Grand Raffle Draw winner details.
5. Past Draw Winner page will be updated with the Grand Raffle Draw Winner Details.

➤ **Winner Email:**



➤ **Winner SMS:**

Congrats! You have won AED 100,000 in our Grand Raffle Draw-2023, the Raffle ID OT14227201, participated category of AED 10 dated 20.10.2023 and Draw No:111. Good Luck!!! For future draws, Little Steps Big Dreams.
