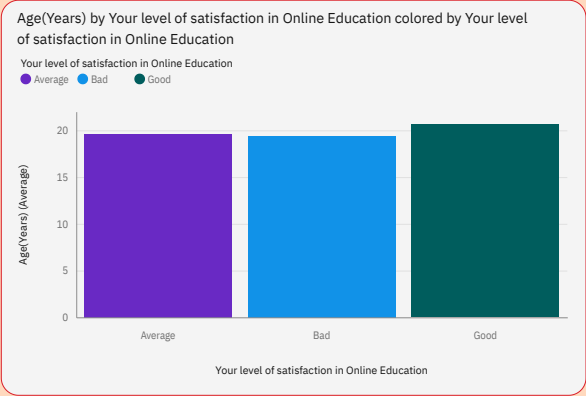


# **Unveiling The Virtual Classroom: An In-Depth Analysis Of The Online Education System**

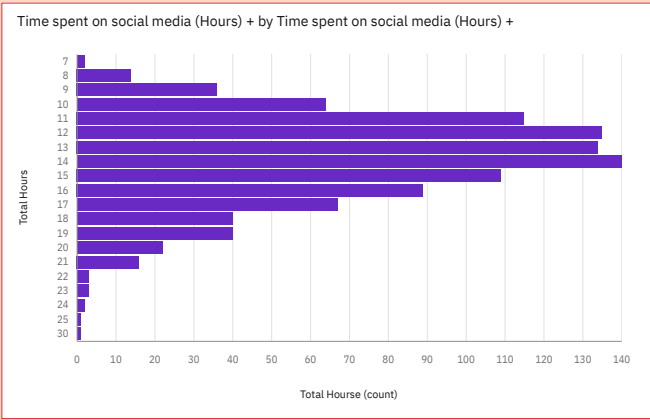
**Dr. Uduga Surya Kameswari**

Level of Satisfaction by Age

• **Age(Years)**  
**is unusually**  
**high when**  
**Your level**  
**of**  
**satisfaction**  
**in Online**  
**Education**  
**is Good.**

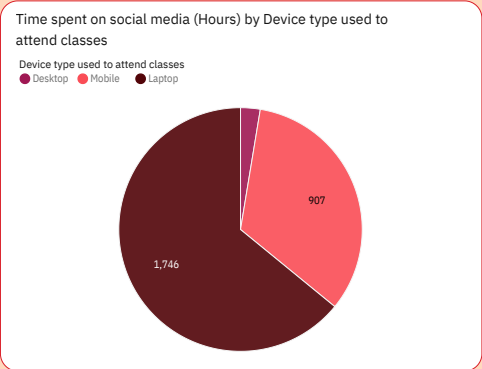


- The counts are unusually high when the values of Time spent on social media (Hours) are 14, 12 and 13.



Which device is used most to spend time online?

- According to this visualisation, the majority of the studens use laptop for spend time



Corrleation between economic status , home & Performance

• Accroding to this rich rural students perform relatively better compared to other students

Economic status, Home Location and Performance in online1

Economic status	Home Location	Performance in online
Middle Class	Rural	2,124
	Urban	4,262
Summary		6,386
Poor	Rural	227
	Urban	85
Summary		312
Rich	Rural	27
	Urban	192
Summary		219
Summary		6,917

Filter(s) applied to the visualization(s) on the previous page:

Widget 1

Economic status Includes: Poor