

## Task #5



The Sparks Foundation

**Indian**

*Premier League*





## Overview

- .I was given with **IPL** dataset with columns **Match id, Innings, Batting team, Bowling team, Over, Ball, Batsman, Non striker, Bowler, Is Super over, Wide runs, Bye runs, Leg bye runs, No ball runs, Penalty runs, Batsman runs, Extra runs, Total runs, Player dismissed, Dismissal kind, Fielder, and Id, Season, City, Date, Team1, Team2, Toss winner, Toss decision, Result, D1 applied, Winner, Win by runs, Win by wickets, Player of match, Venue, Umpires** are the columns in the data set given so prepare the dashboard.
- .With the details given and **assumptions** made i had bought some **insights** from the dataset



Match Analysis



Batsman  
Analysis



Bowler  
Analysis



Analysis



Insights



# Match Analysis

## INDIAN PREMIER LEAGUE

## Player Of Match

# A Chandila

## Super Over

No

## Total Runs

235K

## Over

All

## Innings

All

## Season-ID

 Search

2008-100

2008-101

2008-102

2008-103

2008-104

□ 2008-105

□ 2008-106

□ 2008-107

2008-108

## Match Details

**Venue :** ACA-VDCA Stadium

City : Abu Dhabi

## Team 1 : Chennai Super Kings

## Team 2 : Chennai Super Kings

## Umpires

## Umpire 1 : A Deshmukh

## Umpire 2 : A Deshmukh

**Umpire 3 :** A Nanda Kishore

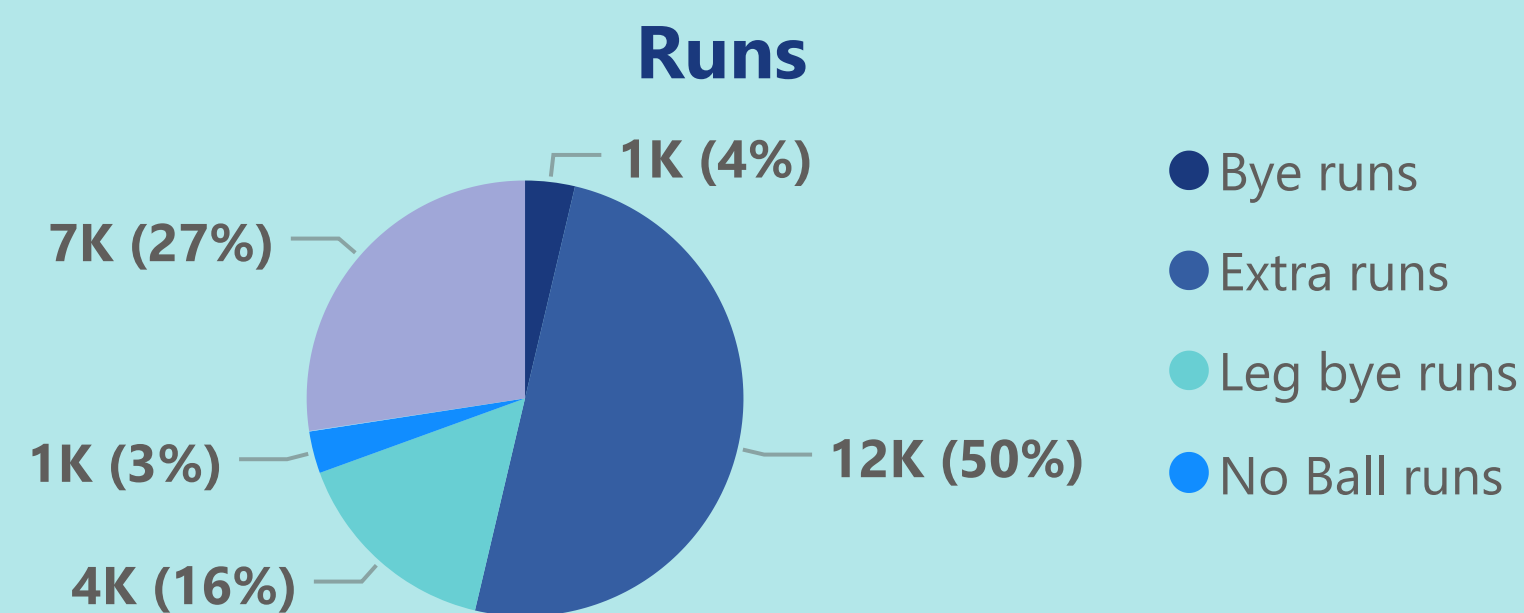
## Toss, Bat & Bowl

**Toss Decision :** bat

**Toss Winner :** Chennai Super Kings

**Batting Team :** Chennai Super Kings

**Bowling Team :** Chennai Super Kings



## Players Details

**Batsman :** A Ashish Reddy

**Bowler :** A Ashish Reddy

**Match Result :** no result

**Win by Runs :** 10K

**Win by Wickets : 2533**

**Player of Match :** A Chandila

# Winner

# Chennai Super Kings

## Score Card

over	ball	Total Runs	No Ball Runs	Bye Runs	Leg Bye Runs	Wide Runs	Penalty Runs	Player Dismissed	Dismissal Kind
1	1	1183	9	2	35	127	0		
1	1	0	0	0	0	0	0	AC Gilchrist	lbw
1	1	0	0	0	0	0	0	AC Gilchrist	run out
1	1	0	0	0	0	0	0	AJ Finch	bowled
1	1	0	0	0	0	0	0	AM Rahane	bowled
1	1	0	0	0	0	0	0	AS Yadav	bowled
1	1	0	0	0	0	0	0	BB McCullum	caught
1	1	0	0	0	0	0	0	C Munro	run out
1	1	0	0	0	0	0	0	CH Gayle	caught
Total		235290	749	884	3785	6576	10		



Venue

ACA-VDCA Stadium

Super Over

No

Season

All

Match ID

All

Innings

All

Overs

All

- Batsman
- ☐

A Ashish Reddy
- ☐

A Chandila
- ☐

A Chopra
- ☐

A Choudhary
- ☐

A Dananjaya
- ☐

A Flintoff
- ☐

A Hales
- ☐

A Joseph
- ☐

A Kumble
- ☐

A Mishra
- ☐

A Mithun
- ☐

A Mukund
- ☐

A Nehra
- ☐

A Singh
- ☐

A Symonds
- ☐

A Turner
- ☐

A Uniyal
- ☐

A Zampa

Player Statistics

Player Name :

A Ashish Reddy

Team :

Chennai Super Kings

Matches Played :

756

Innings Played :

5

Player of the Match :

752

Balls Played :

1581

4's :

20K

6's :


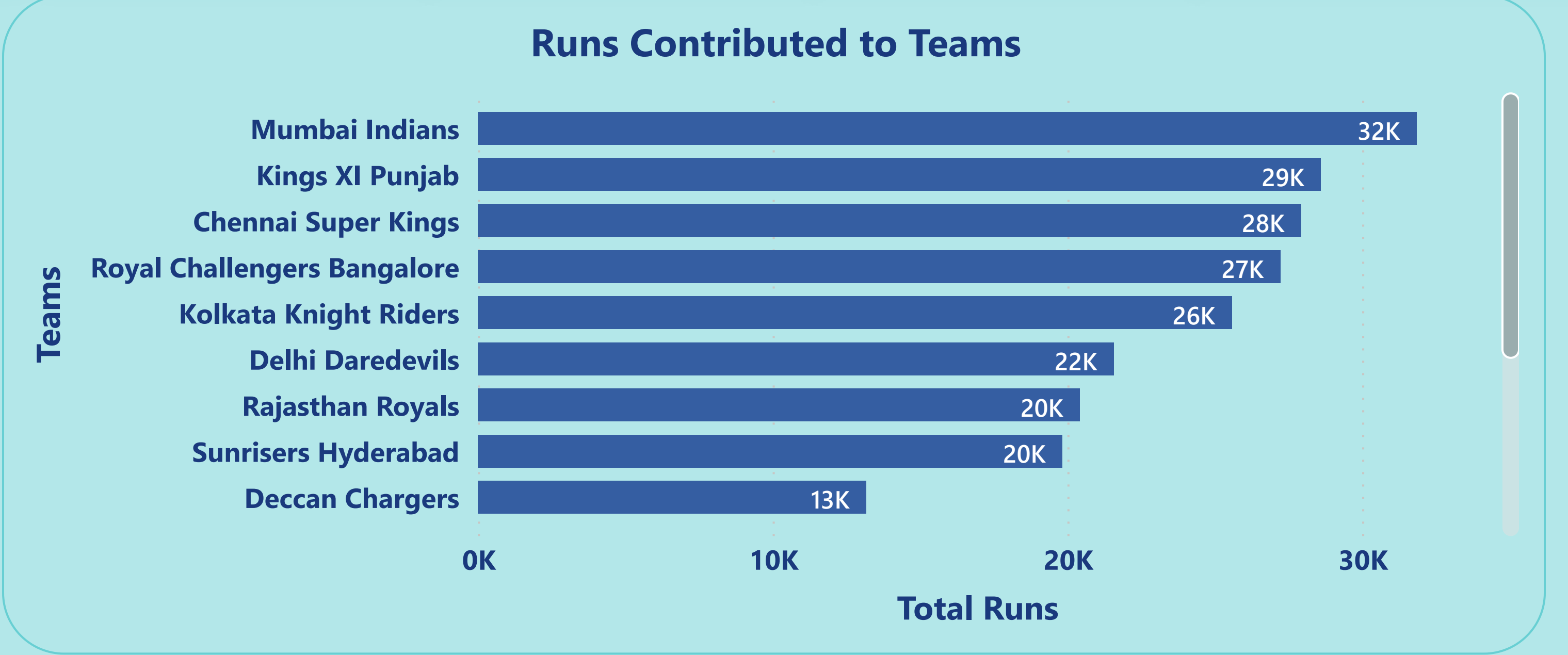
8170

Total Runs :

235K

Average Runs :

1.31





Venue  
ACA-VDCA Stadium

Super Over  
No

Season  
All

Match ID  
All

Innings  
All

Overs  
All

Bowler

- ☐ A Ashish Reddy
- ☐ A Chandila
- ☐ A Choudhary
- ☐ A Dananjaya
- ☐ A Flintoff
- ☐ A Joseph
- ☐ A Kumble
- ☐ A Mishra
- ☐ A Mithun
- ☐ A Nehra
- ☐ A Nel
- ☐ A Roy
- ☐ A Singh
- ☐ A Symonds
- ☐ A Uniyal
- ☐ A Zampa
- ☐ AA Chavan
- ☐ AA Jhunjunwala

Player Statistics

Player Name : A Ashish Reddy

Team : Chennai Super Kings

Matches Played : 756

Innings Played : 5

Player of the Match : 752

Wickets : 1581

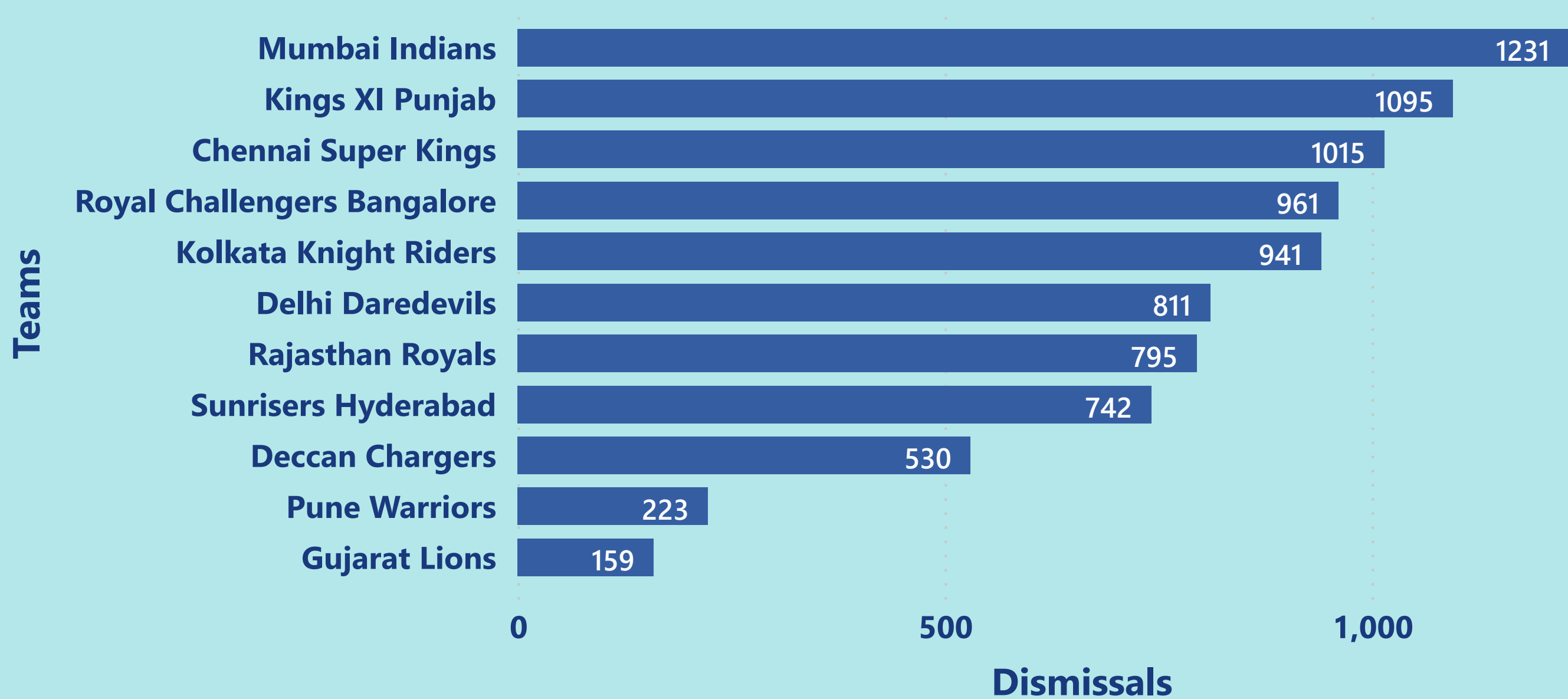
Stumped : 278

Caught : 5348

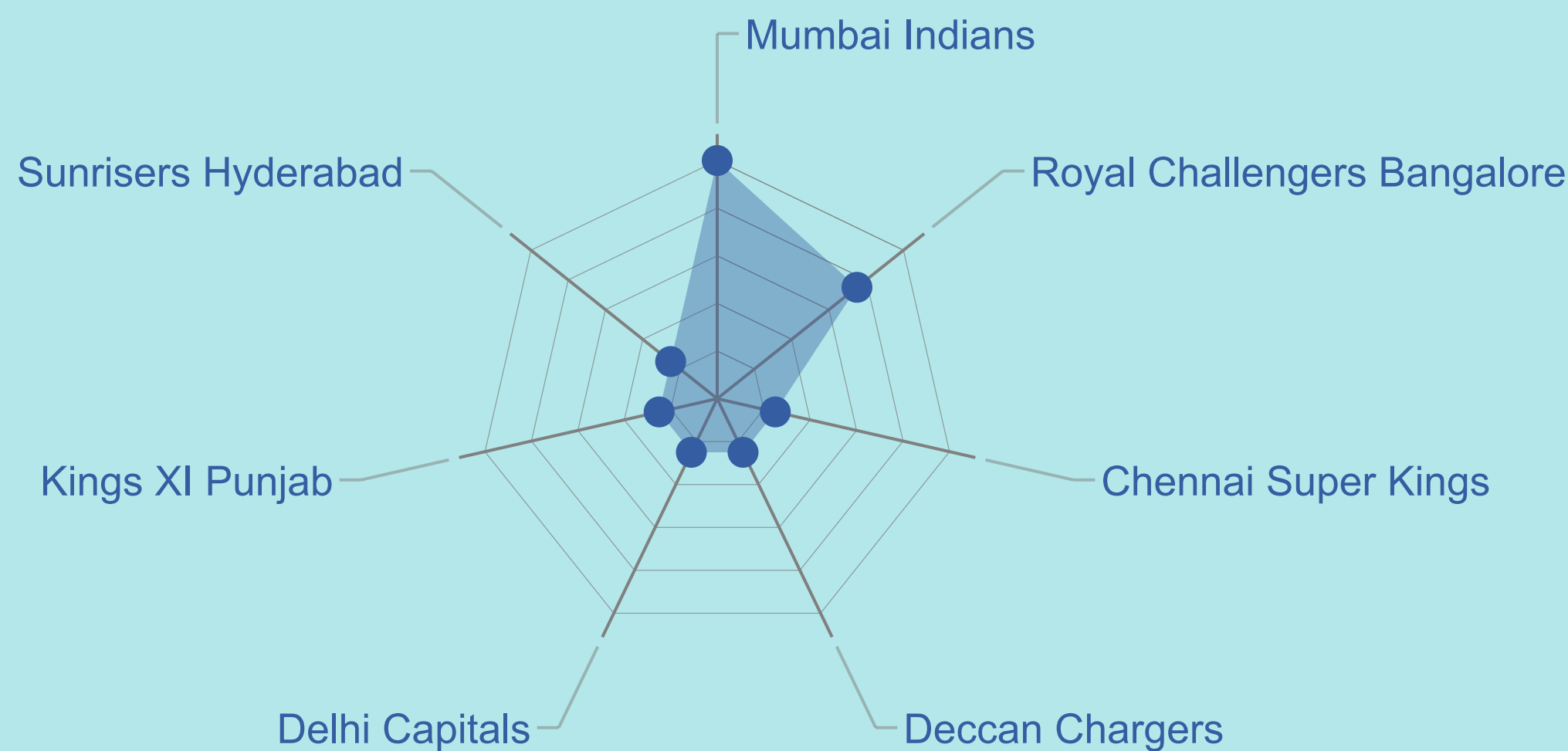
Hurt : 12

Obstructing the field : 2

Dismissals Contributed to Teams



Retired Hurt by Teams





# Analysis

## INDIAN PREMIER LEAGUE

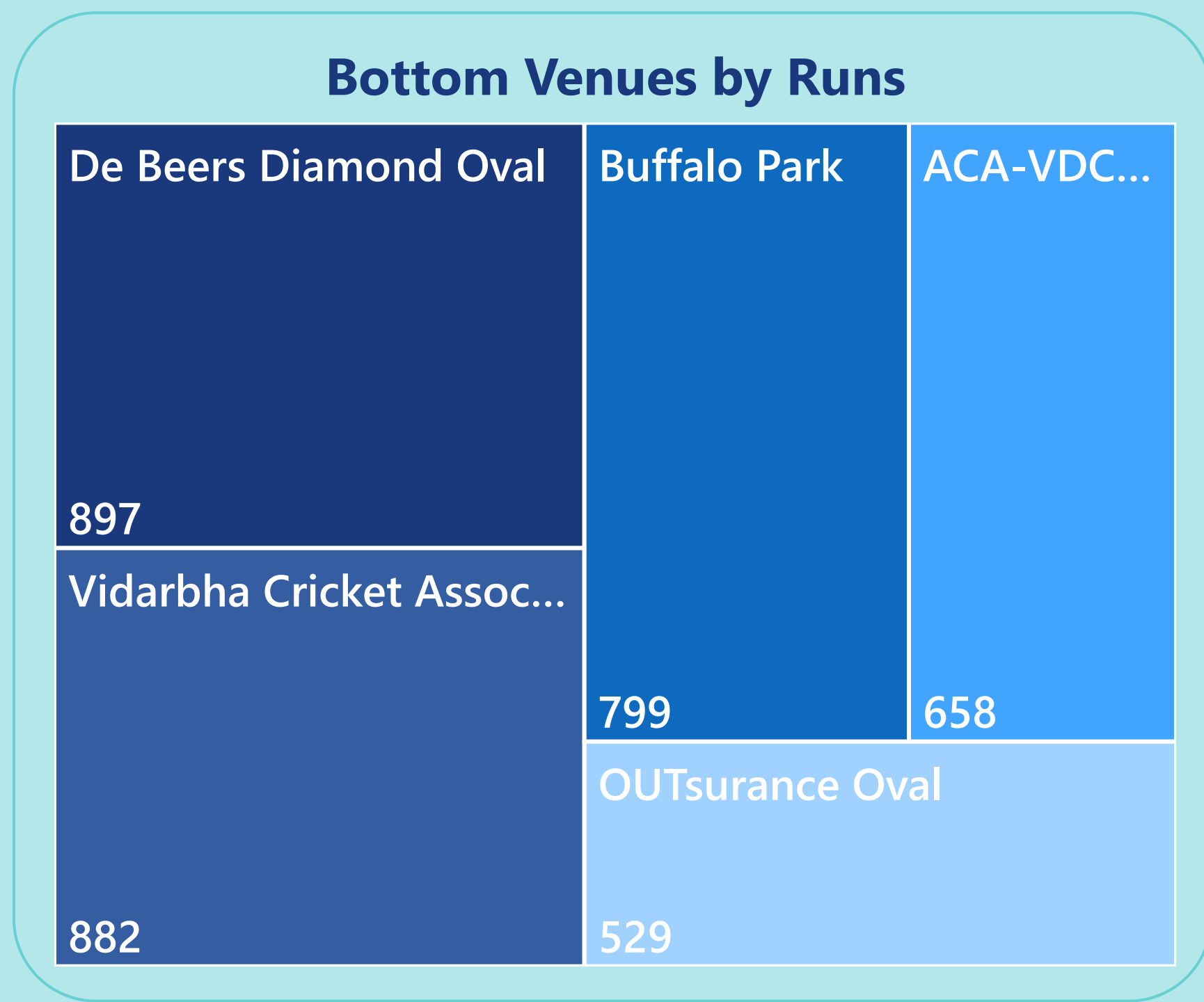
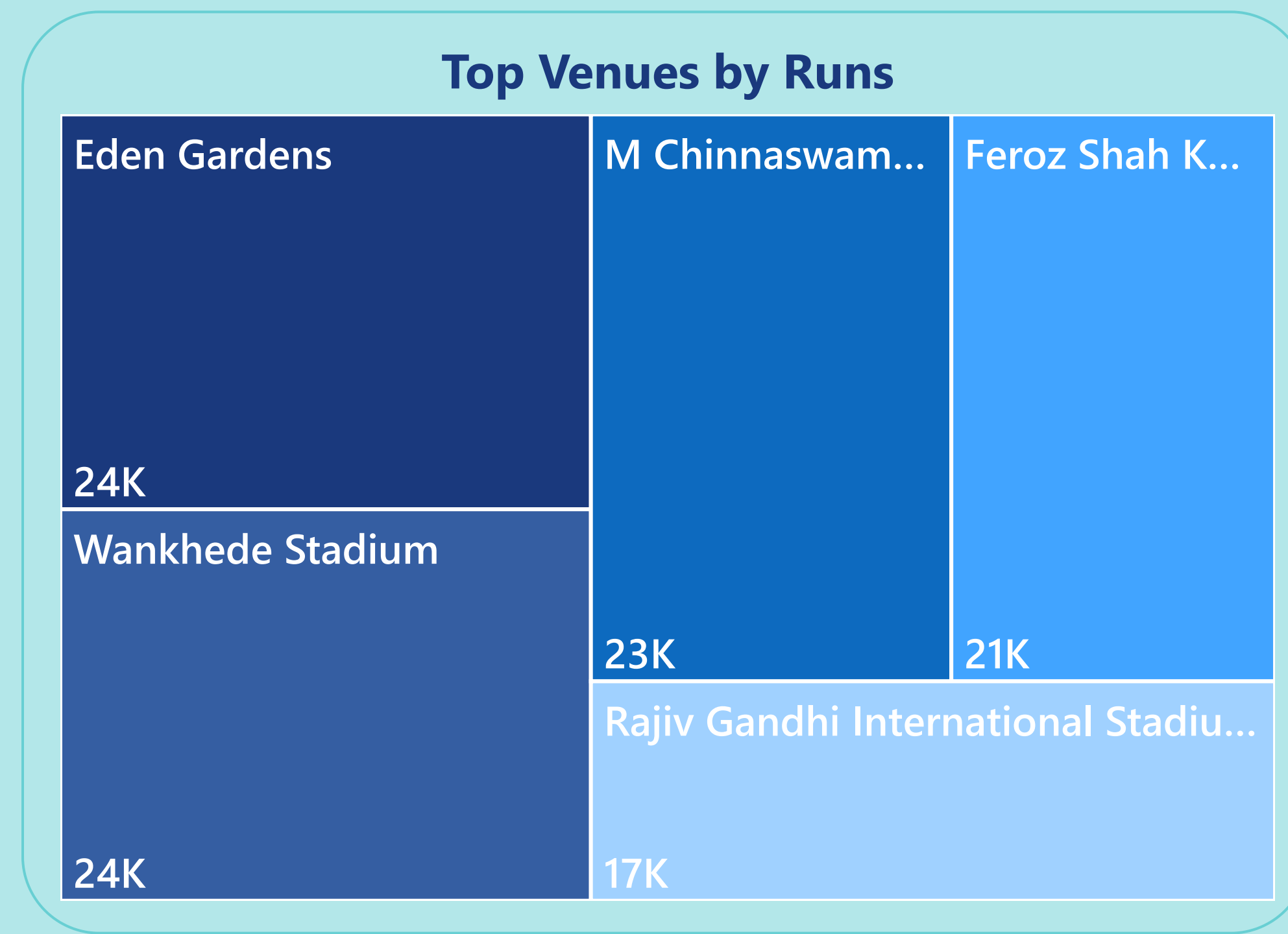
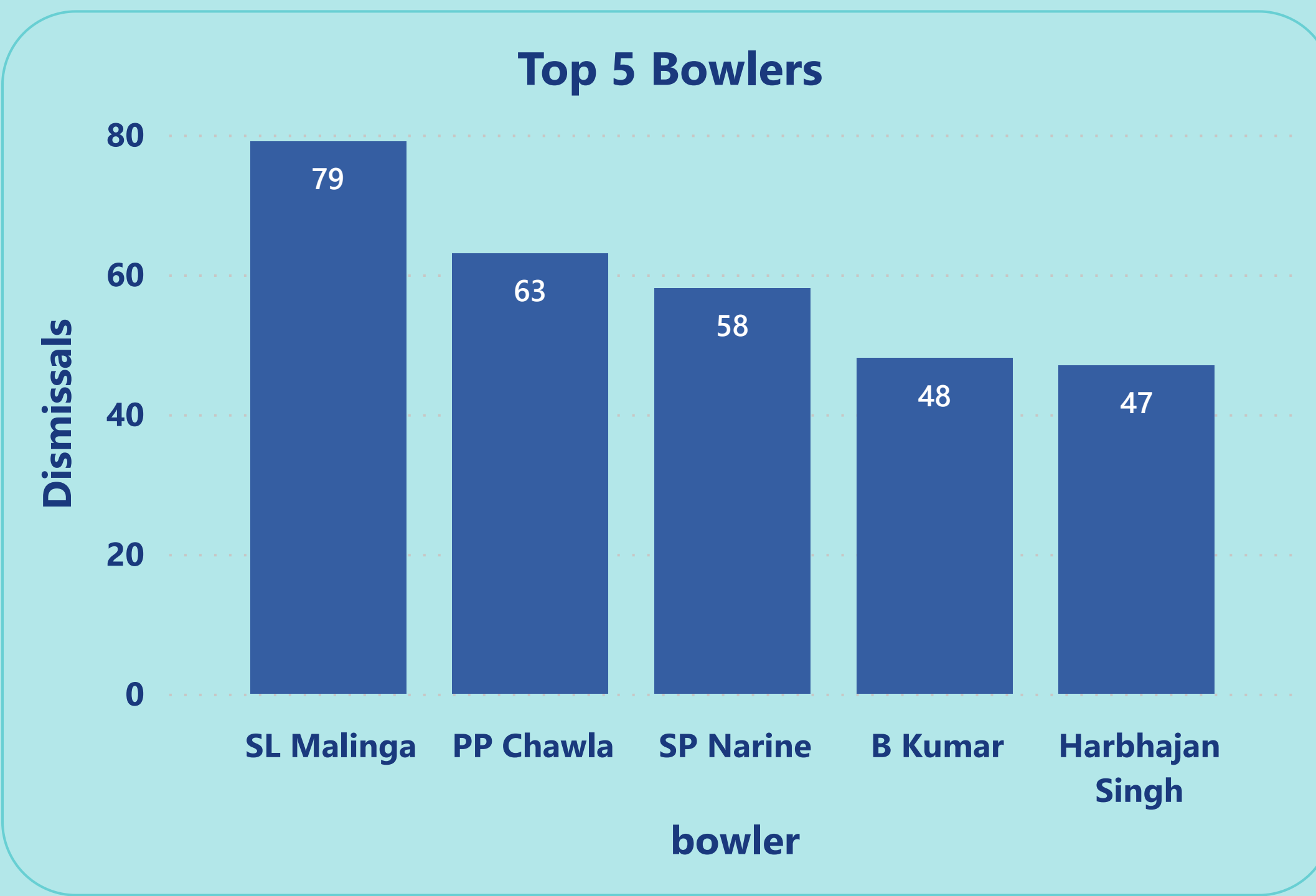
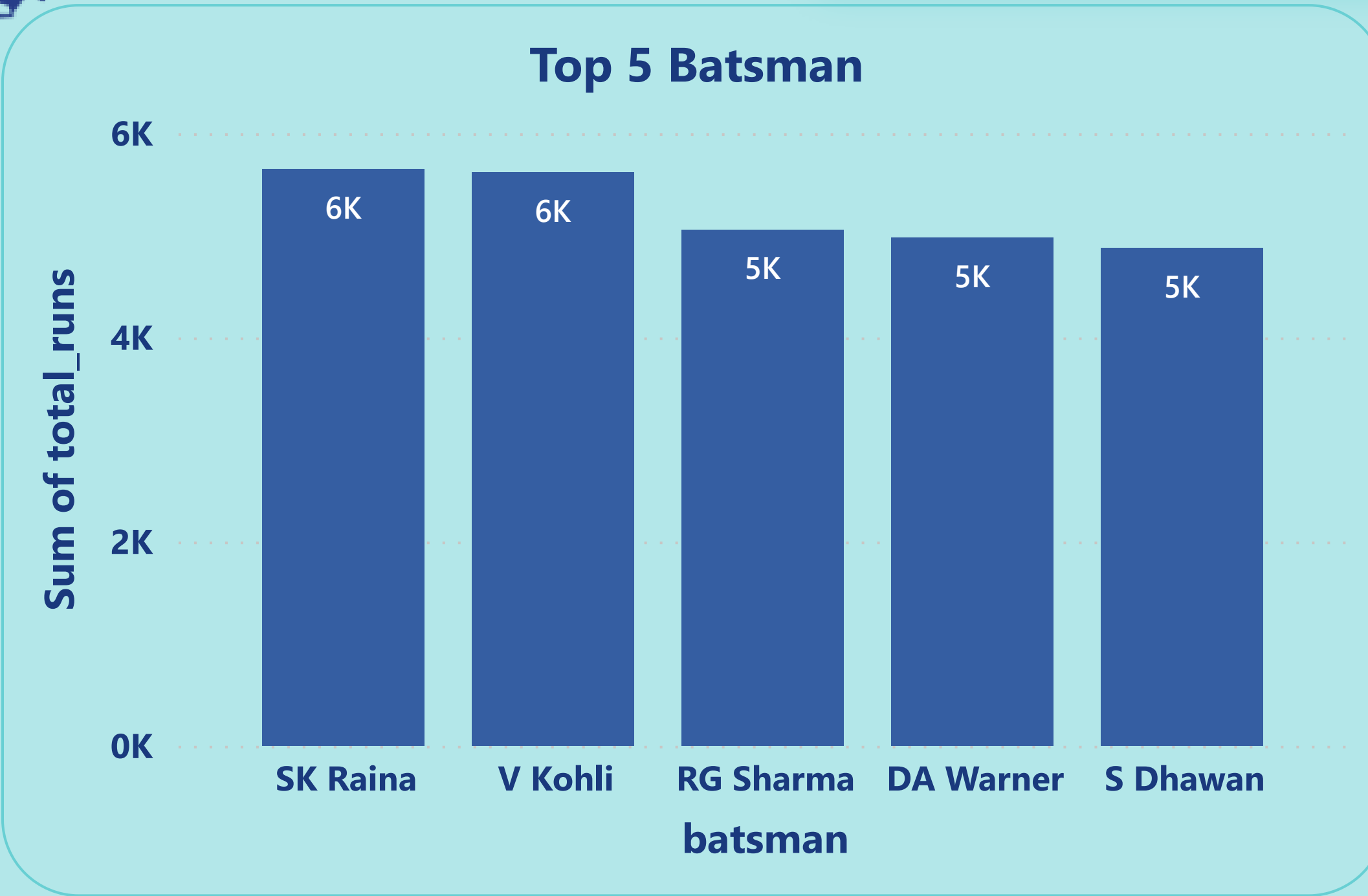
Venue  
ACA-VDCA Stadium

Season  
All

Match ID  
All

Innings  
All

Overs  
All







## Insights

- . Players are more focusing on the **Bye runs** and then **Wide runs** followed by **Leg Bye runs**.
- . More runs are contributed by the team **Mumbai Indians** and then **Kings IX Punjab** followed by **Chennai Super Kings**.
- . All teams had recorded equal number of **Hit wicket** type **dismissals** in the entire data.
- . **More dismissals** are contributed by the team **Mumbai Indians** and then **Kings IX Punjab** followed by **Chennai Super Kings**.
- . **Mumbai Indians, Royal challengers bangalore** and **Sunrisers Hyderabad** had got **hurt** in the most than remaining.
- . **Sk Raina** is the **most scored batsman** followed by **V Kohli, RG Sharma, DA Warner** and **S Dhawan**.
- . **SL Malinga** is the **bowler** who had made **most dismissals** followed by **PP Chawla, SP Naraine, B Kumar** and **Harbajan Singh**.
- . **Edan Gardens** was the **venue** which was suitable for **good play** and with **predicable weather and pitch conditions**. Whereas **OUTsurance Oval** was with the **unpredictable pitch and climatic conditions**.
- . From this insights the **Advertisers** and **Companies** can choose players who are the best fit for the role of **product ambassador** because of their fan base and performance.