



Mobile Phone Sales Analysis (2018-2021)

Let's Go 🖱️

Sales

127M

Inventory Cost

83M

Profit

44M

Margin%

35%

Quantity

152K

Operators

5

Brands

6

Distributors

6



Mobile Phone Sales Analysis(2018-2021)

Sales Analysis

Trends

Country

All

Year

All

Quarter

All

Sales

127M

Inventory Cost

83M

Profit

44M

Margin%

35%

Quantity

152K

Operators

5

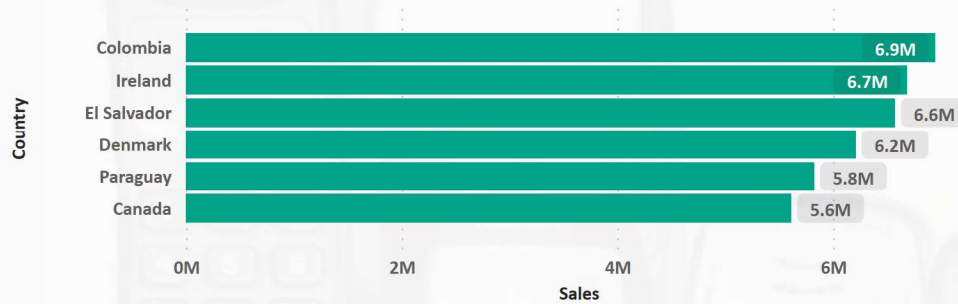
Brands

6

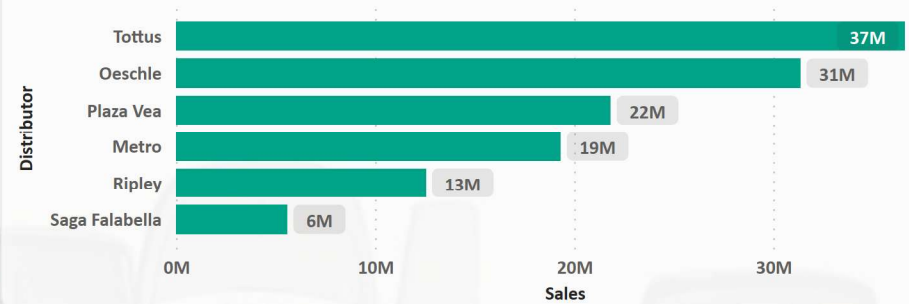
Distributors

6

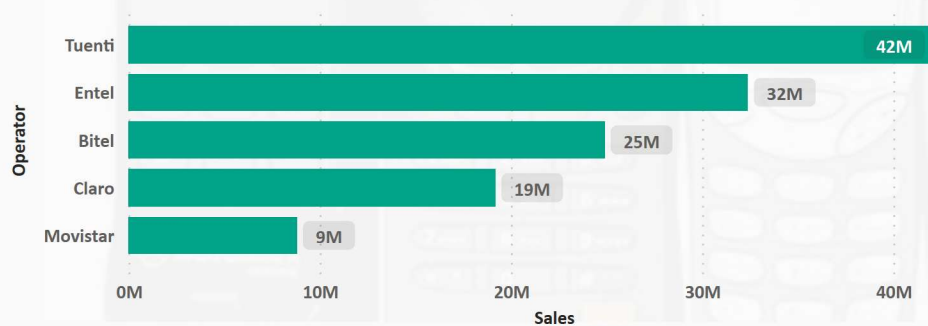
Sales by Country



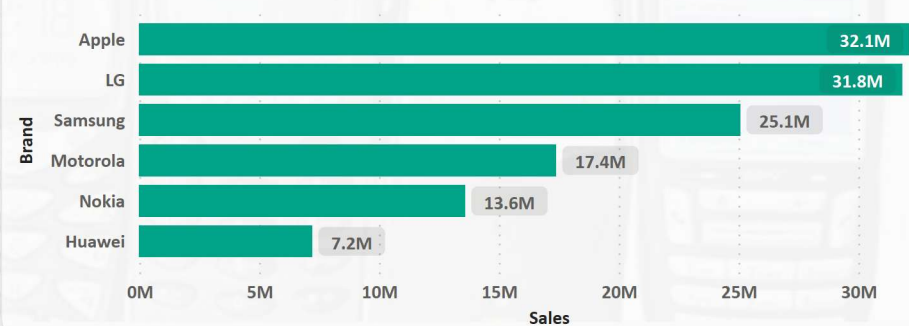
Sales by Distributor



Sales by Operator



Sales by Brand





Mobile Phone Sales Analysis(2018-2021)

Sales Analysis

Trends

Country

All

Year

All

Quarter

All

Sales

127M

Inventory Cost

83M

Profit

44M

Margin%

35%

Quantity

152K

Operators

5

Brands

6

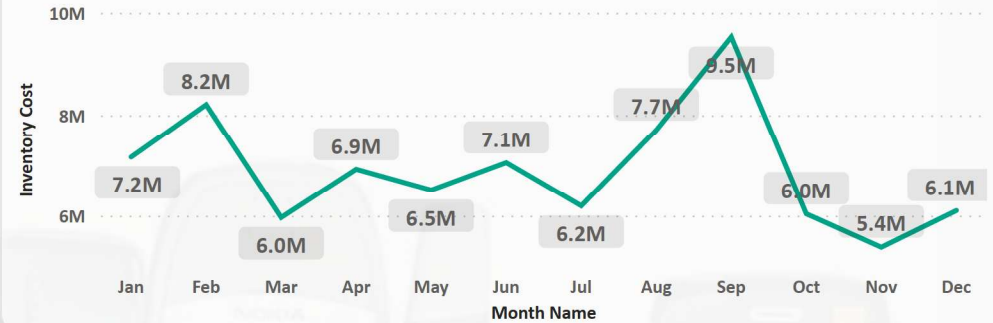
Distributors

6

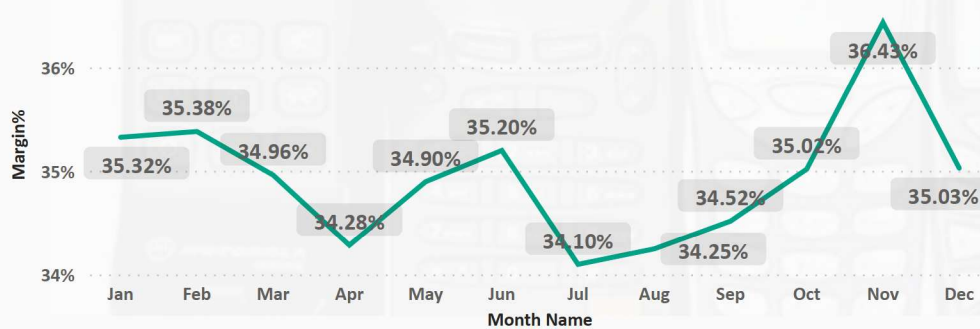
Sales by Month



Inventory Cost by Month



Margin% by Month



Sales by Year

