



# Insights for Telangana Government Tourism Department

Total  
Districts

33

Total  
Population

43M

Avg  
Visitors Per  
Year

368M

Avg  
Domestic  
Visitors

11M

Avg  
Foreign  
Visitors

32K

Enter



# Insights for Telangana Government Tourism Department

Year

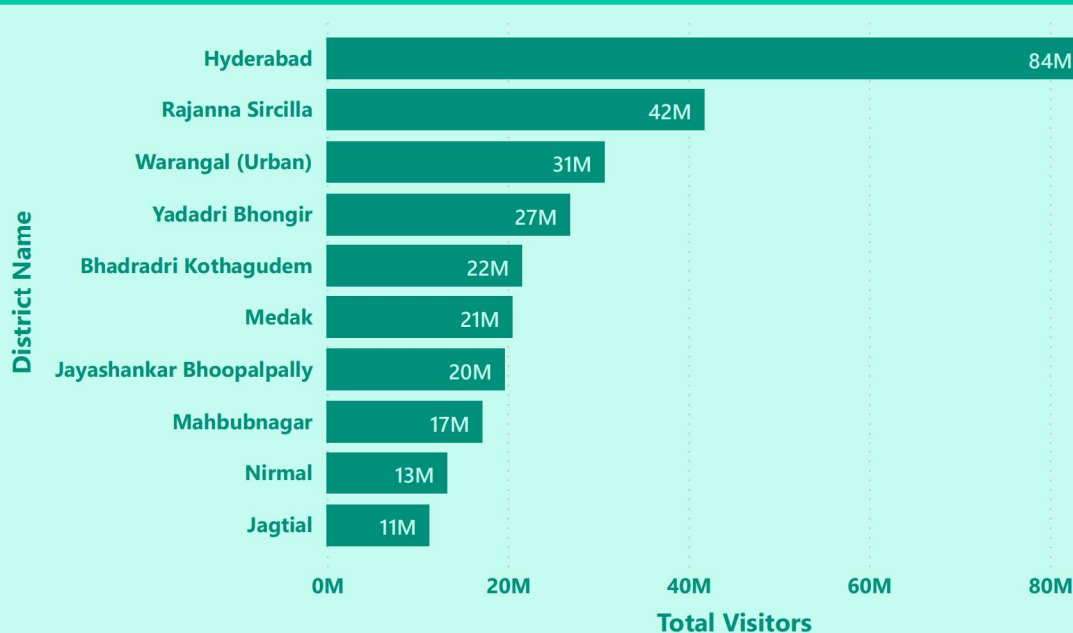
All

Total  
Visitors  
368M

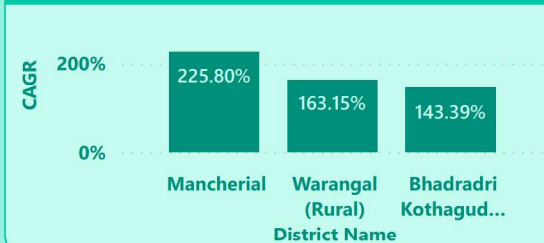
Domestic  
Visitors  
367M

Foreign  
Visitors  
1M

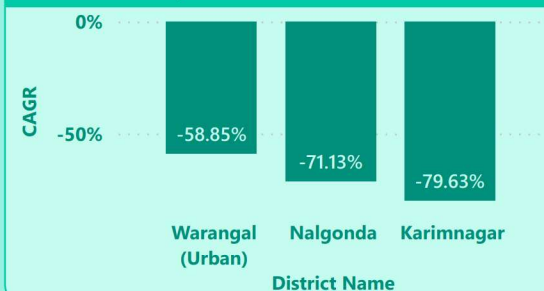
Top 10 Districts Domestic Visitors



Top 3 Districts CAGR



Top 3 Districts CAGR



- From the above graph we can say that Hyderabad was the most visited district in telangana followed by Rajanna Sircilla, Warangal (Urban), Yadadri Bhongir, Bhadradi Kothagudem. We can observe that as per CAGR Mancherla, Warangal(Rural) and Bhadradi Kothagudem are performing well. We need to take care of Warangal (Urban), Nalgonda and Karimnagar because they are on the bottom and we need to take care of the infrastructure and improve facilities such as transportation, lodging and boarding etc., and need to get the taxes properly.



# Insights for Telangana Government Tourism Department

Year

All

Total  
Visitors

84.9M

Domestic  
Visitors

83.9M

Foreign  
Visitors

1M

Peak and Low seasons months in Hyderabad



- From the above graph we can say that June, December and October are the Peak seasons and February, March and September are the Low seasons of Hyderabad. Because June(Summer,Bonalu) and December(Winter) are vacation seasons, October(Dussehra) and January(Pongal/Sankranthi) are festival seasons.



# Insights for Telangana Government Tourism Department

Year

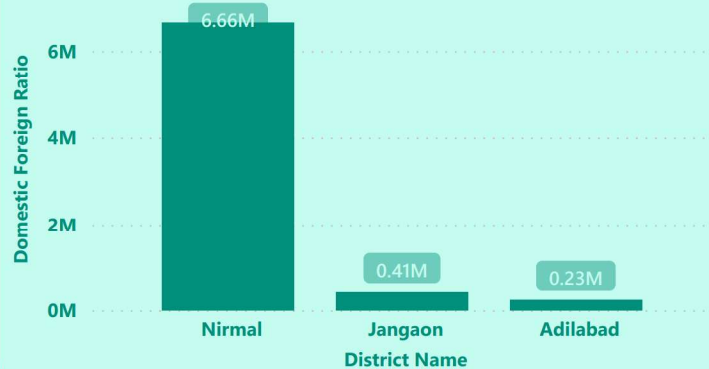
All

Total  
Visitors  
368M

Domestic  
Visitors  
367M

Foreign  
Visitors  
1M

### Top 3 Districts With High D/F Ratio

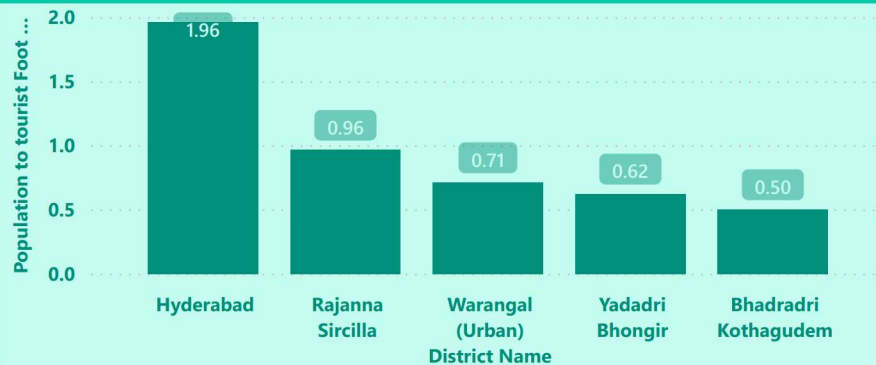


### Bottom 3 Districts With High D/F Ratio

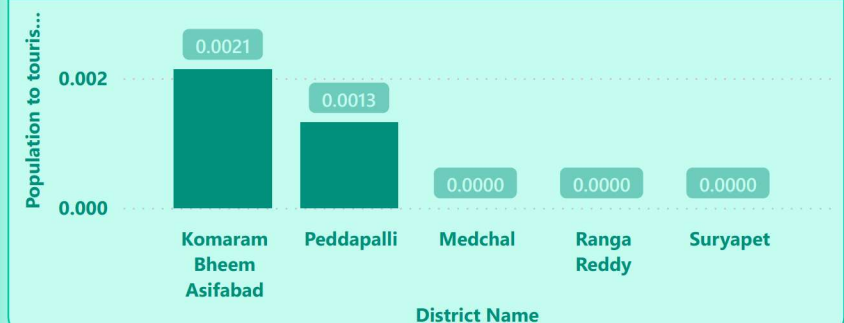
District Name	Domestic Foreign Ratio
Bhadradi Kothagudem	0.00
Jagtial	0.00
Kamareddy	0.00
Karimnagar	0.00
Khammam	0.00
Komaram Bheem Asifabad	0.00
Mahabubabad	0.00
Medak	0.00
Medchal	0.00
Total	0.00

- We can observe that 20 districts are at the bottom with low D/F ratio (Check in reference page for better understanding).
- To increase foreign visitors for this place we need to advertise about the tourist places and their importance along with that we need to increase minimum needs like lodging, boarding and transportation etc.,.
- Same measures to be taken to improve tourist foot fall ratio.

### Top 5 Population to tourist Foot Fall Ratio by District Name



### Bottom 5 Population to tourist Foot Fall Ratio by District Name







# Insights for Telangana Government Tourism Department

Year

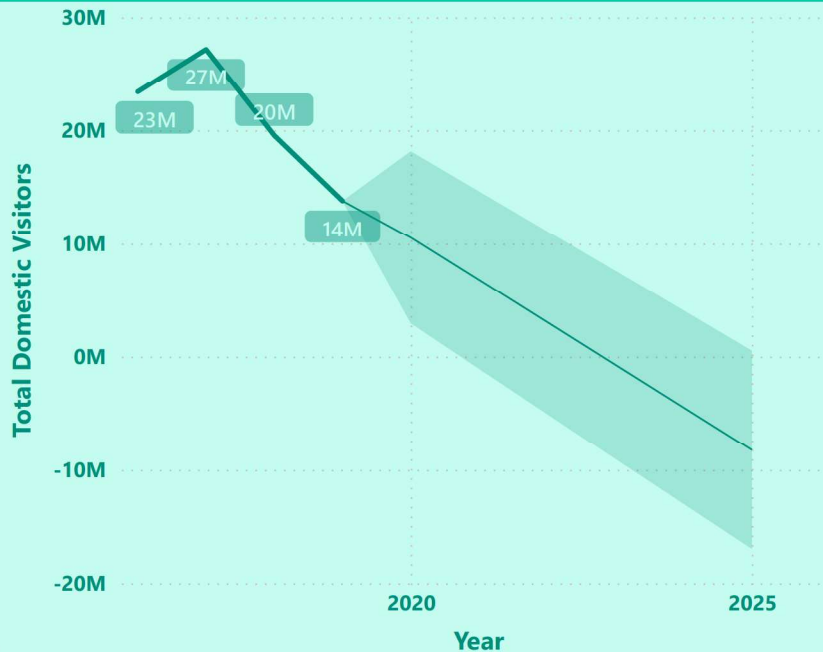
All

Total  
Visitors  
**368M**

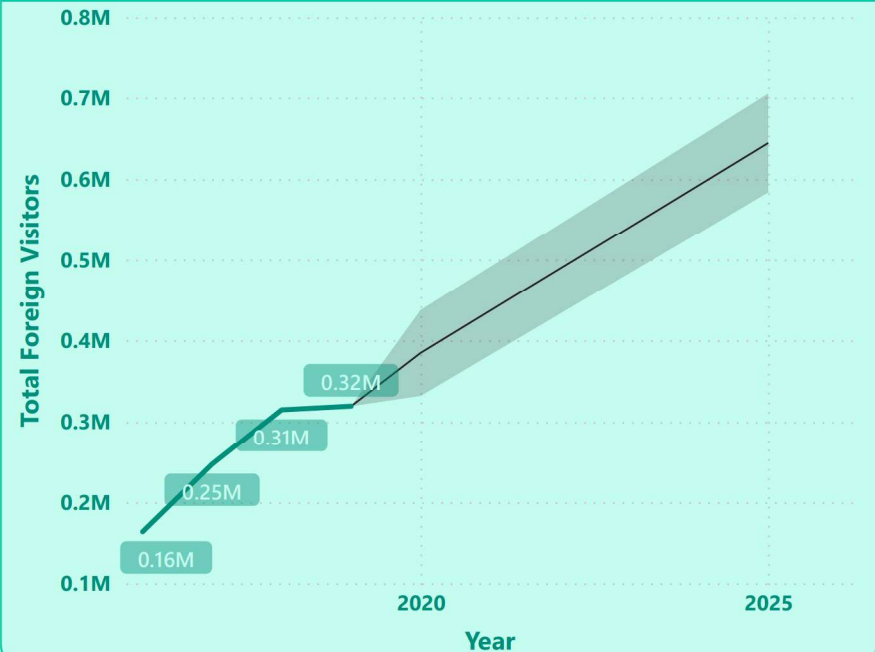
Domestic  
Visitors  
**367M**

Foreign  
Visitors  
**1M**

Total Domestic Visitors of Hyderabad(Projected)



Total Foreign Visitors of Hyderabad(Projected)



- We can observe that there is a drastic fall in the forecast from 2019 -2025 so in order to improve that we need to improve the infrastructure and all the needed facilities for the tourists. We need to regulate the terms and conditions to increase foreign visitors.



# Insights for Telangana Government Tourism Department

Year

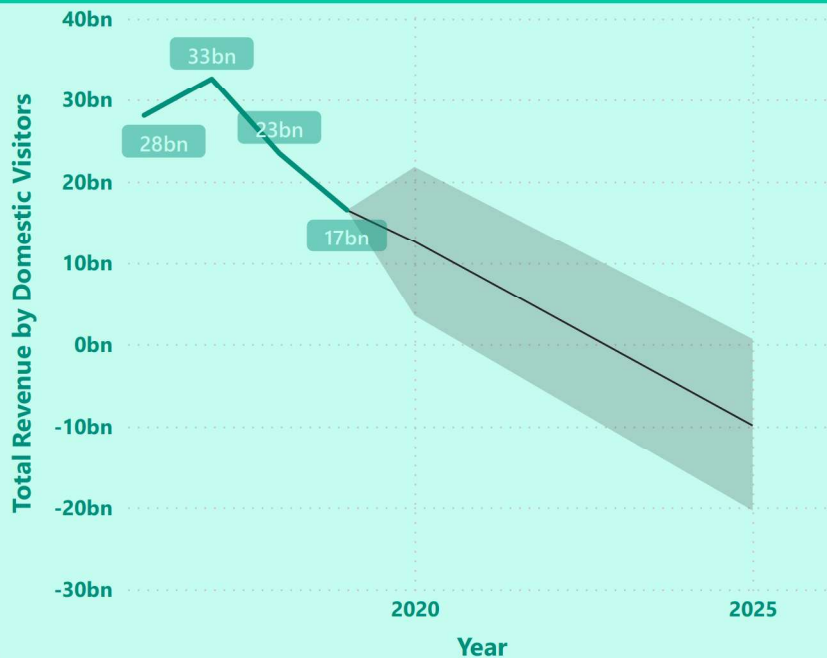
All

Total  
Visitors  
**368M**

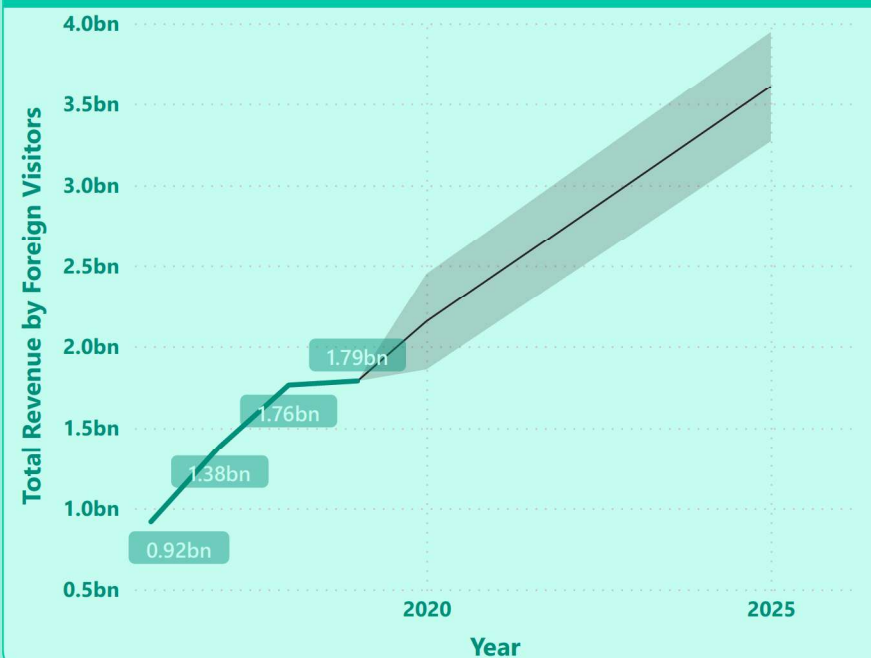
Domestic  
Visitors  
**367M**

Foreign  
Visitors  
**1M**

Total Revenue by Domestic Visitors of Hyderabad(Projected)



Total Revenue by Foreign Visitors of Hyderabad(Projected)



- We can observe that there is a drastic fall in the forecast from 2019 - 2025 so in order to improve that we need to improve the infrastructure and all the needed facilities for the tourists and to improve the revenue we need to increase the tax and charges every year drastically. We need to regulate the terms and conditions to increase foreign visitors



# Insights for Telangana Government Tourism Department

Year

All

Total  
Visitors  
368M

Domestic  
Visitors  
367M

Foreign  
Visitors  
1M

## Domestic Visitors District Wise

District Name	Total Visitors
Hyderabad	83900960
Rajanna Sircilla	41763276
Warangal (Urban)	30726603
Yadadri Bhongir	26893080
Bhadradi Kothagudem	21600962
Medak	20542639
Jayashankar Bhoopalpally	19632865
Mahbubnagar	17180118
Nirmal	13315796
Jagtial	11303514
Kamareddy	10426283
Sangareddy	10426283
Karimnagar	9462383
Khammam	9378315
Nagarkurnool	7424355
Adilabad	7321575
Jogulamba Gadwal	6813340
Nalgonda	6401933
Siddipet	5775285
Mulugu	1819800
Wanaparthi	890078
Mancherial	867242
Jangaon	826280
Warangal (Rural)	819162
<b>Total</b>	<b>366884079</b>

## Foreign visitors District Wise

District Name	Total Foreign Visitors
Hyderabad	1,044,898.00
Warangal (Urban)	8,821.00
Mahbubnagar	2,282.00
Jayashankar Bhoopalpally	1,252.00
Jogulamba Gadwal	945.00
Nagarkurnool	761.00
Mulugu	575.00
Warangal (Rural)	306.00
Adilabad	32.00
Mancherial	10.00
Narayanpet	5.00
Nizamabad	5.00
Vikarabad	5.00
Jangaon	2.00
Nirmal	2.00
Bhadradi Kothagudem	0.00
Jagtial	0.00
Kamareddy	0.00
Karimnagar	0.00
Khammam	0.00
Komaram Bheem Asifabad	0.00
Mahabubabad	0.00
Medak	0.00
Medchal	0.00
<b>Total</b>	<b>1,059,901.00</b>

- From the data we can say that Hyderabad was the most visited district in telangana followed by Rajanna Sircilla, Warangal (Urban).