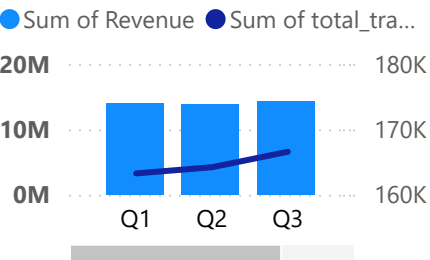


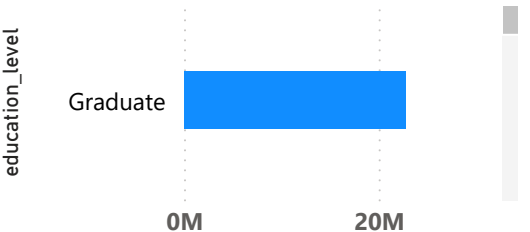
week_num2	Previous_week_Reveneue	Current_week_Reveneue	wow_revenue
53	9,33,134.43	12,01,600.58	28.8%
52	10,70,439.10	9,33,134.43	-12.8%
51	10,26,549.11	10,70,439.10	4.3%
50	9,80,152.37	10,26,549.11	4.7%
49	10,08,776.60	9,80,152.37	-2.8%
48	10,47,120.33	10,08,776.60	-3.7%
47	10,78,915.24	10,47,120.33	-2.9%
46	10,94,926.59	10,78,915.24	-1.5%
45	10,63,063.37	10,94,926.59	3.0%
44	9,34,631.07	10,63,063.37	13.7%
Total	9,33,134.43	12,01,600.58	28.8%

Credit Card Transaction Report

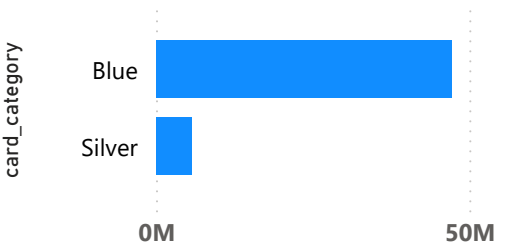
Sum of Revenue and Sum of total_trans_ct by qtr



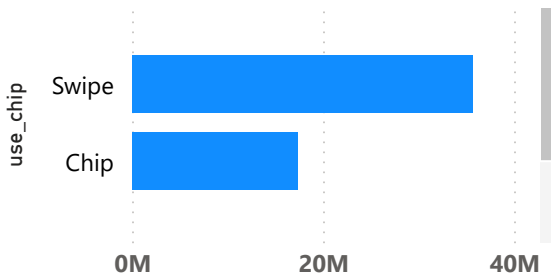
Sum of Revenue by education_level



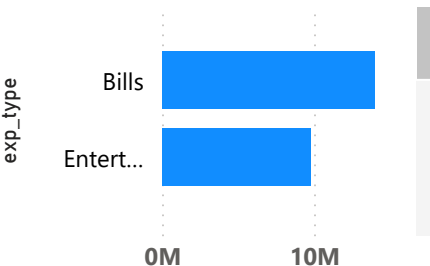
Sum of Revenue by card_category



Sum of Revenue by use_chip



Sum of Revenue by exp_type



week_start_date

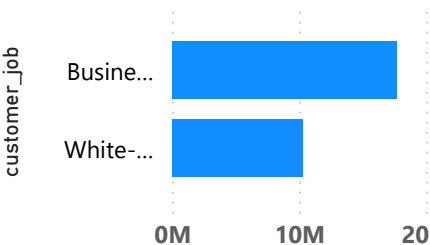
All

Average of client_num by IncomeGroup



card_category	Sum of Revenue	Sum of total_trans_amt	Sum of interest_earned
Blue	47188612	37840749	66,14,172.62
Silver	5659109	4647596	8,21,922.98
Gold	2533682	2091362	3,84,755.16
Platinum	1135608	953314	1,61,629.05
Total	56517011	45533021	79,82,479.81

Sum of Revenue by customer_job



Average of client_num by qtr



Average of client_num by gender



Average of client_num by card_category



46M

Sum of total trans amt

667K

Sum of total trans ct

7.98M

Sum of interest_earn...

57M

Sum of Revenue

CREDIT CARD CUSTOMER REPORT

Sum of Revenue by AgeGroup and gender

20-30

Sum of Revenue by customer_job and gender

Retir...

Sum of Revenue by education_level and gender

Doct...

Sum of Revenue by state_cd and gender

TX

Sum of Revenue by gender

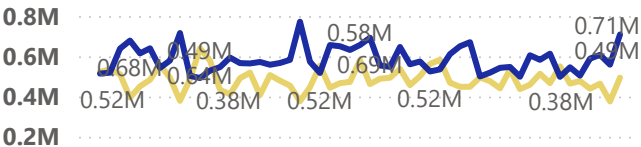
M

31M

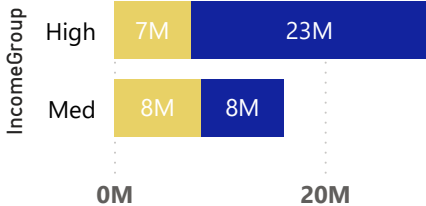
F

26M

Sum of Revenue by Year, Month, Day and gender



Sum of Revenue by IncomeGroup and gender



week_start_date

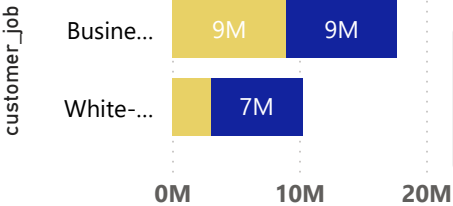
All

Average of client_num by IncomeGroup



Sum of income	customer_job	Sum of interest_earned	Sum of Revenue
73516911	Blue-collar	9,67,751.42	7040606
190350431	Businessman	25,84,604.01	17697472
90834727	Govt	11,82,230.84	8335534
49619308	Retirees	6,41,692.22	4617448
587599783		79,82,479.81	56517011

Sum of Revenue by customer_job and gender



Average of client_num by qtr



Average of client_num by gender



Average of client_num by card_category



588M

Sum of income

3.19

Average of cust satis...

7.98M

Sum of interest_earn...

57M

Sum of Revenue