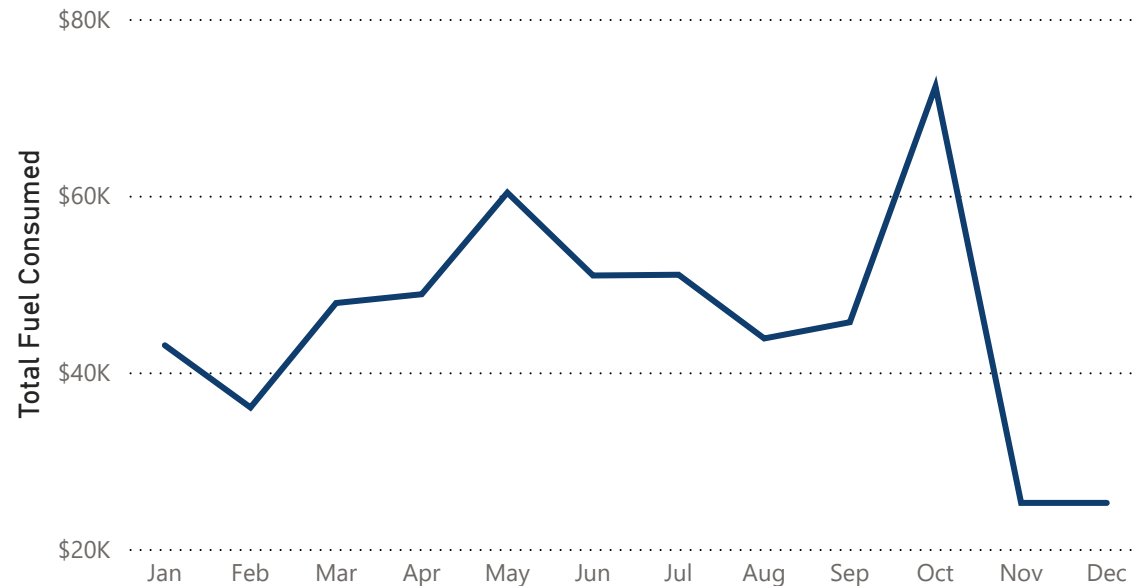


Fleet Management Dashboard

[Go To Revenue Insights](#)[Truck Type Filter](#)**189****Total Drive****166K****Total Liters Consumed****722K****Total Km Traveled**

Total Fuel Consumed

Total Fuel Consumed

**1.63M****Total Fixed Cost****\$550K****Total Fuel Consumed****\$171K****Total Maintenance Cost**

Driver	Km Traveled	Liters Consumed	Fuel Consumed	Fixed Cost	Maintenance Cost
Amman Vega	66,977	20,809	\$69,274	142,715.53	\$14,466
Arslan Cooley	41,685	8,067	\$27,294	111,319.88	\$9,478
Efan Archer	36,998	6,228	\$19,740	74,507.50	\$11,133
Gino Boone	7,637	2,040	\$6,627	19,990.73	\$3,841
Idris Alston	38,884	9,509	\$32,075	64,022.18	\$3,421
Karol Woods	7,073	1,763	\$5,749	18,515.80	\$4,931
Kenny Todd	17,604	3,559	\$12,203	68,839.53	\$3,141
Kenzie Macdonald	27,457	8,003	\$25,388	71,905.32	\$9,709
Kiah O'Connor	25,375	4,983	\$16,381	48,289.99	\$3,949
Maheen Nicholls	68,607	16,694	\$57,044	119,825.11	\$9,340
Marcel Wormald	30,389	5,499	\$18,220	46,302.16	\$4,538
Montell Winters	31,924	6,652	\$21,601	70,859.65	\$10,969
No Driver	58,834	15,089	\$46,830	229,952.43	\$33,310
Nora Kerr	21,970	3,849	\$13,227	70,189.52	\$5,005
Ridwan Greaves	68,734	19,928	\$64,908	142,382.66	\$16,626
Riyad Harris	14,331	2,429	\$8,409	28,105.25	\$1,985
Stevie Schofield	55,511	9,723	\$34,194	123,907.28	\$10,452
Tierney Reynolds	19,657	4,303	\$14,681	33,740.67	\$2,498
Ubaid Key	15,399	3,893	\$13,224	34,489.25	\$4,832
Yasin Buck	66,568	13,019	\$43,353	113,518.02	\$7,678


Fleet Management Dashboard

[Go To Driver Insights](#)[Truck Type Filter](#)


\$484.53M
91%
VS Prev. YR
Total Revenue

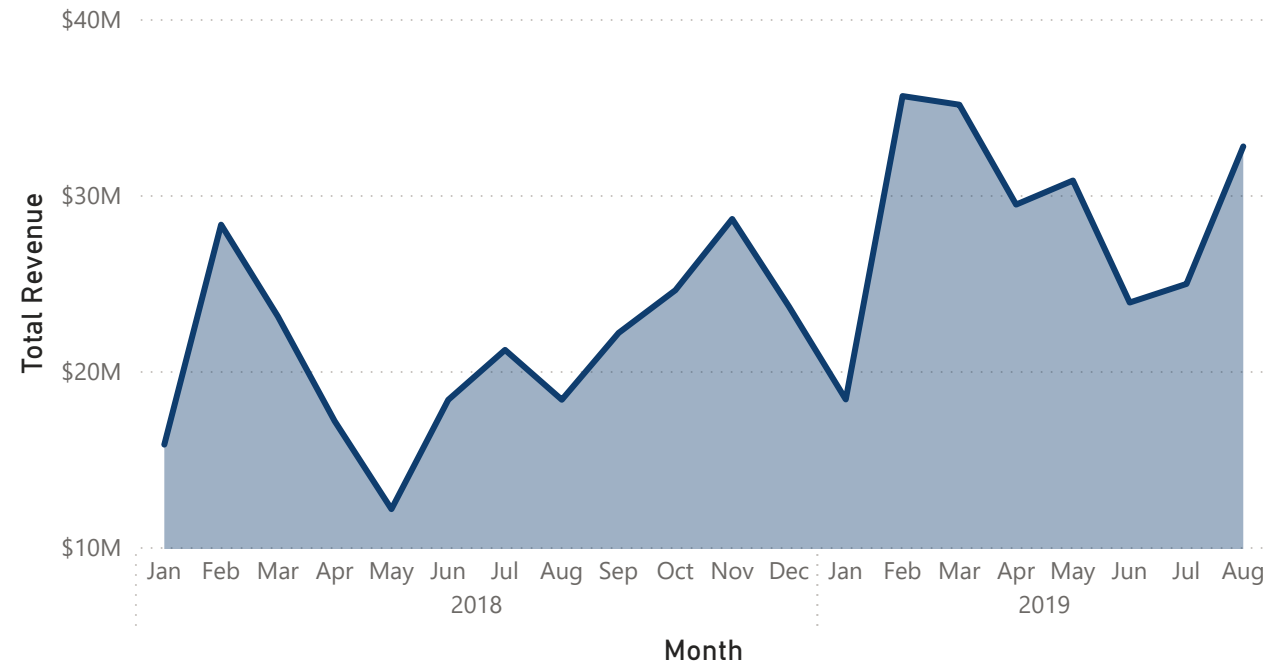

12bn
82%
VS Prev. YR
Total Goods Value


92K
93%
VS Prev. YR
Total Deliver Orders

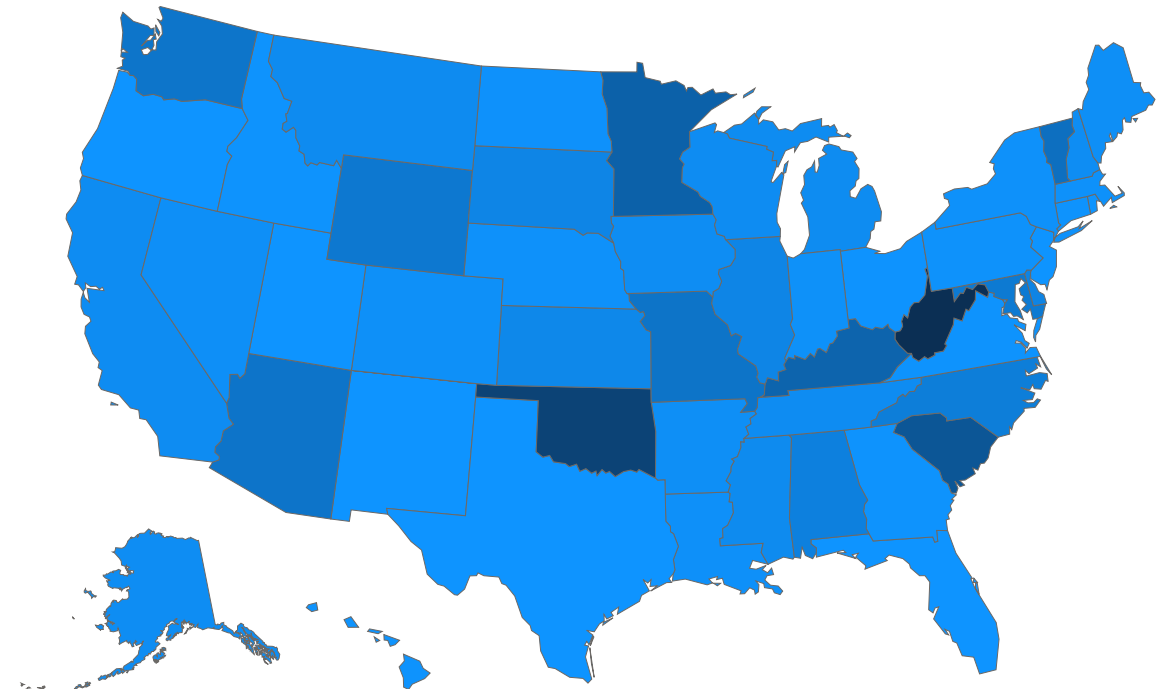

447M
68%
VS Prev. YR
Total Weight (cubic)



664K
71%
VS Prev. YR
Total Weight (tons)

Total Revenue by Year and Month

[View Revenue by cities](#)

Total Revenue By Cities




90K
98%
% Of Repeated Customers
Customers with Multiple Orders


1,783
2%
% Of One Time Customers
Customers with One Orders

Amman Vega



Total Drives

189



Avg Fuel Efficiency

4.35



Driver Avg Speed

3.82K



Fuel Cost Per KM

\$0.76



Total Fuel used per KM

0.23