

Vehicle Registration Documents and E-Stamps

48,69,963

Total documents registered

\$2,95,229M

Revenue from documents registered

29,25,071

Total E-Stamps

\$2,20,682M

Revenue from E-Stamps

YEAR

All

QUARTER

Multiple selections

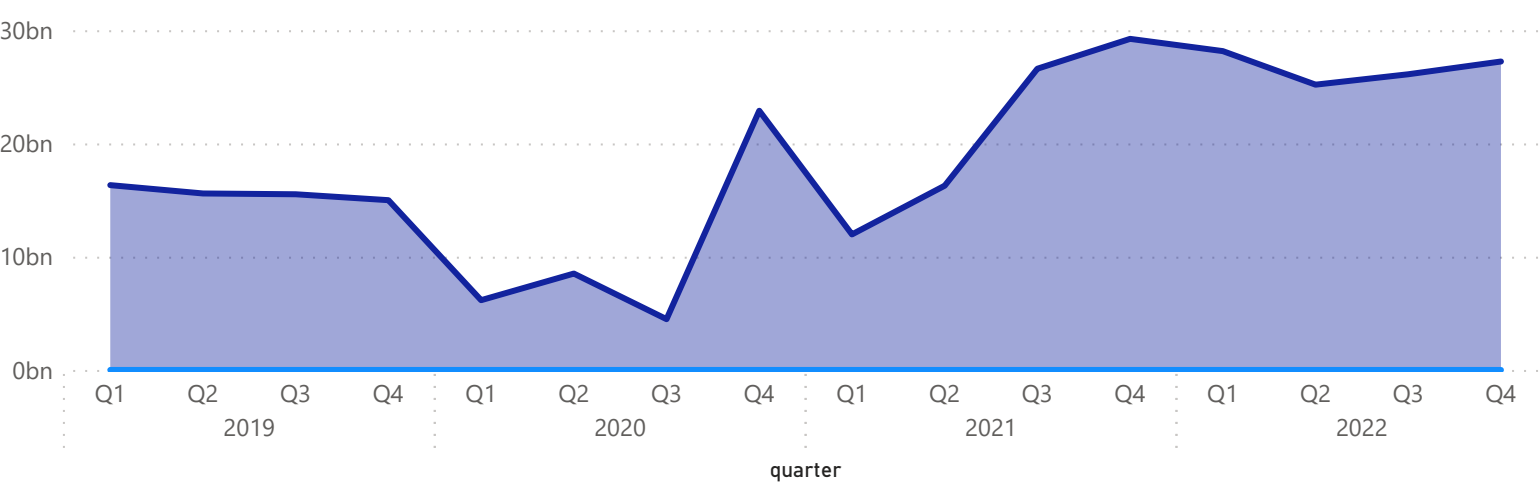
Registration

district	Total Documents	Revenue from Documents
Rangareddy	9,19,064	\$1,08,19,86,82,809
Medchal_Malkajgiri	5,75,722	\$64,07,13,82,839
Hyderabad	2,15,770	\$38,39,67,43,983
Sangareddy	2,90,694	\$22,02,45,02,771
Hanumakonda	1,89,652	\$7,92,74,94,100

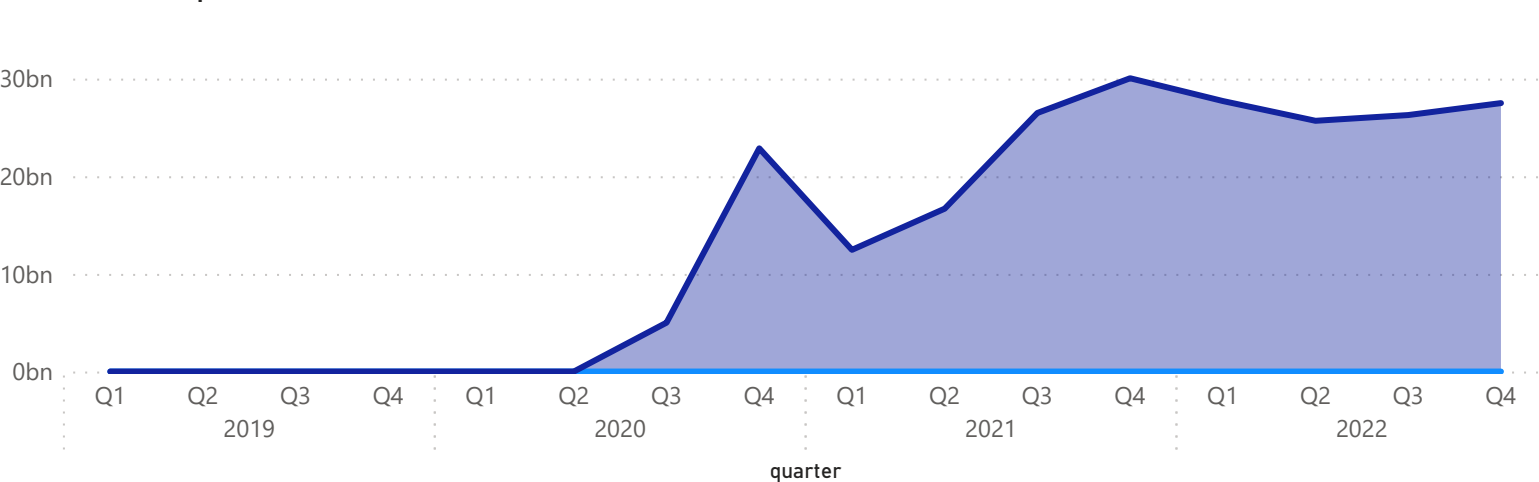
E-Stamps

district	Total E-Stamps	Revenue from E-Stamps
Hanumakonda	1,19,822	\$5,75,11,16,148
Hyderabad	1,51,400	\$28,65,23,97,786
Medchal_Malkajgiri	3,99,643	\$48,81,93,68,222
Rangareddy	5,81,231	\$81,33,69,93,463
Sangareddy	1,70,957	\$16,70,82,19,605

Total Documents and Revenue Vs. Year



Total E-Stamps and Revenue Vs. Year



Vehicle Statistics

YEAR

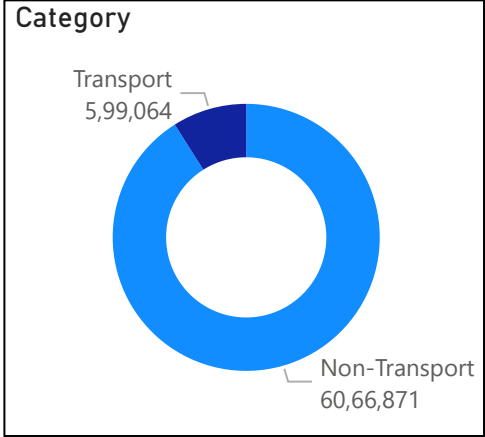
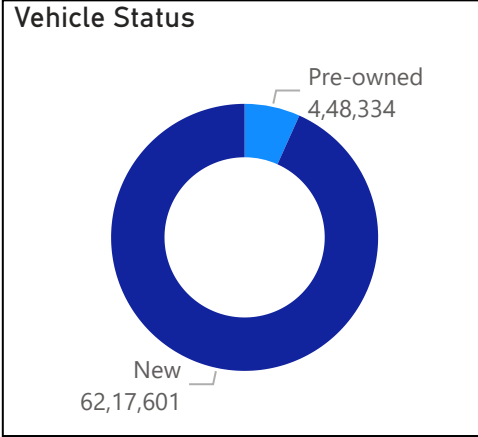
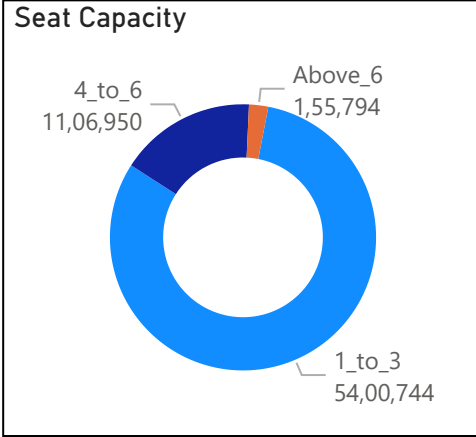
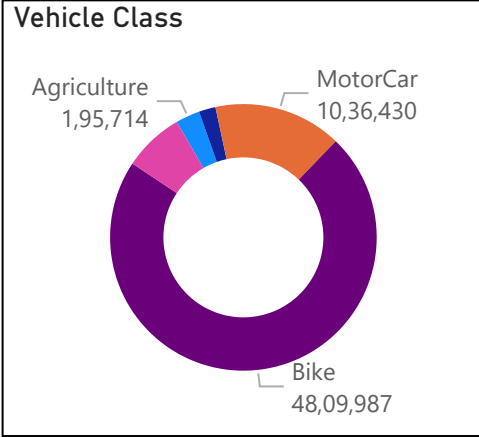
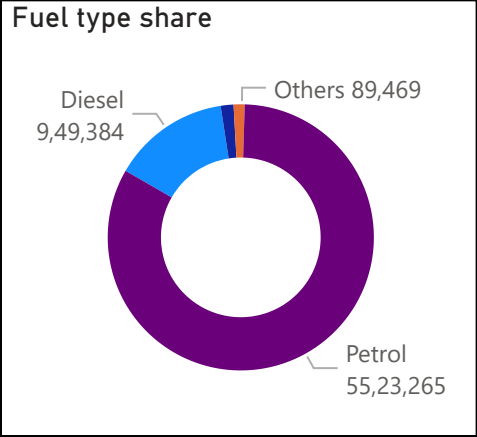
All

QUARTER

All

66,65,777

Total vehicles



Top 5 Vehicle selling districts

district	Total vehicles
Hyderabad	11,43,479
Medchal_Malkajgiri	9,92,377
Rangareddy	9,26,633
Sangareddy	2,75,327
Nizamabad	2,36,109
Total	35,73,925

