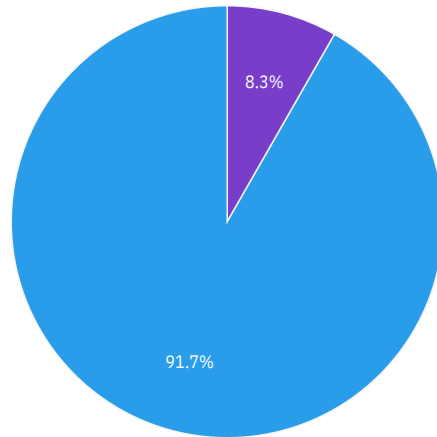


Tab 1

Respondent classified by Gender

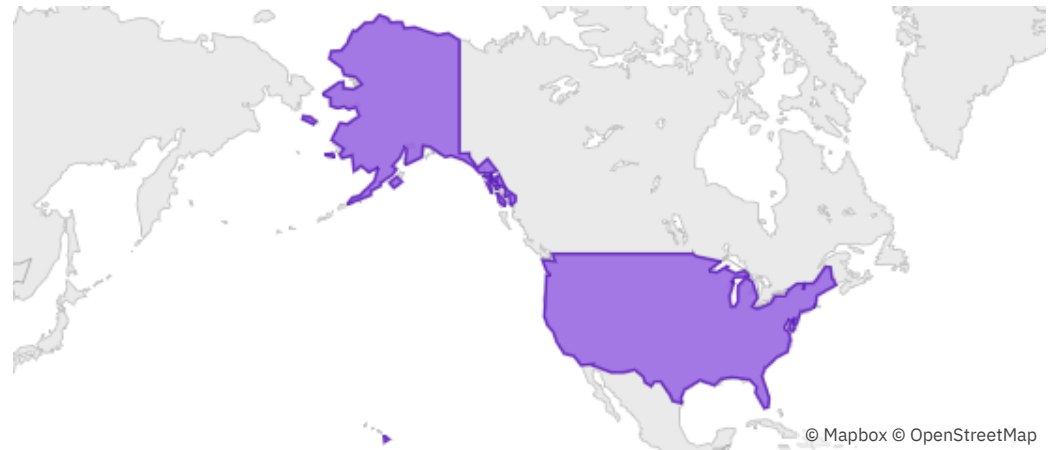
Gender

Woman Man

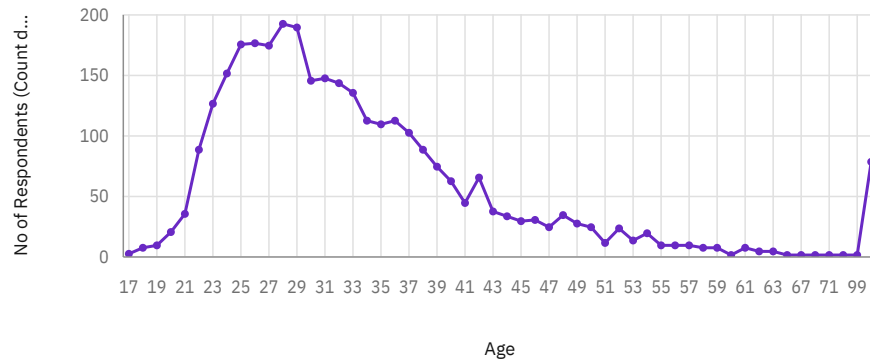


Respondent Count for Countries

Country (Count)



Respondent Count by Age



Respondent Count by Gender Classified by Formal Education Level

EdLevel

(no value)

I never completed any formal edu...

Primary/elementary school

Associate degree

Master's degree (MA, MS, M.Eng.,...

Professional degree (JD, MD, etc.)

Bachelor's degree (BA, BS, B.Eng....

Other doctoral degree (Ph.D, Ed.D...

Secondary school (e.g. American ...

