

# Meat Exported and Imported by countries

Quarter

Select all

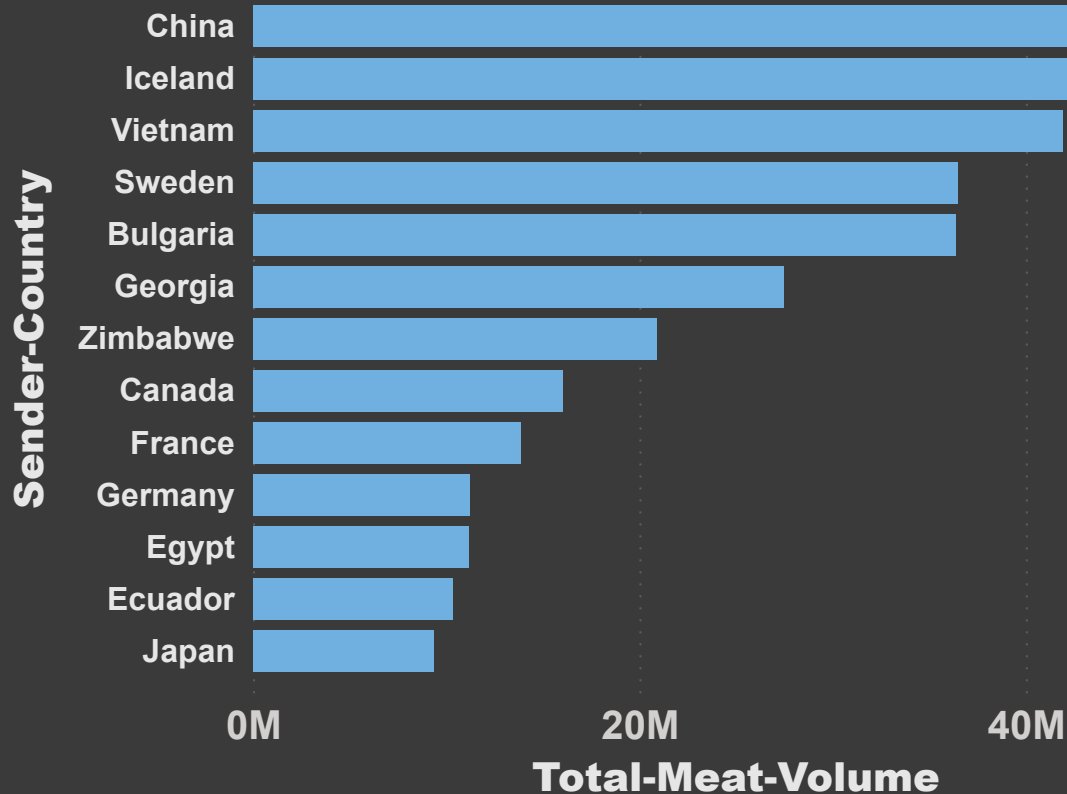
Qtr 1

Qtr 2

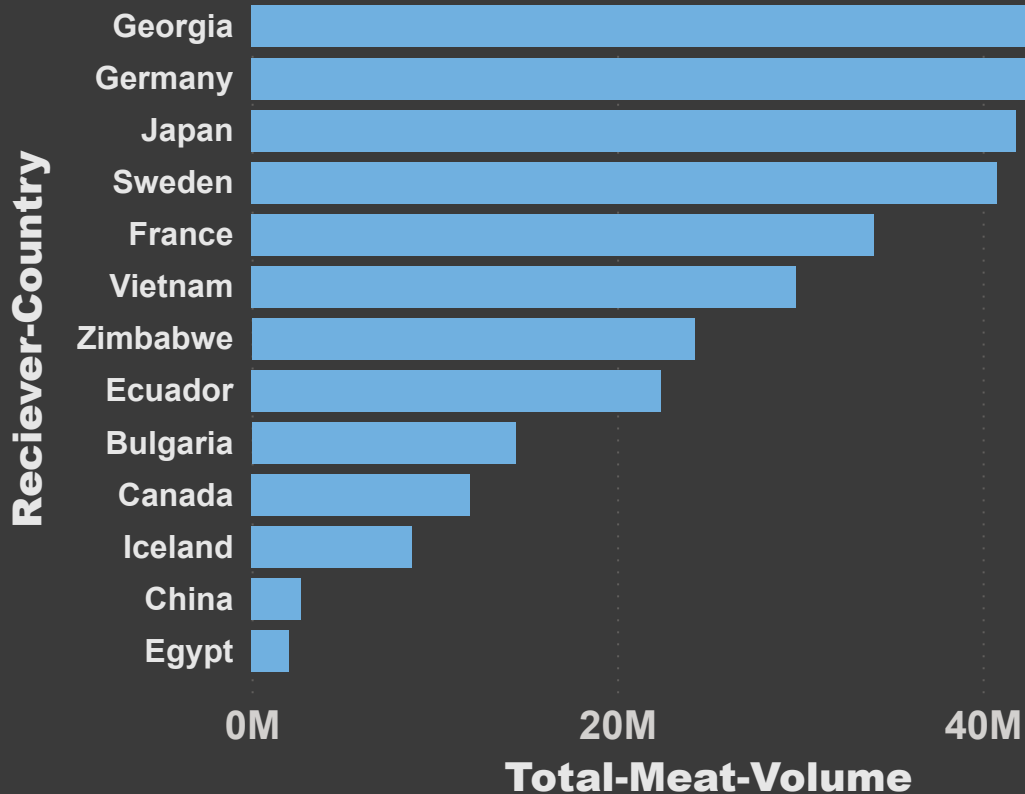
Qtr 3

Qtr 4

## Total Exported Meat B Country

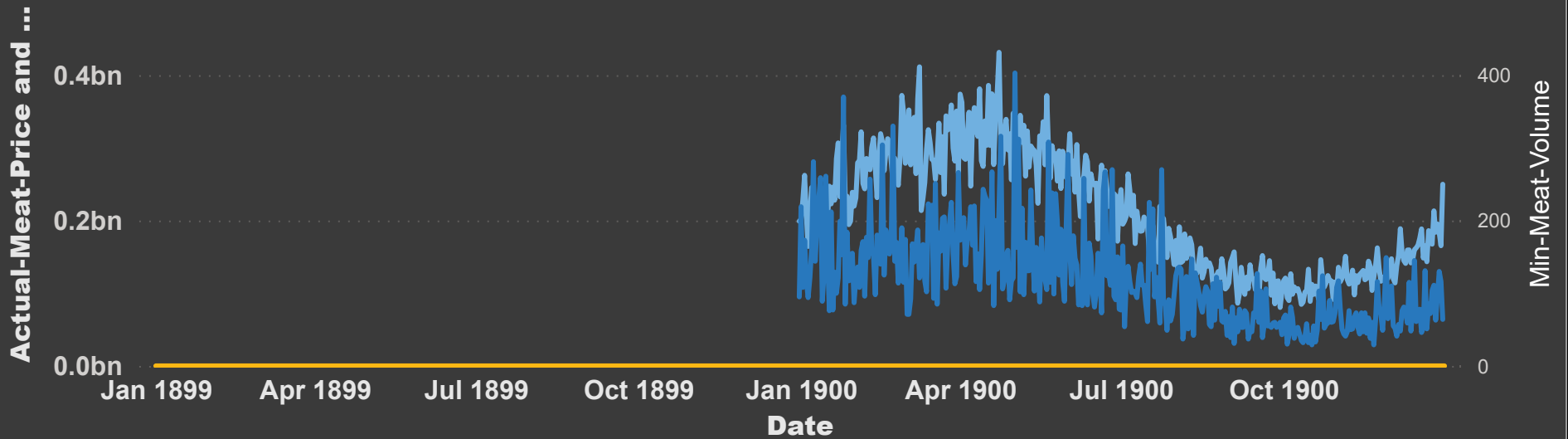


## Total Imported Meat By Country

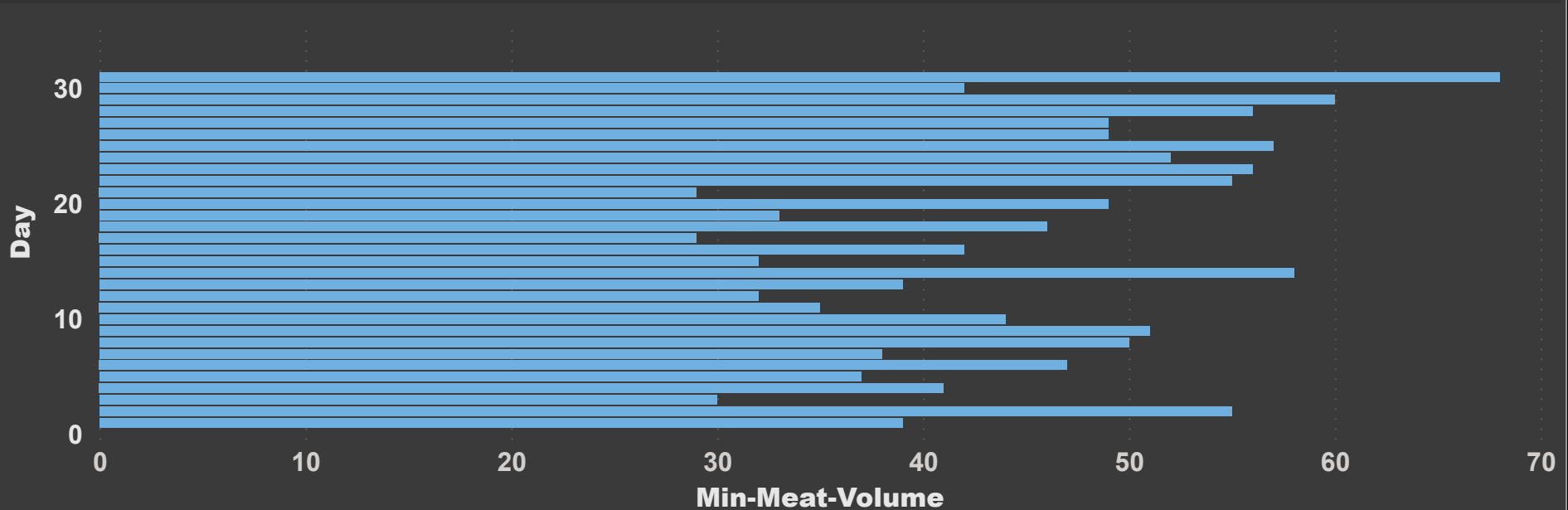


## Least Meat Price Per Day

Actual-Meat-Price Day Min-Meat-Volume



## Min-Meat-Volume by Day



# All Information Meat Exported / Imported By Countries

Reciever-Country	Meat Volume Reciever	DIFF Budget	Meat Price Reciever	Total-Reciever-Budge
Bulgaria	14444639	3933627921	\$3,936,524,505.92	2896585.00
Canada	11929436	1545989889	\$1,552,072,304.61	6082416.00
China	2699166	590318038	\$591,635,410.94	1317373.00
Ecuador	22399875	4712112446	\$4,714,311,412.84	2198967.00
Egypt	2041525	324241823	\$332,822,378.89	8580556.00
France	34041403	8145409586	\$8,152,910,582.55	7500997.00
Georgia	44845776	10821142736	\$10,822,454,980.47	1312244.00
Germany	44082658	10152832706	\$10,161,918,332.22	9085626.00
Iceland	8777493	2675006923	\$2,684,761,865.95	9754943.00
Japan	41841513	11263606377	\$11,267,088,139.96	3481763.00
Sweden	40790534	10368612482	\$10,376,266,156.37	7653674.00
Vietnam	29783189	6126452314	\$6,127,089,885.05	637571.00
Zimbabwe	24229011	6062477961	\$6,072,076,684.80	9598724.00
Total	321906218	76721831202	\$76,791,932,640.57	70101439.00

Sender-Country	Meat Volume Sender	DIFF Revenue	Meat Price Sender	Total-Sender-Exp-Re
Bulgaria	36358460	8,600,287,535.85	8,601,081,476.85	79394100.00
Canada	16039157	4,176,720,271.14	4,184,028,948.14	730867700.00
China	43614559	11,793,267,278.30	11,793,500,952.30	23367400.00
Ecuador	10331660	2,166,079,029.70	2,175,082,514.70	900348500.00
Egypt	11169751	1,591,558,078.85	1,596,131,560.85	457348200.00
France	13868023	4,673,771,995.63	4,683,292,699.63	952070400.00
Georgia	27482227	6,138,169,844.20	6,139,766,735.20	159689100.00
Germany	11231737	2,846,730,076.79	2,854,471,440.79	774136400.00
Iceland	43226623	8,932,210,032.28	8,934,398,489.28	218845700.00
Japan	9364416	1,197,045,827.99	1,198,360,947.99	131512000.00
Sweden	36452650	7,688,664,926.84	7,689,580,966.84	91604000.00
Vietnam	41903628	11,312,220,700.65	11,317,418,283.65	519758300.00
Zimbabwe	20863327	5,620,842,551.35	5,624,817,624.35	397507300.00
Total	321906218	76,737,568,149.57	76,791,932,640.57	5436449100.00

COUNTRY

Select all

Canada

Ecuador

France

Germany

Japan

Vietnam

Bulgaria

China

Egypt

Georgia

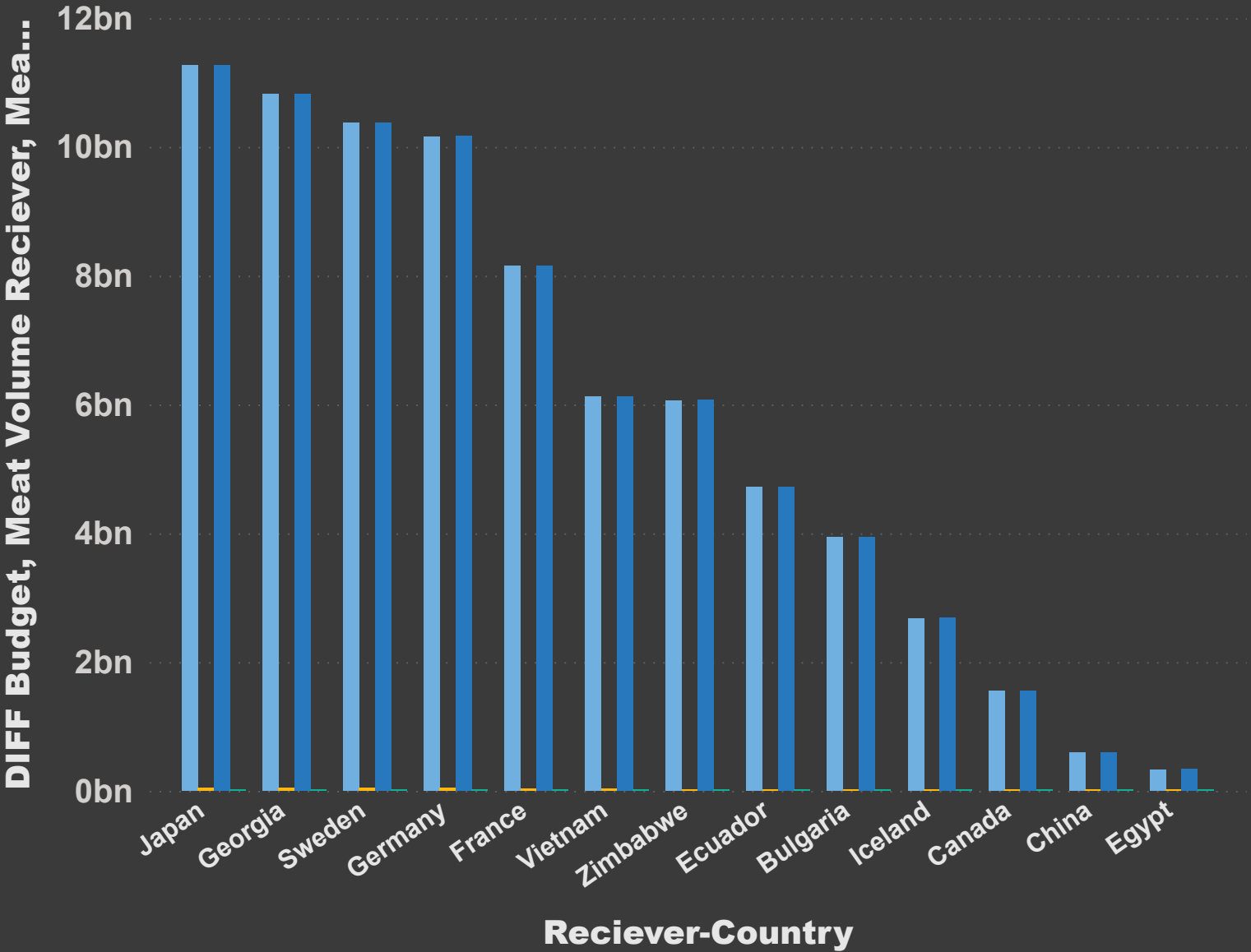
Iceland

Sweden

Zimbabwe

Exceeded Budget By Meat Volume Price and discount

DIFF Budget Meat Volume Reciever Meat Price Reciever Total-Trade-Discount



Reciever-Country

Select all	Ecuador	Germany	Vietnam
Bulgaria	Egypt	Iceland	Zimbabwe
Canada	France	Japan	
China	Georgia	Sweden	

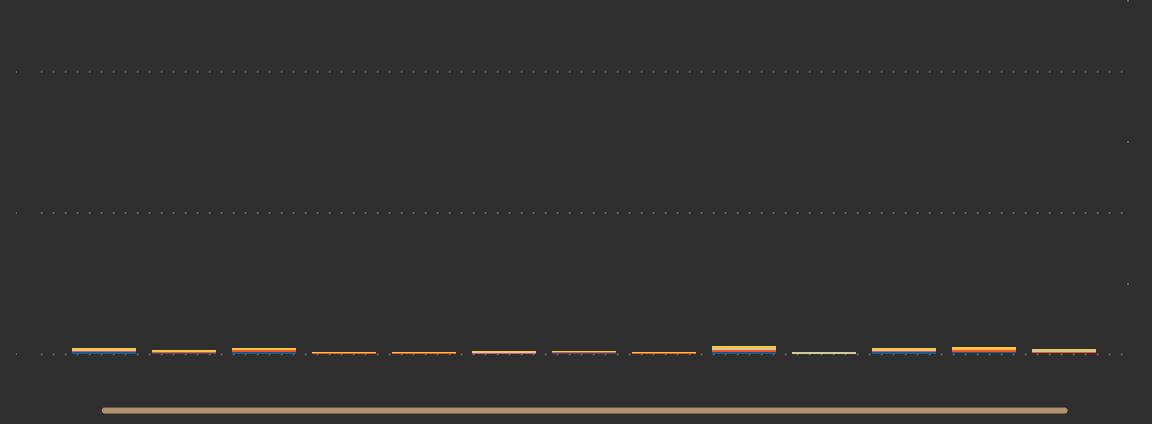
# Total Revenue By Cuntries

DIFF Revenue Meat Price Sender Meat Volume Sender Total-Sender-Exp-Revenue Total-Meat-Price Year

1899, Qtr 4, December

DIFF Revenue, Meat Price ...

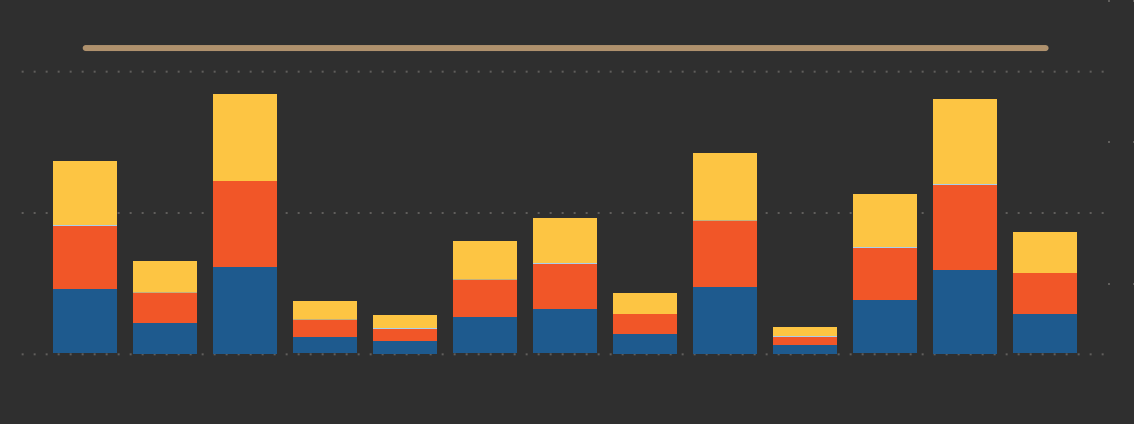
4bn  
2bn  
0bn



1900, Qtr 1, February

Year

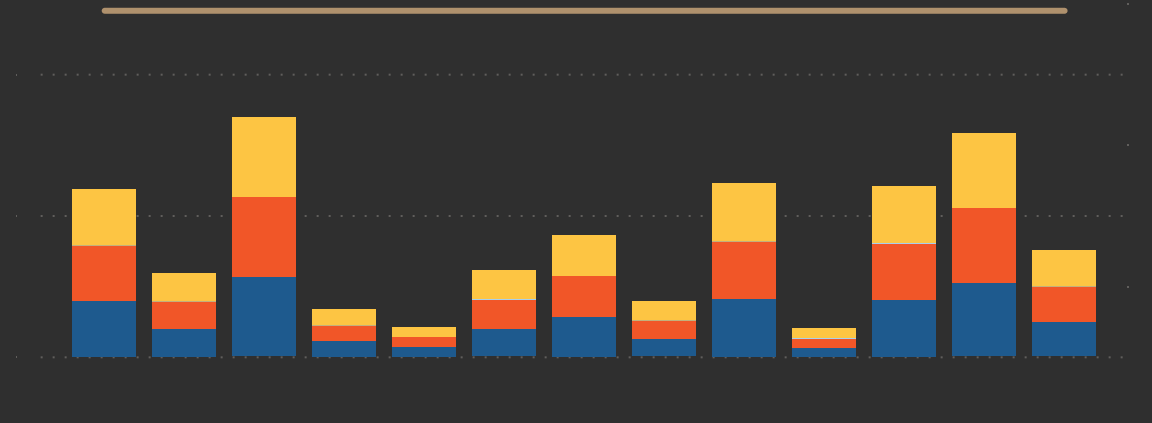
60K  
40K  
20K  
0K



1900, Qtr 1, January

DIFF Revenue, Meat Price ...

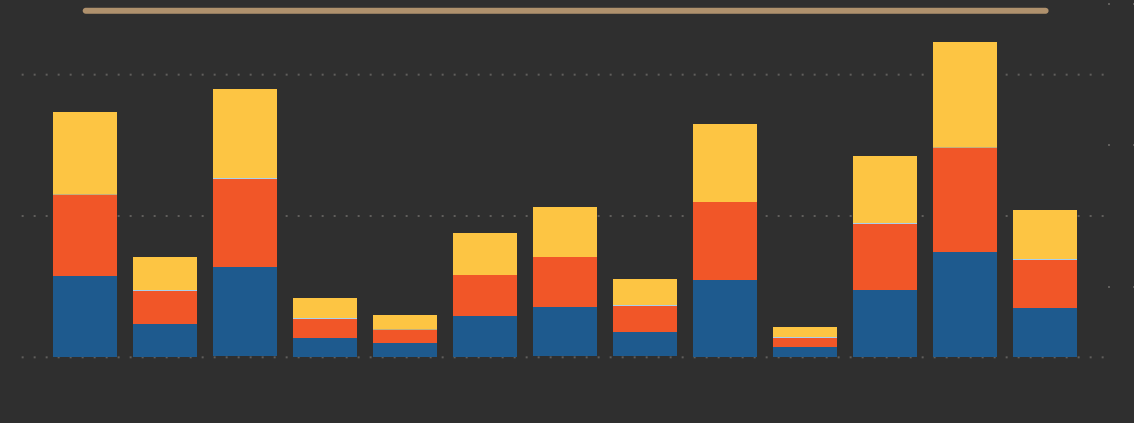
4bn  
2bn  
0bn



1900, Qtr 1, March

Year

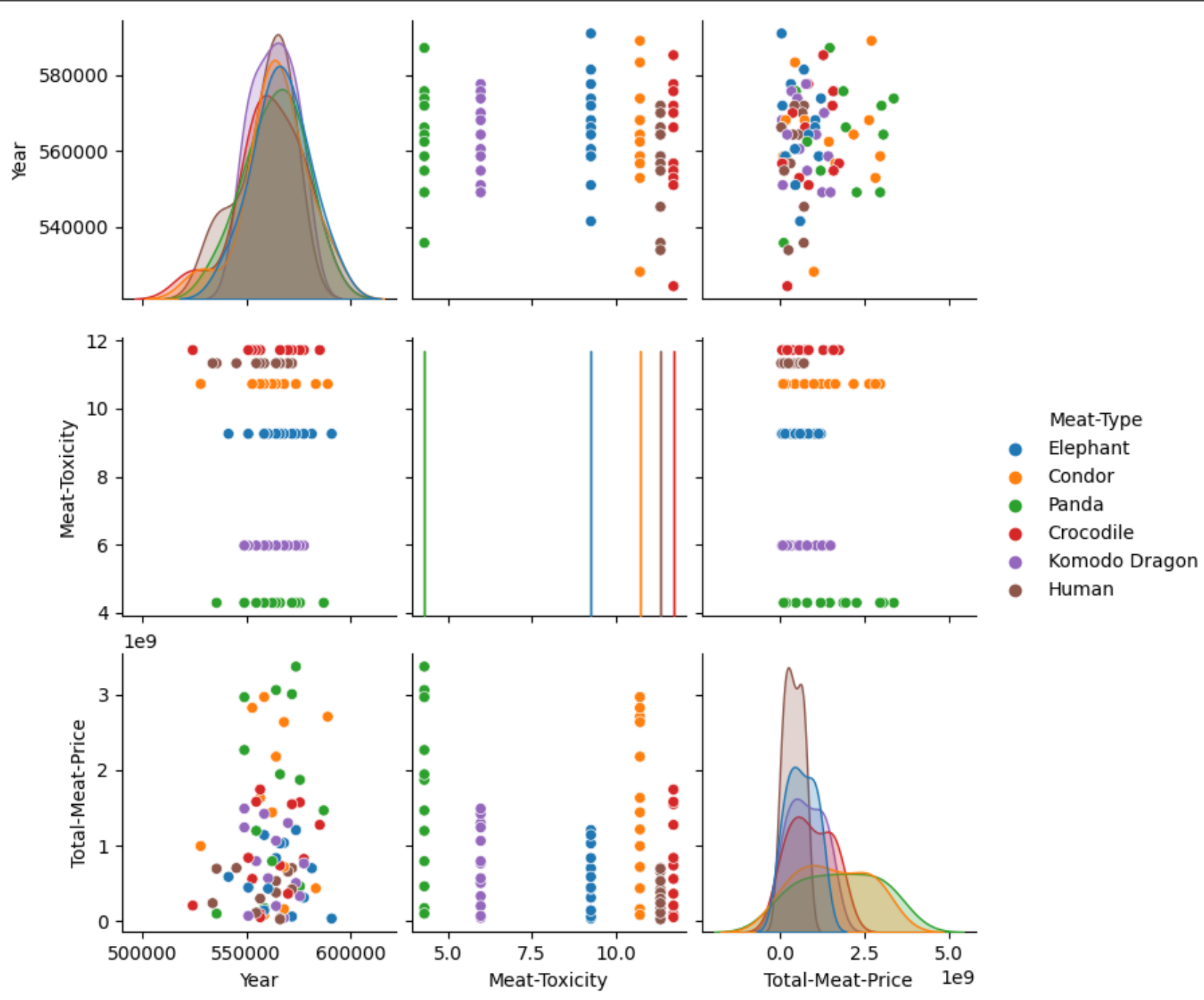
60K  
40K  
20K  
0K



Sender-Country

Sender-Country

# Year, Meat-Toxicity, Meat-Type, Total-Meat-Price and Reciever-Country



Earliest Date and Count of Trade-ID by Reciever-Country and Reciever-Country

Reciever-Country   ● Vietnam   ● Sweden   ● France   ● Iceland   ● Egypt   ● Ecuador   ● Georgia   ● Zimbabwe   ● Germany   ● China   ● Canada   ● Bulgaria   ● Japan

