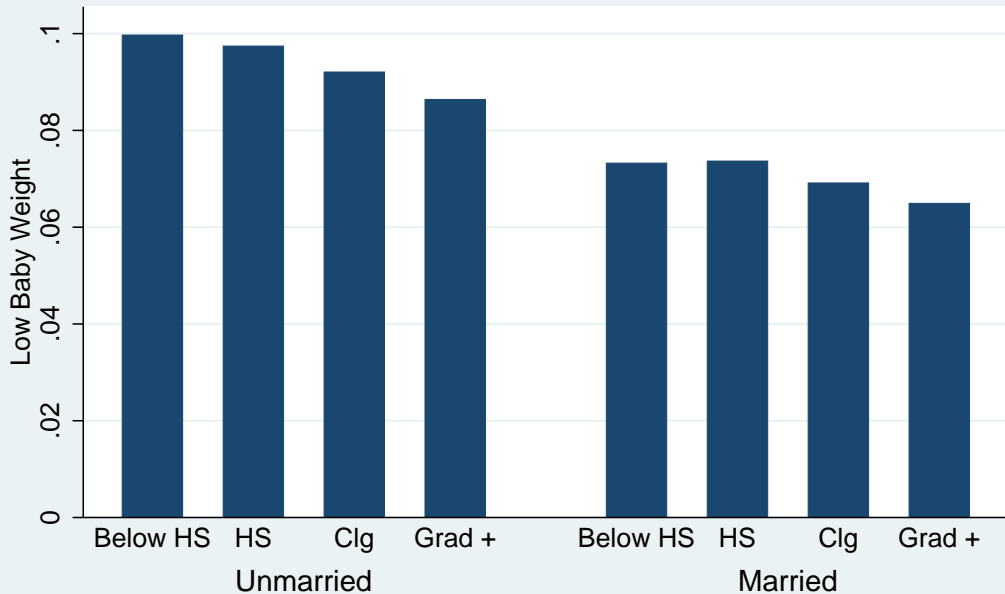


Low Baby Weight by m_educated and marital status

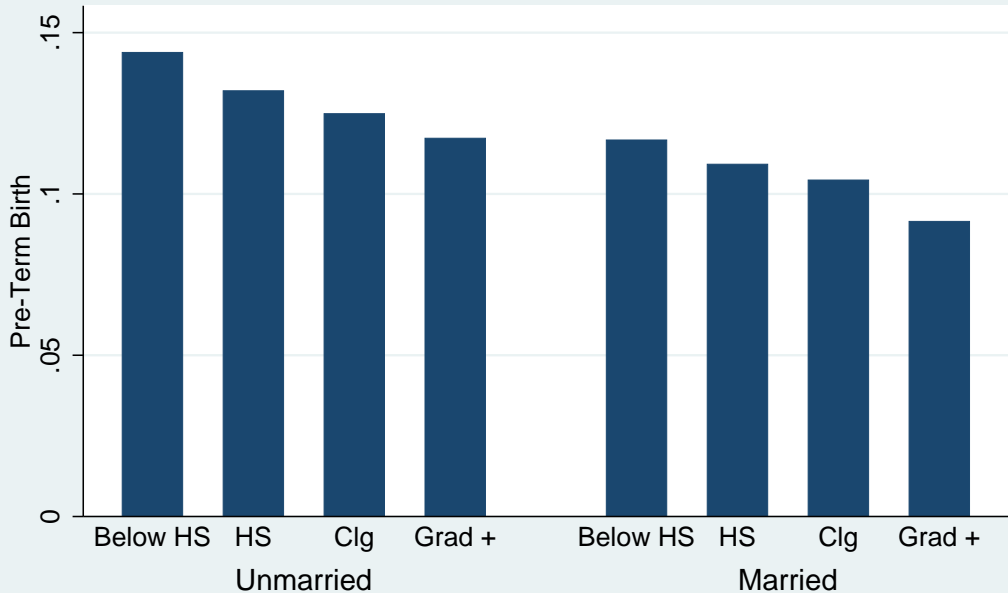
By Marital status and mother's education



Data: Natality Birth Rate

Pre-Term Birth

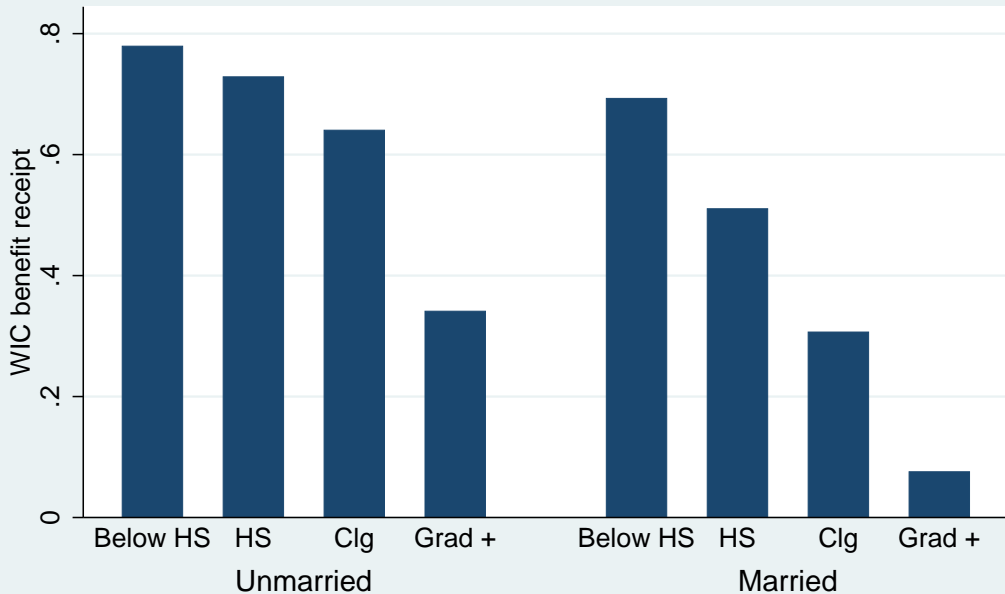
By Marital status and mother's education



Data: Natality Birth Rate

WIC benefit receipt

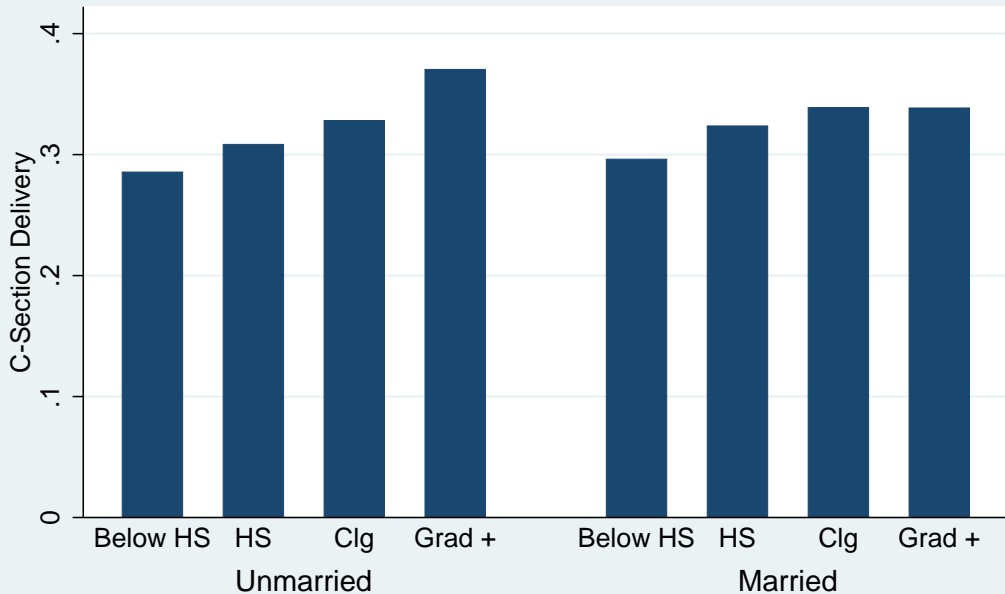
By Marital status and mother's education



Data: Natality Birth Rate

C-Section Delivery

By Marital status and mother's education



Data: Natality Birth Rate

VARIABLES	(1) pbt	(2) wic	(3) c_sect
D_mager	0.00171 (0.00110)	0.00238 (0.00153)	0.000753 (0.000755)
o.meduc_ss	-	-	-
meduc_hs	0.00535*** (0.000964)	0.0575*** (0.00130)	0.0127*** (0.000695)
meduc_scol	-0.000273 (0.00102)	0.0728*** (0.00116)	0.0139*** (0.000617)
meduc_colx	-0.0214*** (0.000996)	0.0486*** (0.00172)	0.000982 (0.000632)
mrac_nhw	-0.0330*** (0.00449)	-0.0686*** (0.00170)	-0.0116*** (0.00310)
o.mrac_nhb	-	-	-
mrac_h	-0.0199*** (0.00539)	-0.0275*** (0.00134)	-0.00958** (0.00408)
mrac_nho	-0.0315*** (0.00471)	-0.0568*** (0.00245)	-0.0146*** (0.00331)
ind_mar	-0.0309*** (0.00100)	-0.0206*** (0.00153)	-0.0245*** (0.000934)
precare_tri	-0.00491* (0.00265)	0.0263*** (0.000755)	-0.00875*** (0.000634)
sex_D	0.00978*** (0.000453)	0.0198*** (0.000790)	0.0128*** (0.000457)
mager	0.00362*** (0.000290)	0.0128*** (0.000472)	0.00220*** (0.000204)
Constant	0.0472*** (0.0101)	-0.0816*** (0.0160)	0.0303*** (0.00657)
Observations	2,518,525	2,518,525	2,518,525
R-squared	0.007	0.006	0.004
Number of month_year	36	36	36

Robust standard errors in parentheses

*** p<0.01, ** p<0.05, * p<0.1