



Credit Card Transaction Report

Revenue

57M

Interest

8M

Amount

46M

Count

667K

Week_Start_Date

All

Gold

Silver

Blue

Platinum

Low

Medium

High

F

M

Q4

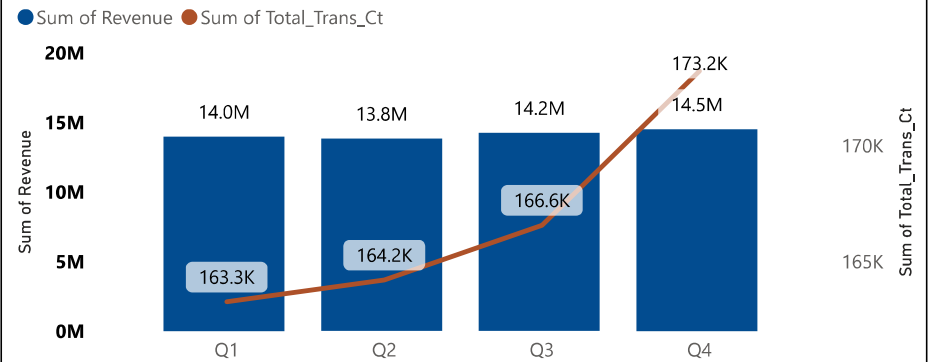
Q3

Q2

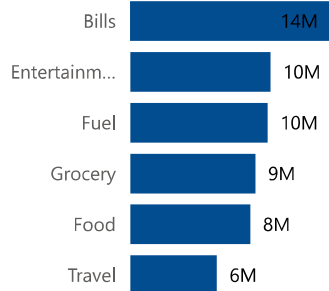
Q1

Card_Category	Sum of Revenue	Sum of Total_Trans_Ct	Sum of Interest_Earned
Blue	47188612	591791	6614173
Gold	2533682	18781	384755
Platinum	1135608	7490	161629
Silver	5659109	49172	821923
Total	56517011	667234	7982480

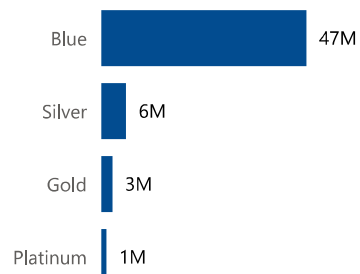
Quarter Revenue and Total_Transaction Count



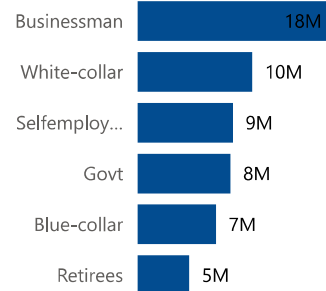
Revenue by Expenditure



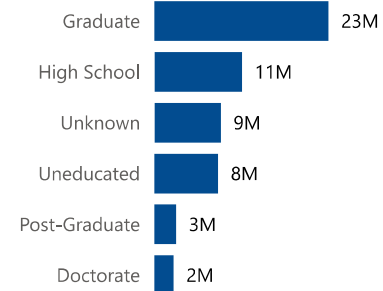
Revenue by Card Category



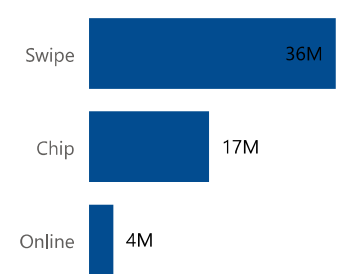
Revenue by Job



Revenue by Education Level



Revenue by Chip





Credit Card Customer Report

Revenue

57M

Interest

8M

Income

588M

CSS

3.19

Week_Start_Date

All

Gold

Silver

Blue

Platinum

Swipe

Online

Chip

Q4

Q3

Q2

Q1

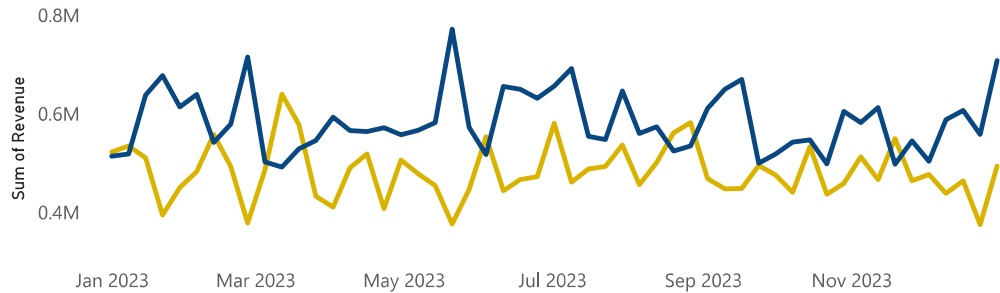
M

31M

F

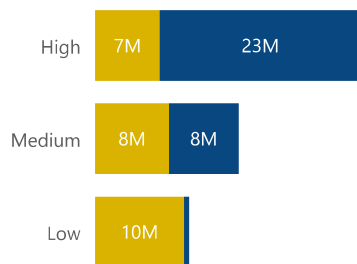
26M

Revenue by Month

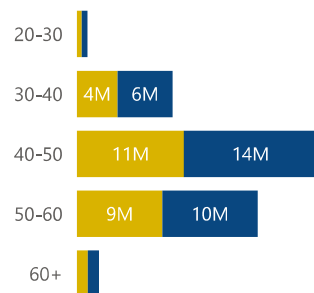


Customer_Job	Sum of Revenue	Sum of Income	Sum of Interest_Earned
Blue-collar	7040606	73516911	967751
Businessman	17697472	190350431	2584604
Govt	8335534	90834727	1182231
Retirees	4617448	49619308	641692
Selfemployeed	8542826	77659931	1141510
White-collar	10283124	105618475	1464691
Total	56517011	587599783	7982480

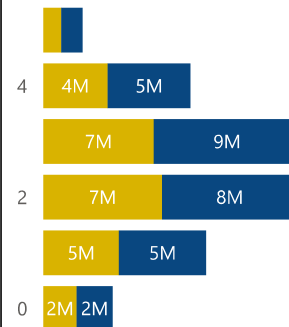
Revenue by Income Group



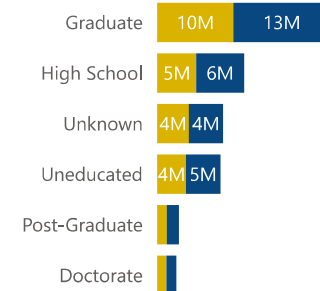
Revenue by Age Group



Revenue by Dependent



Revenue by Education Level



Revenue by State Code

