



Overall



Vehicle Type



Revenue



Cancellation



Ratings

Date

01-07-2024

30-07-2024

Total Bookings

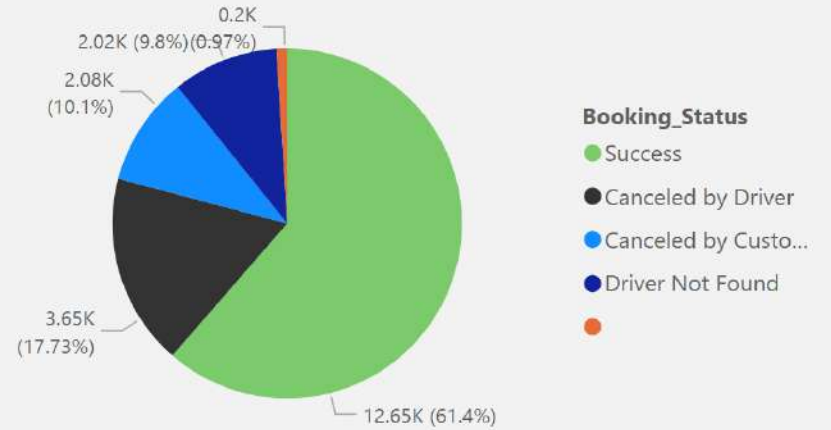
20607

Total Booking value

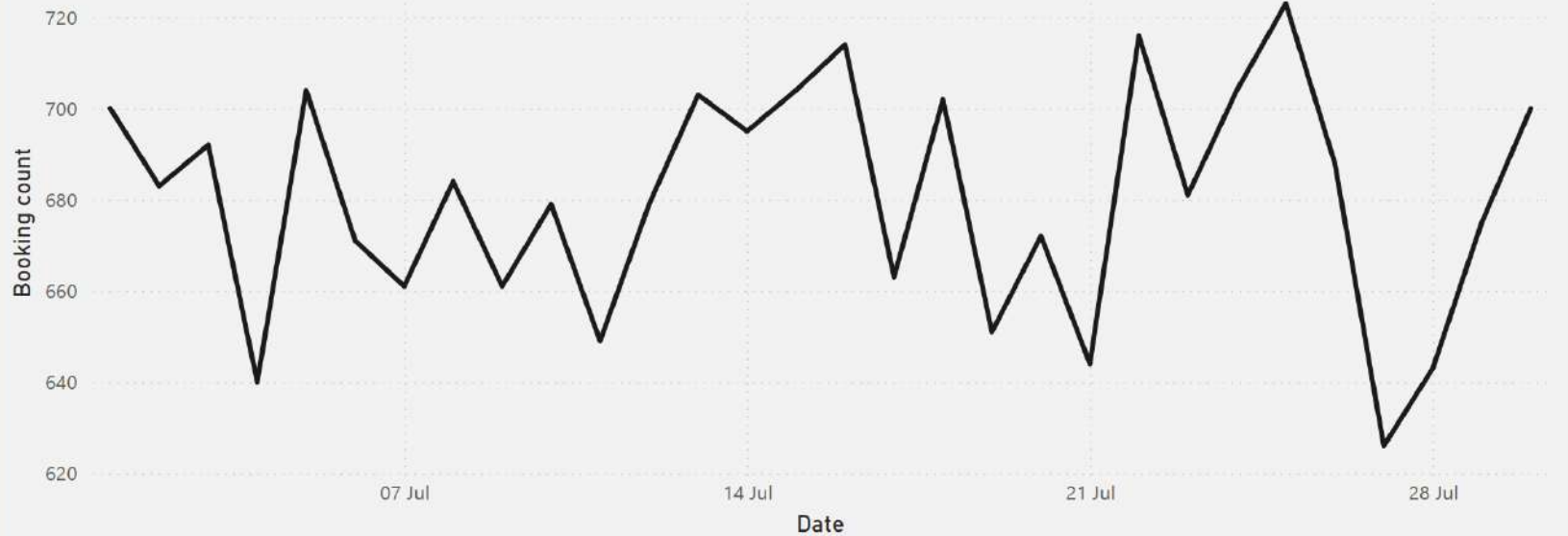
11M

Booking Status Breakdown

Show/hide filter pane



Ride volume over time



Go back

Overall

Ola

Data upda...

112%



Overall



Vehicle Type



Revenue



Cancellation



Ratings

01-07-2024



30-07-2024



Vehicle Type	Total Booking Value	Success Booking Value	Avg. Distance Travelled	Total Distance Travelled
 Prime Sedan	1.67M	1.06M	24.28	44.97K
 Prime SUV	1.58M	962.25K	25.07	44.73K
 Prime Plus	1.54M	934.88K	24.68	41.46K
 Mini	1.57M	973.65K	25.02	45.06K
 Auto	1.59M	992.78K	10.00	18.12K
 Bike	1.58M	985.07K	25.70	47.64K
 E-Bike	1.62M	994.76K	25.16	46.99K

Go back

Vehicle type



Ola

Data upda...

112%



Overall



Vehicle Type



Revenue

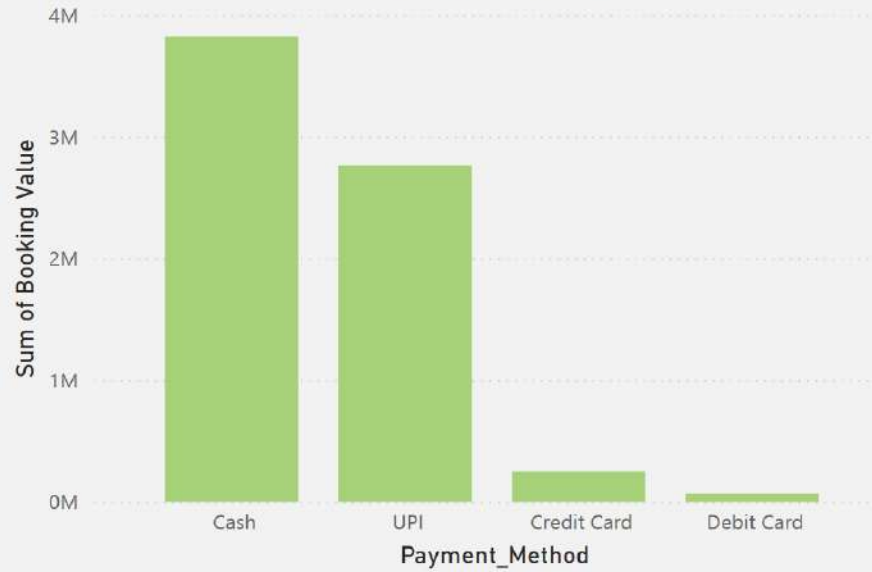


Cancellation



Ratings

Revenue by Payment Method



Date

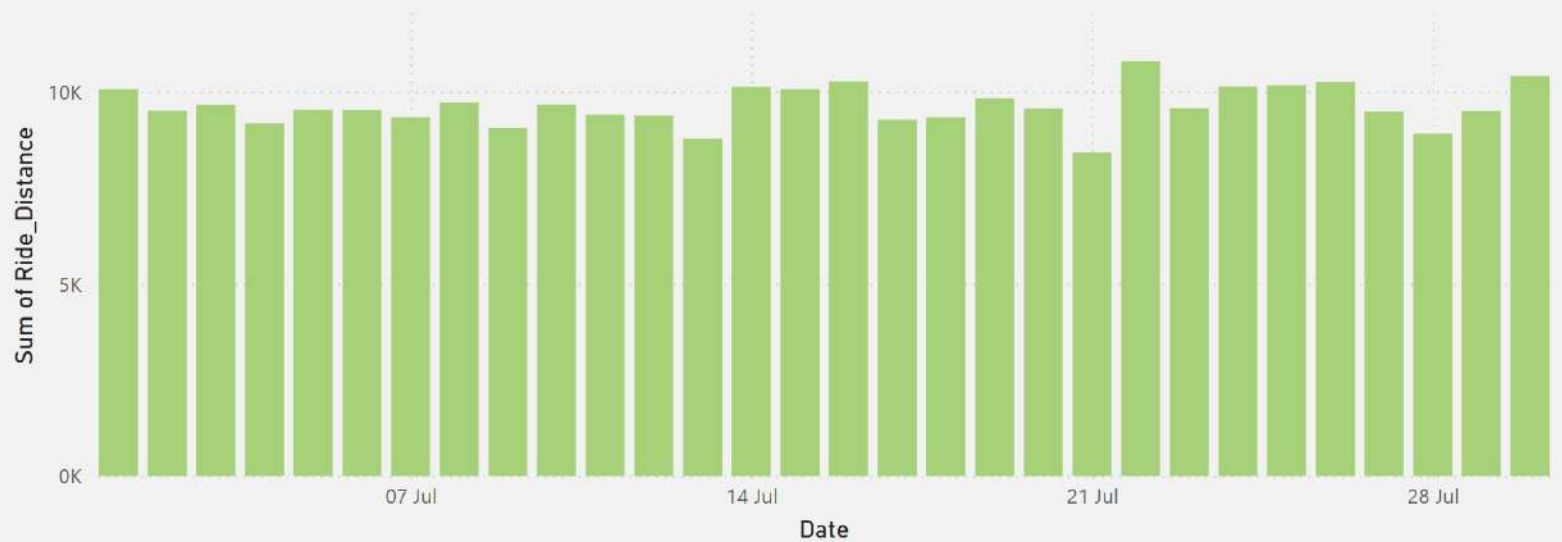
01-07-2024

30-07-2024

Top 5 customers

Customer_ID	Sum of Booking_Value
CID185837	3313
CID307511	3242
CID353074	3269
CID749265	3429
CID836942	3757
Total	17010

Revenue by Payment Method



Go back

Revenue

Ola

Data upda...

112%



Overall



Vehicle Type



Revenue



Cancellation



Ratings

Date

01-07-2024

30-07-2024

Total Bookings

20607

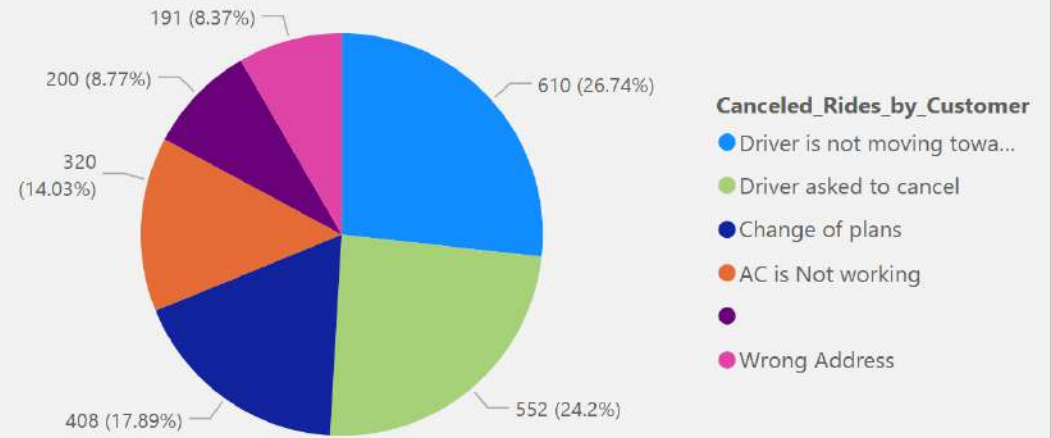
Sucess Bookings

12652

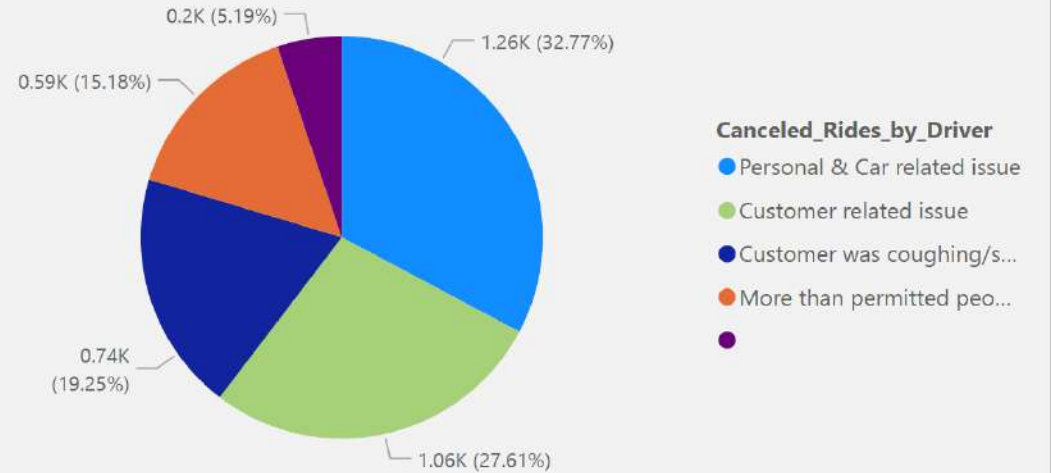
Cancelled Bookings

5735

Cancelled rides by customers



Cancelled rides by drivers



Go back

≡ Cancellations



Ola

Data upda...

112%



Overall



Vehicle Type



Revenue



Cancellation



Ratings

Date

01-07-2024

30-07-2024

### Driver Ratings

 Prime Sedan	 Prime SUV	 Prime Plus	 Mini	 Auto	 Bike	 E-Bike
4.00	4.00	4.01	3.99	3.99	3.99	4.00

### Customer ratings

 Prime Sedan	 Prime SUV	 Prime Plus	 Mini	 Auto	 Bike	 E-Bike
3.99	3.98	4.00	4.02	4.00	3.98	3.99

Go back

Ratings

Ola

Data upda...

112%