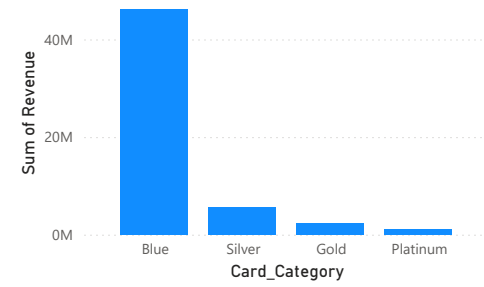



Sum of Revenue by Card_Category



week_num2	Previous_Week_Revenue	Current_Week_Revenue	WOW_Revenue
1		1035629	
2	1035629	1053089	0.02
3	1053089	1148250	0.09
4	1148250	1071919	-0.07
5	1071919	1064578	-0.01
6	1064578	1121745	0.05
7	1121745	1099909	-0.02
8	1099909	1071542	-0.03
9	1071542	1093502	0.02
10	1093502	987820	-0.10
11	987820	1131281	0.15
12	1131281	1106533	-0.02
13	1106533	978565	-0.12
14	978565	1003844	0.03
15	1003844	1056485	0.05
Total	1070439	933134	-0.13



Credit Card Transaction



Week_Start_Date

Select all


01 January 2023

Revenue
55M

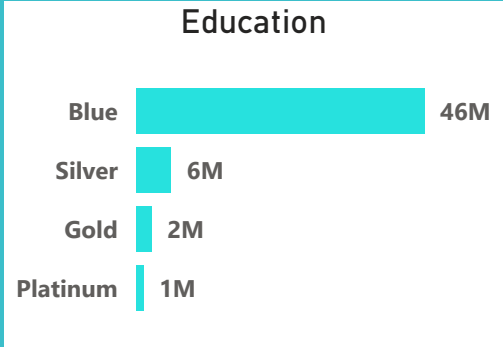
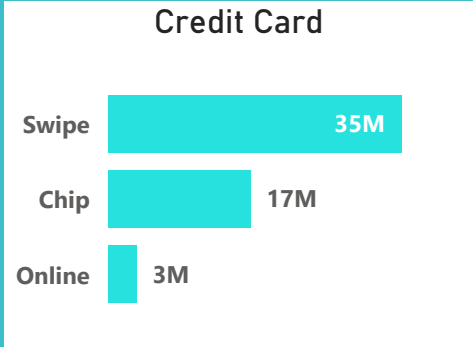
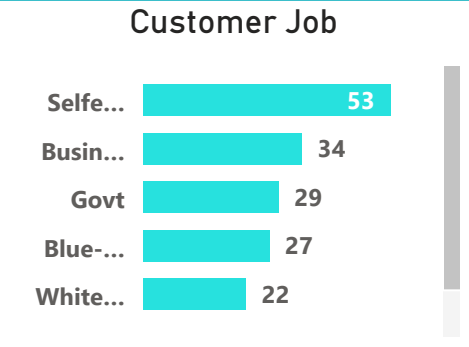
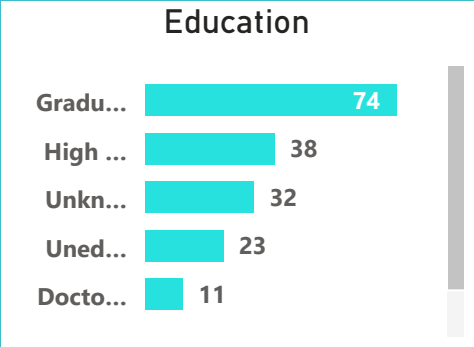
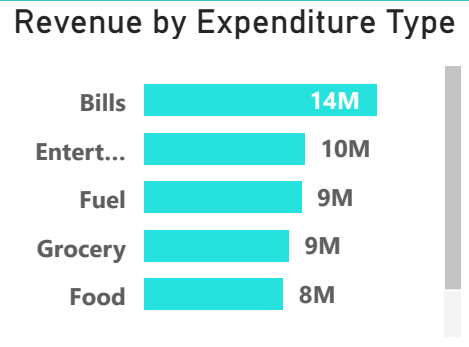
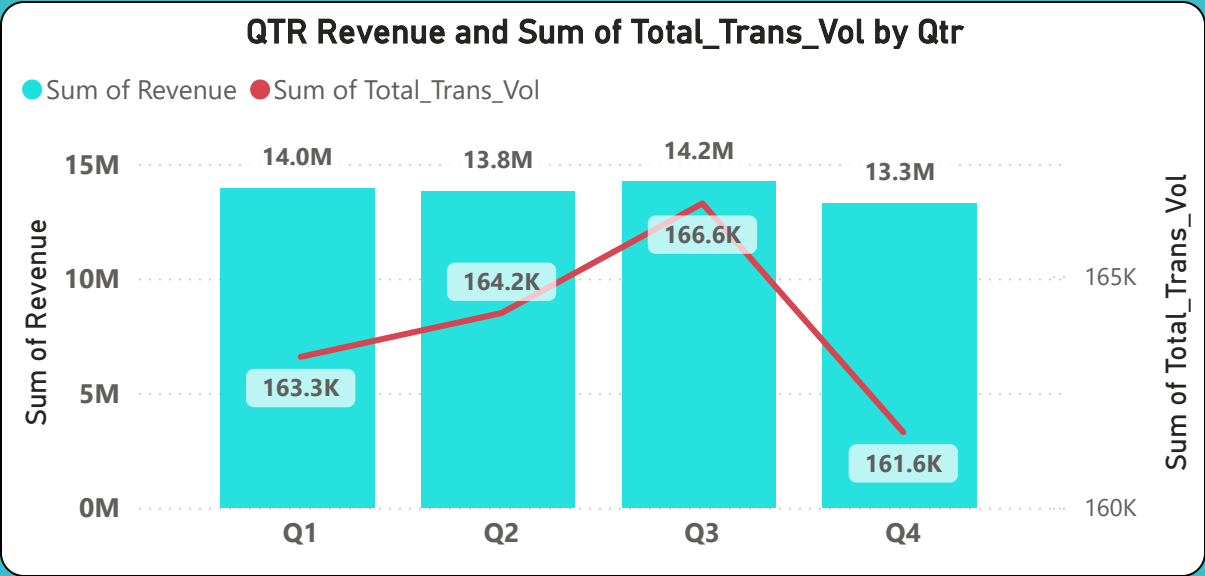
Amount
45M

Total Interest
7.84M

Transaction Count
656K



Card_Category	Sum of Revenue	Sum of Total_Trans_Amt	Sum of Interest_Earned
Blue	46139398	36957875	64,95,887.74
Gold	2454072	2024078	3,73,784.16
Platinum	1135608	953314	1,61,629.05
Silver	5586332	4586746	8,12,081.28
Total	55315410	44522013	78,43,382.23



Credit Card Customer Report

Q2

Q3

Q1

Q4

Week_Start_Date

Select all

01 January 2023

Revenue

55M

Income

12M

Total Interest

7.84M

CSS

3.49

F

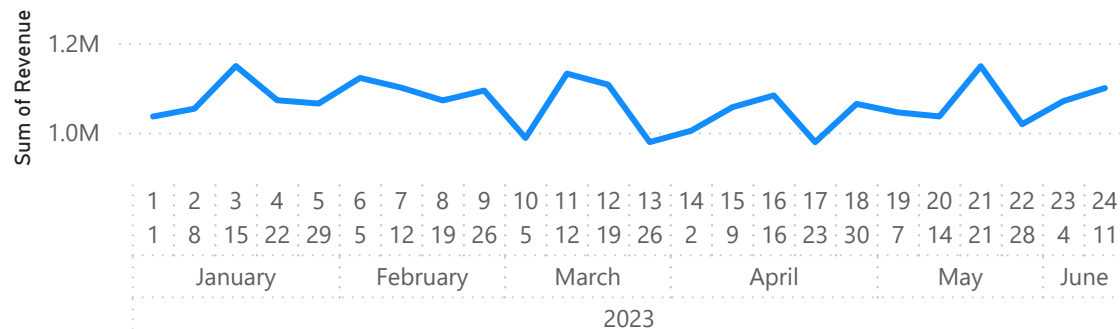
M

Use Chip ●Swipe ●Chip ●Online

Swipe

Chip

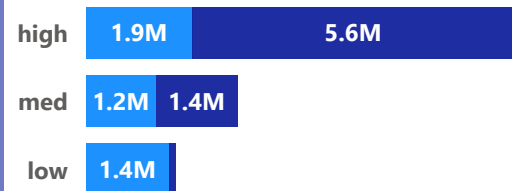
Revenue by Week



Customer_Job	Sum of Revenue	Sum of Interest_Earned	Sum of Income
Blue-collar	55315410	78,43,382.23	1254753
Businessman	55315410	78,43,382.23	3390512
Govt	55315410	78,43,382.23	2060738
Retirees	55315410	78,43,382.23	944278
Total	55315410	78,43,382.23	11685344

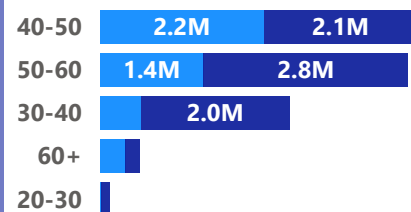
Revenue by Income Group

Gender ●F ●M



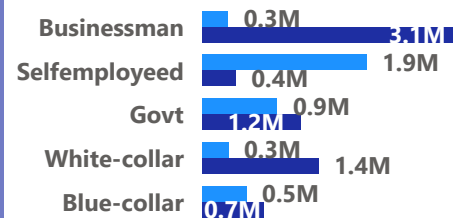
Revenue by Age Group

Gender ●F ●M



Revenue by Customer Job

Gender ●F ●M



Revenue by Education

Gender ●F ●M

