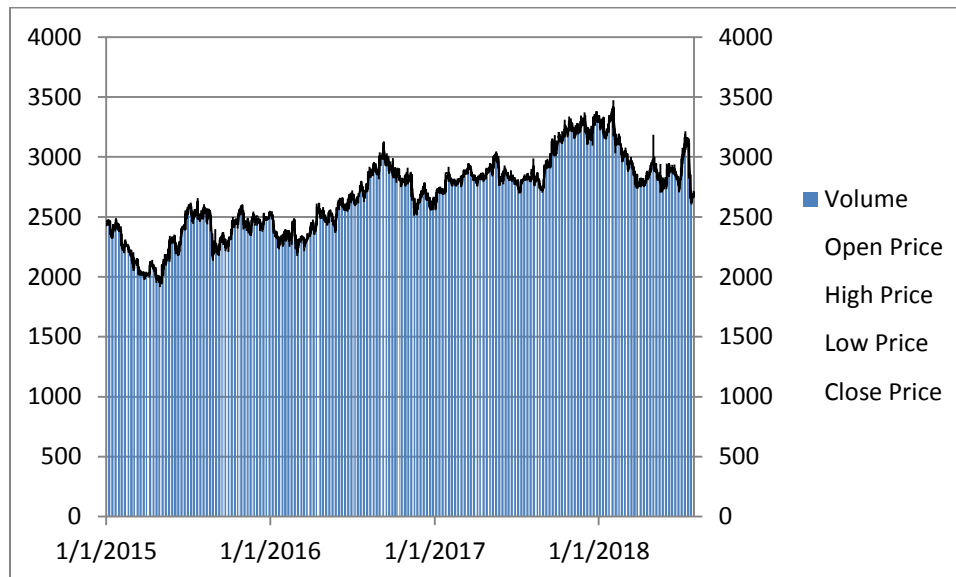


STOCK MARKET ANALYSIS

1. Bajaj Auto

The value of the stock increased gradually from 1-1-2015 till 2-Feb-2018 and decreased after 2-Feb-2018 with minor lows and highs in the value.

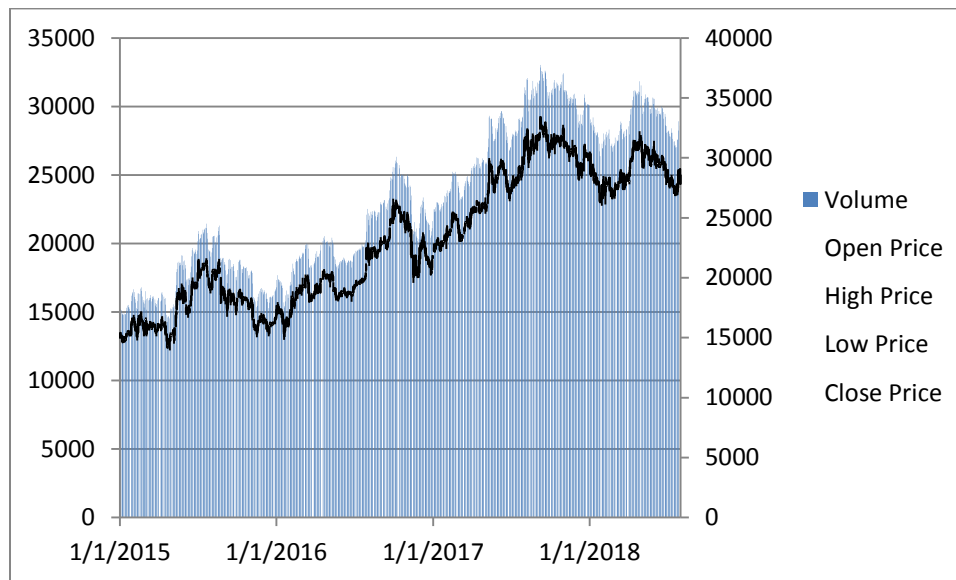
Stock	Value	Date
Highest Value	3472.6	02-Feb-2018
Lowest Value	1913.8	30-Apr-2015



2. Eicher

The value of the stock increased gradually from 1-1-2015 till 8-Sep-2017 and decreased after that with minor lows and highs in the value.

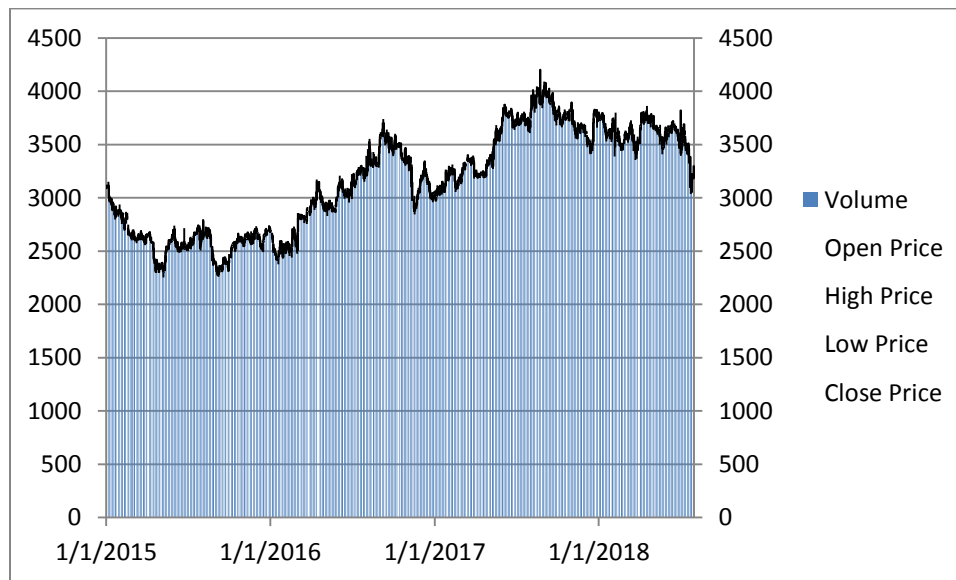
Stock	Value	Date
Highest Value	33483.95	08-Sep-2017
Lowest Value	13930	27-Apr-2015



3. Hero

The value of the stock decreased initially and increased gradually from 1-1-2015 till 23-Aug-17 and decreased after that with minor lows and highs in the value.

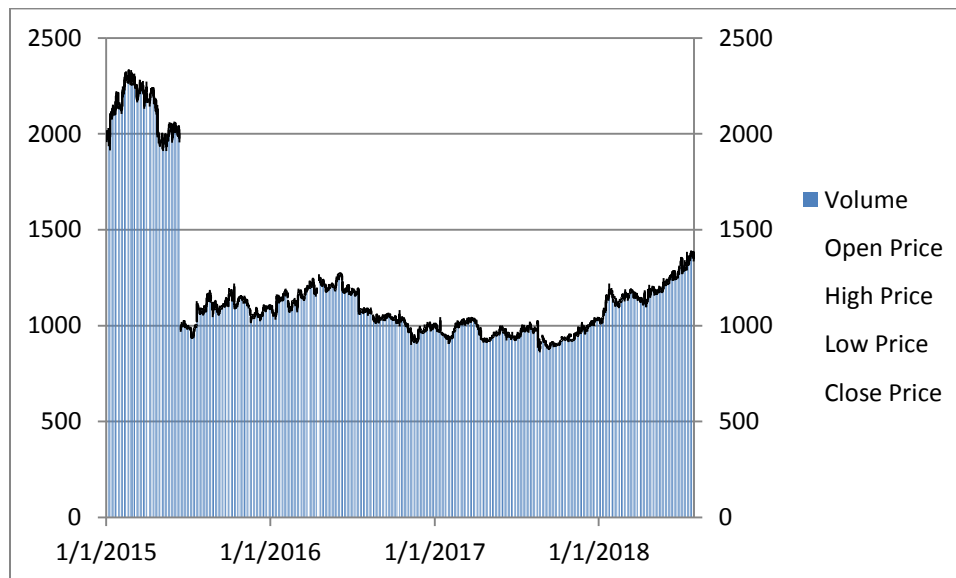
Stock	Value	Date
Highest Value	4200	23-Aug-17
Lowest Value	2252	08-May-15



4. Infosys

The value of the stock increased initially reached its peak value and dropped suddenly with not major variations after that except for minor lows and highs

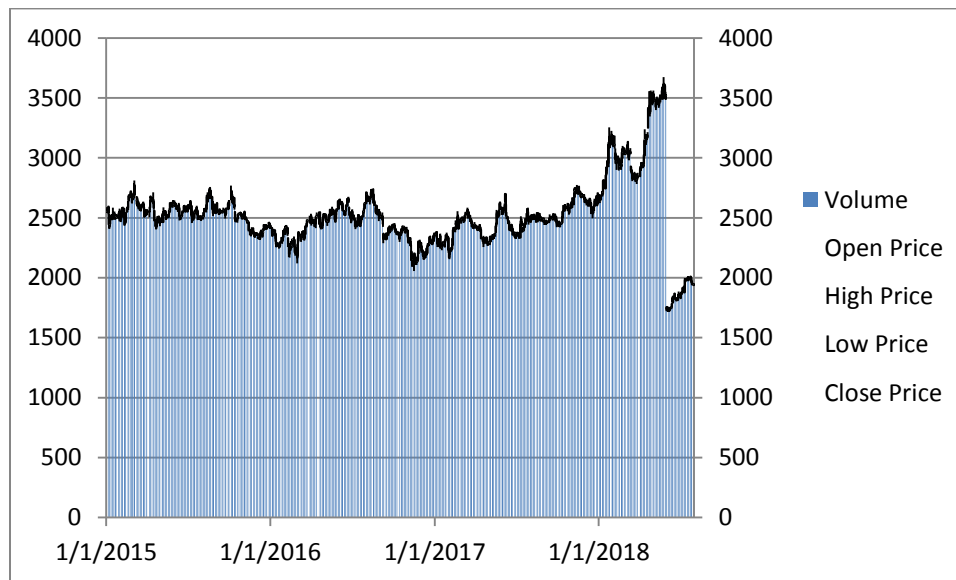
Stock	Value	Date
Highest Value	2335.2	20-Feb-2015
Lowest Value	861.5	22-Sep-2017



5. TCS

The value of the stock increased gradually from 1-1-2015 till 25-May-2018 and dropped suddenly after that with minor lows and highs in the value.

Stock	Value	Date
Highest Value	3674	25-May-2018
Lowest Value	1712.9	04-Jun-2018



6. TVS

The value of the stock increased gradually from 1-1-2015 till 2-Jan-2018 and decreased after 2-Jan-2018 with minor lows and highs in the value.

Stock	Value	Date
Highest Value	794.9	02-Jan-2018
Lowest Value	201	24-Aug-2015.

