

---

# Software Manual

## Stackhack Todo

### Live on EC2 instance AWS

<http://18.217.17.19/#/Login>

**Credentials:** Below Account has data points loaded for you.

**Username:** kanerisushmita@gmail.com

**Password:** 1234567890

### Code on Github

<https://github.com/SushmitaKaneri/stackhack.git>

Refer README.md file for setup on your system


**Technology Stack:** MongoDB ExpressJS ReactJS NodeJS (MERN)

### Features

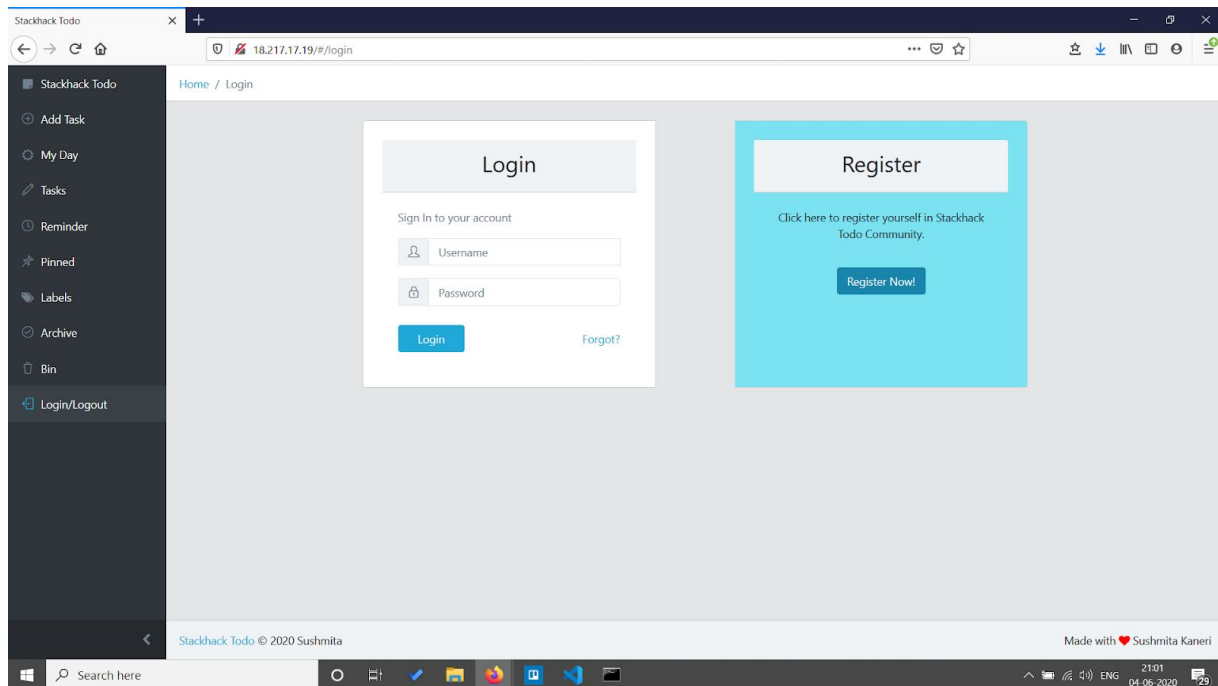
Sr. No.	Feature	Link
1	Signup, Login & Forget Password System	<a href="http://18.217.17.19/#/login">http://18.217.17.19/#/login</a>
2	Add Task - Title, Description, Image, Label, Reminder	<a href="#">Add Task</a>
3	Add an image functionality to task	<a href="#">Add Task</a>
4	Due Date Reminder - Set reminder	<a href="#">Reminder</a>
5	Set unset status - New, In Progress and Completed (Archive)	<a href="#">Dashboard</a>
6	Completed (Archive)	<a href="#">Archive</a>
7	Add Label Functionality	<a href="#">Label</a>
8	Filter through the label	<a href="#">Filter</a>
9	Pin & Unpin - Set, view and filter Priority	<a href="#">Priority</a>

10	My Day - Lists tasks of the day. When user logs in, if there are any tasks planned for today then alert is displayed	<a href="#">My Day</a>
11	Delete Task	<a href="#">Bin</a>
12	Analysis - Depicting infographics for completed and incomplete tasks	<a href="#">Analysis</a>

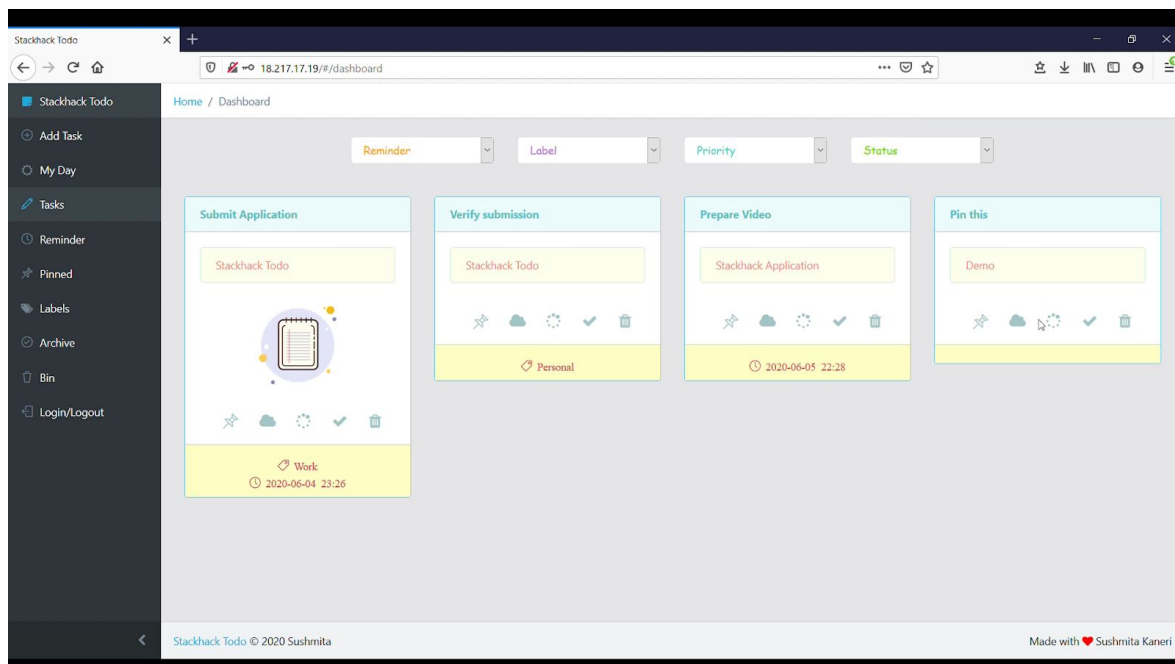
## Screenshots



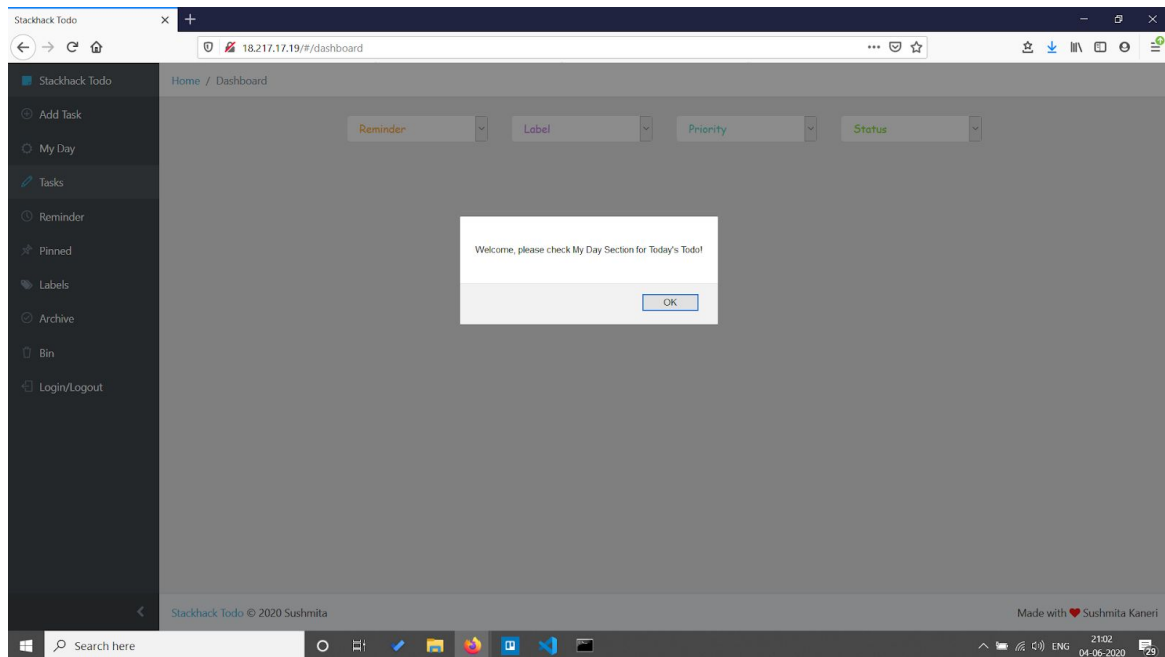
**Loader**



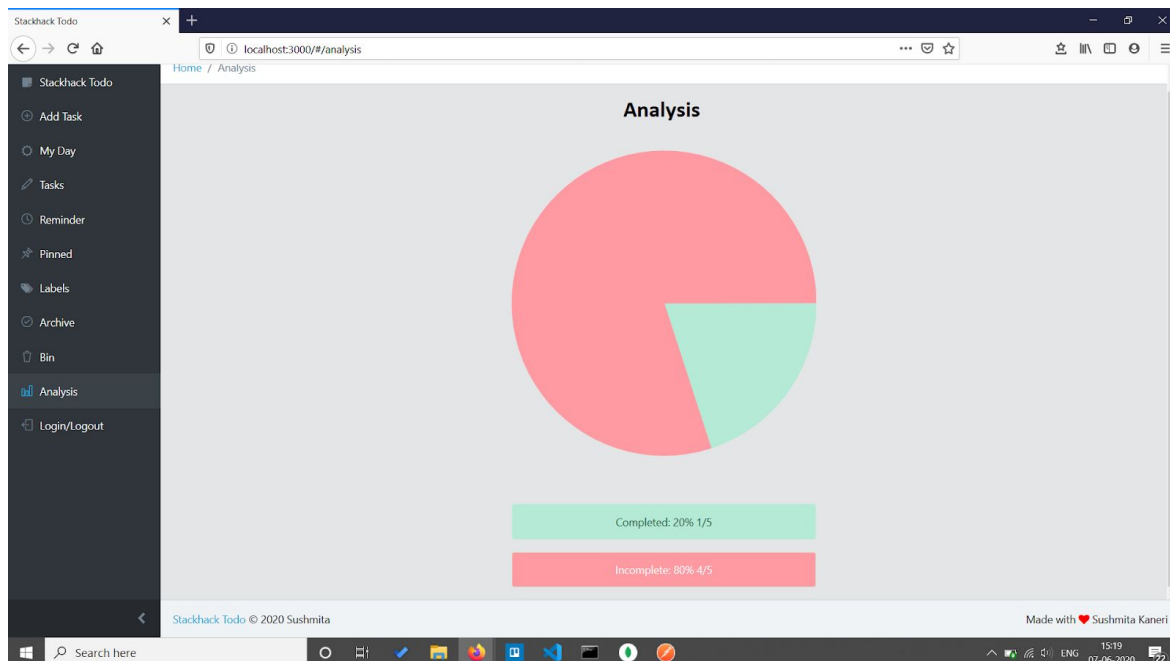
## Login/Register/Forgot Password



## Dashboard



### My Day Notification alert



### Analysis

### Additional Points:

1. Loader
2. User can attach image to the task
3. My Day Section
4. Delete task
5. Forgot Password
6. Modularized sections based on attributes

- 
7. Clean sorted view panel at left side
  8. React Breadcrumbs
  9. Responsive UI
  10. Decent UI/UX
  11. Joi Validations
  12. Secured password storage using bcrypt
  13. Organization of Project according to MVC pattern
  14. Hands-on Github & AWS
  15. Tools used: MongoDB Compass, Visual Studio Code, Postman
  16. Appealing footer
  17. Latest technology stack