



PIZZA SALES REPORT

15 JAN - 15 DEC

Pizza Category

All

1/1/2015

12/31/2015



Home



Best/Worst Sellers

BUSIEST DAYS AND TIMES

DAYS

Orders are highest on
Weekends,
Friday/Saturday

MONTHLY

There are max orders
from month of July and

SALES PERFORMANCE

CATEGORY

Classic Category
contributes to max sales

SIZE

Large Size pizza
contributes to max sales



817.86K

Total Revenue



21350

Total Orders



38.31

Average Order Value



49574

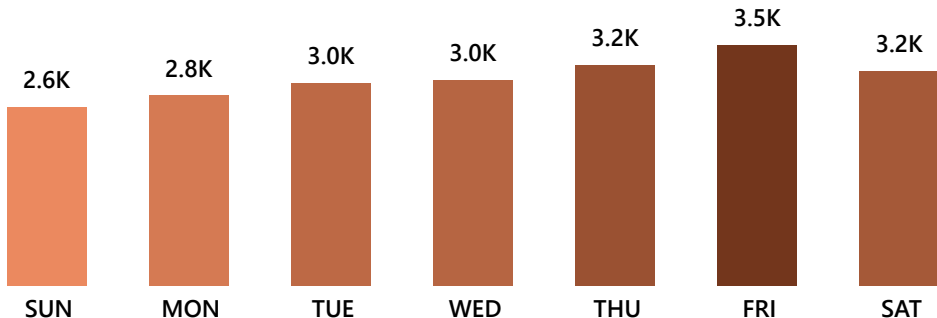
Total Pizzas Sold



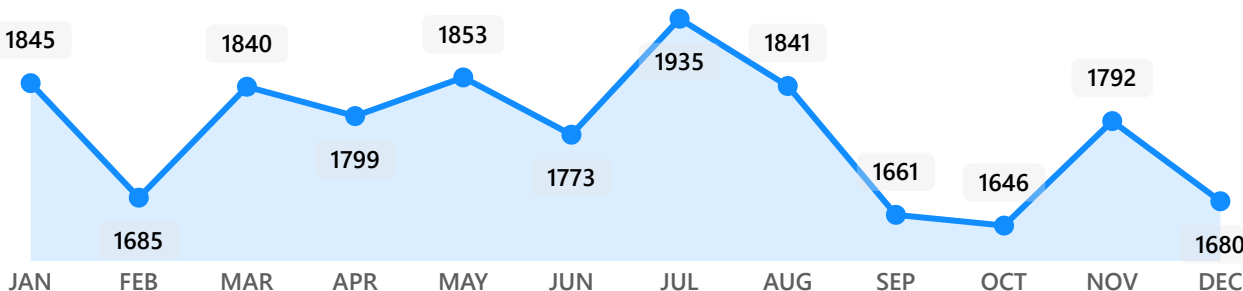
2.32

AVG Pizzas per Order

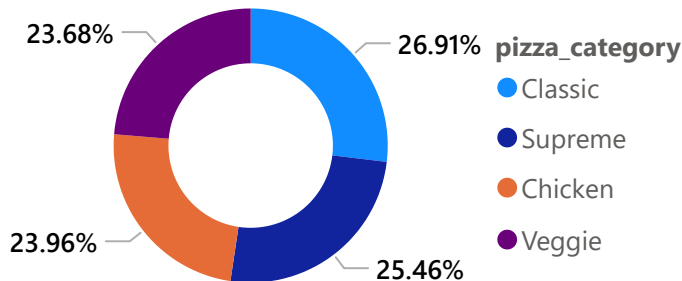
Daily Trend for Total Orders



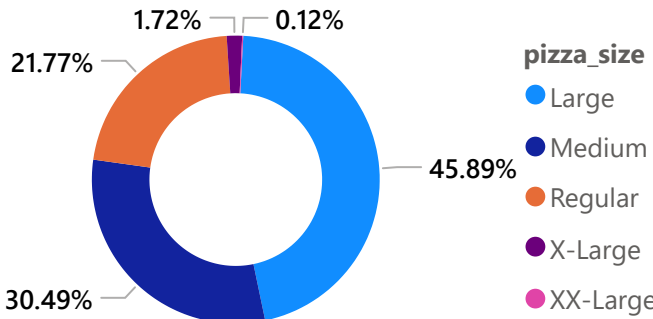
Monthly Trend for Total Orders



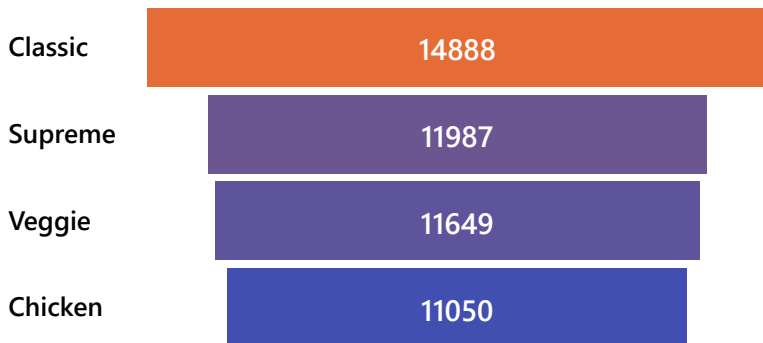
% of Sales by Pizza Category



% of Sales by Pizza Size



Total Pizzas Sold by Pizza Category





PIZZA SALES REPORT

15 JAN - 15 DEC

Pizza Category

All

1/1/2015



12/31/2015



Home



Best/Worst Sellers

BEST SELLERS

REVENUE

The Thai Chicken Pizza contributes to max Revenue

QUANTITY

The Classic Deluxe Pizza contributes to max Total Quantities

TOTAL ORDERS

The Classic Deluxe Pizza contributes to max Total Orders

WORST SELLERS

REVENUE

The Brie Carre Pizza contributes to min Revenue

QUANTITY

The Brie Carre Pizza contributes to min Total Quantities

TOTAL ORDERS

The Brie Carre Pizza contributes to min Total Orders



817.86K

Total Revenue



21350

Total Orders



38.31

Average Order Value



49574

Total Pizzas Sold




2.32

AVG Pizzas per Order


Top 5 Pizzas by Revenue



Top 5 Pizzas by Quantity sold



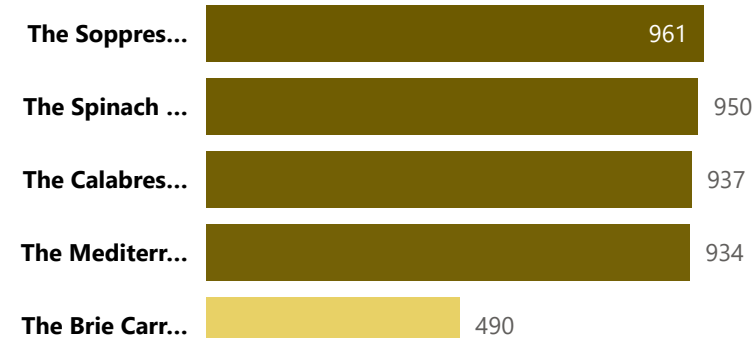
Top 5 Pizzas by Total Orders



Bottom 5 Pizzas by Revenue



Bottom 5 Pizzas by Quantity sold



Bottom 5 Pizzas by Total Orders

