

Credit Card Transaction Report

Revenue
55M

Total Interest
8M

Amount
45M

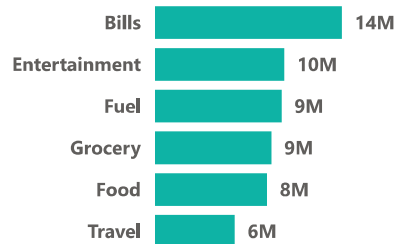
Count
656...

Week Start Date

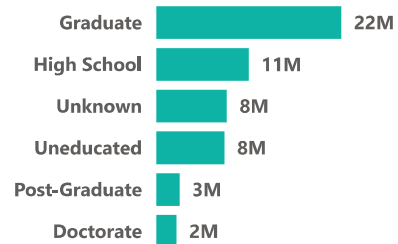
All

Card_Category	Revenue	Transaction Amount	Interest Earned
Blue	4,61,39,397.74	36957875	64,95,887.74
Silver	55,86,332.28	4586746	8,12,081.28
Gold	24,54,072.16	2024078	3,73,784.16
Platinum	11,35,608.05	953314	1,61,629.05
Total	5,53,15,410.23	44522013	78,43,382.23

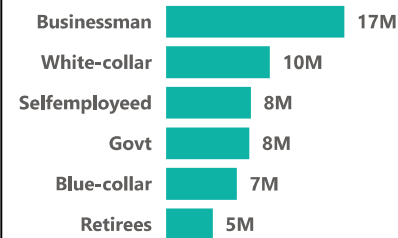
Revenue by Expenditure Type



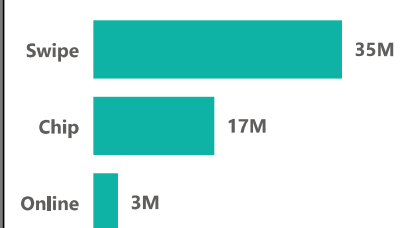
Revenue by Education Level



Revenue by Customer Job



Revenue by Use Chip



Medium Low High

F

M

Q4

Q3

Q2

Q1

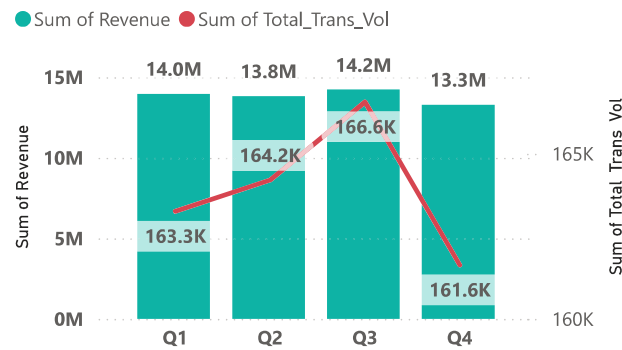
Silver

Blue

Gold

Platinum

QTR Revenue and Total Transaction Count



Revenue by Card Type

