

HOSPITALITY DOMAIN DASHBOARD

ALTIQ GRANDS

May 22

Jun 22

Jul 22

W 19

W 20

W 21

W 22

W 23

Filter By City

All

Filter By Room Type

Standard

Filter By Property

All

Revenue
105.13M
↓ -0.63

RevPAR
4,697
↓ -0.14

DSRN
722
↑ 0.00

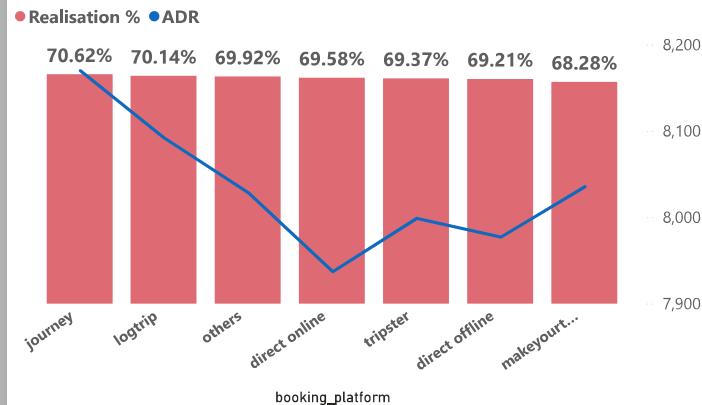
Occupancy %
58.48%
↓ -0.15

ADR
8.03K
↑ 0.00

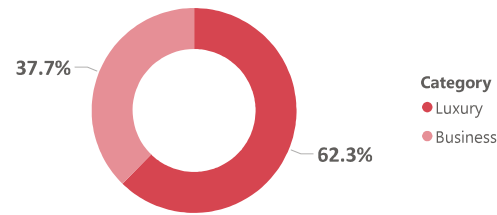
Realization %
69.55%
↑ 0.02

Day Type	RevPAR	Occupancy %	ADR	Realisation %
Weekday	4,559.74	56.60%	8,056.07	70.10%
Weekend	5,092.39	63.90%	7,969.02	68.14%
Total	4,697.20	58.48%	8,031.53	69.55%

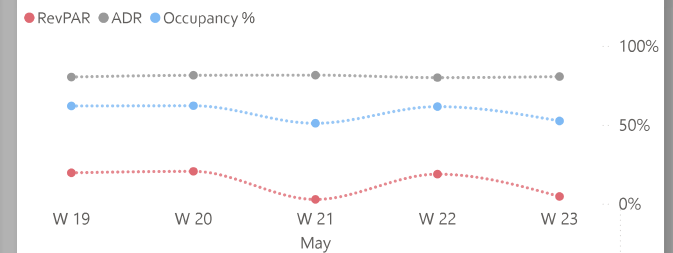
Realisation % and ADR by Platforms



% Revenue by category



Trends by Key Metrics



Property By Key Metrics

property_id	property_name	city	Revenue	Total Bookings	RevPAR	Occupancy %	ADR	DSRN	DBRN	DURN	Realisation %	Cancellation %	Average Rating
16558	Atliq Grands	Delhi	3M	392	5,179	66.55%	7,781	19	13	8	66.58%	29.85%	4.27
16559	Atliq Exotica	Mumbai	6M	622	6,421	66.88%	9,600	30	20	14	69.13%	26.37%	4.35
16560	Atliq City	Delhi	5M	570	4,314	54.08%	7,978	34	18	13	72.98%	24.04%	3.06
16561	Atliq Blu	Delhi	3M	370	5,203	66.31%	7,847	18	12	8	67.03%	27.84%	4.31
16562	Atliq Bay	Delhi	4M	506	4,162	52.65%	7,904	31	16	11	67.00%	27.08%	3.12
16563	Atliq Palace	Delhi	7M	856	5,282	67.35%	7,843	41	28	19	69.28%	25.93%	4.23
17558	Atliq Grands	Mumbai	3M	330	5,594	56.03%	9,984	19	11	7	70.30%	22.12%	2.99
17559	Atliq Exotica	Mumbai	6M	665	6,515	67.04%	9,718	32	21	15	69.77%	25.41%	4.42
17560	Atliq City	Mumbai	6M	661	5,220	53.31%	9,792	40	21	15	72.01%	23.00%	3.03
17561	Atliq Blu	Mumbai	5M	528	6,352	65.51%	9,697	26	17	12	69.70%	24.43%	4.37
17562	Atliq Bay	Mumbai	3M	289	4,662	46.61%	10,002	20	9	7	72.32%	21.45%	2.43
17563	Atliq Palace	Mumbai	5M	508	6,210	65.55%	9,473	25	16	11	67.32%	27.76%	4.27
17564	Atliq Seasons	Mumbai	2M	220	4,322	44.35%	9,744	16	7	5	70.91%	23.64%	2.39
18558	Atliq Grands	Hyderabad	1M	255	3,065	54.84%	5,589	15	8	6	68.24%	27.45%	2.87
18559	Atliq Exotica	Hyderabad	3M	572	2,523	43.93%	5,743	42	18	13	70.28%	24.30%	2.40
18560	Atliq City	Hyderabad	4M	621	3,784	66.77%	5,667	30	20	14	70.53%	24.96%	4.25
18561	Atliq Blu	Hyderabad	4M	679	3,774	66.37%	5,686	33	22	15	68.63%	25.63%	4.22
18562	Atliq Bay	Hyderabad	4M	771	3,725	65.45%	5,692	38	25	17	68.35%	25.55%	4.31
18563	Atliq Palace	Hyderabad	3M	449	2,988	53.64%	5,571	27	14	10	68.37%	26.95%	3.21
19558	Atliq Grands	Bangalore	5M	564	3,889	45.48%	8,550	40	18	12	68.09%	25.89%	2.35
19559	Atliq Exotica	Bangalore	4M	409	4,847	54.97%	8,817	24	13	10	72.13%	21.76%	3.02
19560	Atliq City	Bangalore	5M	546	5,818	67.74%	8,589	26	18	12	69.78%	23.63%	4.37
19561	Atliq Blu	Bangalore	5M	595	4,556	53.32%	8,546	36	19	14	70.42%	25.55%	3.04
19562	Atliq Bay	Bangalore	5M	611	5,732	65.70%	8,725	30	20	14	70.54%	22.75%	4.34
19563	Atliq Palace	Bangalore	4M	501	4,555	53.87%	8,456	30	16	11	69.06%	25.95%	3.02
Total			105M	13090	4,697	58.48%	8,032	722	422	294	69.55%	25.20%	3.65