

## Bug Report - Buggy Car Rating website

### **Defect number: 001**

**Summary:** First Name / Last Name expecting Blank space.

**Type:** Defect

**Entered by:** Suvarna Shawrikar

**Project Reference:** Buggy Car Rating Project

**Priority:** High

**Component:** Registration Page

**Severity:** Critical

### **Details**

#### **Issue description:**

Registration can be completed with blank space for First Name & Last Name fields, which are mandatory fields.

#### **Steps to replicate:**

1. Open the website - [Buggy Cars Rating \(justtestit.org\)](http://Buggy Cars Rating (justtestit.org))
2. Click on the Register button on the right hand side corner.
3. Enter valid user name
4. Provide First Name & Last name as a blank space (" ").
5. Enter a valid password.
6. Click on the Register button.
7. Registration successful.

#### **Expected Result:**

Users should not be able to register with blank space for mandatory First Name & Last Name fields.

#### **Actual Results:**

User is successfully registered with blank space for First Name & Last Name fields, which are mandatory fields.

#### **Screenshot:**

# Register with Buggy Cars Rating

Login

First Name

Last Name

Password

Confirm Password



Register

Cancel

## **Defect number: 002**

**Summary:** Password validation message is not user friendly.

**Type:** Defect

**Entered by:** Suvarna Shawrikar

**Project Reference:** Buggy Car Rating Project

**Priority:** Medium

**Component:** Registration Page

**Severity:** Low

### **Details**

#### **Issue description:**

Password validation message is not user friendly, if user enters less than 8 characters in password field and password complies with other validations it doesn't specify minimum password length required is 8 characters.

#### **Steps to replicate:**

1. Open the website - [Buggy Cars Rating \(justtestit.org\)](http://justtestit.org)
2. Click on the Register button on the right hand side corner.

3. Fill all the fields
4. Enter a password with upper case, lower case, special character and number but length less than 8 characters
5. Click on the Register button.
6. Check the validation message.

**Expected Result:**

Message displayed is not user friendly. For example: “*Please enter a password with minimum 8 characters (1 Uppercase + 1 lowercase + 1 special character)*”

**Actual Results:**

Message displayed is not user friendly, doesn't specify what is expected. Message displayed is “*InvalidParameter: 1 validation error(s) found. - minimum field size of 6, SignUpInput.Password.*”.

**Screenshot:**

## Register with Buggy Cars Rating

Login

First Name

Last Name

Password

Confirm Password

Register

[Cancel](#)

InvalidParameter: 1 validation error(s)  
found. - minimum field size of 6,  
SignUpInput.Password.

## **Defect number: 003**

**Summary:** Password validation does not comply with given specification. User password needs to be set with a minimum 8 characters (1 Uppercase + 1 lowercase + 1 special character) but it forces users to enter a minimum 1 number.

**Type:** Defect

**Entered by:** Suvarna Shawrikar

**Project Reference:** Buggy Car Rating Project

**Priority:** Medium

**Component:** Registration Page

**Severity:** Low

### **Details**

#### **Issue description:**

Password validation does not comply with given specification, user password needs to be set with minimum 8 characters (1 Uppercase + 1 lowercase + 1 special character). As per the specification **Numbers** are not mandatory for password but application does not allow password without minimum 1 number.

#### **Steps to replicate:**

1. Open the website - [Buggy Cars Rating \(justtestit.org\)](http://Buggy Cars Rating (justtestit.org))
2. Click on the Register button on the right hand side corner.
3. Fill all the fields
4. Enter a password with upper case, lower case, and special characters with 8 or more characters. For example: "ABCD@abcd"
5. Click on the Register button.
6. Check the validation message.

#### **Expected Result:**

Password entered complies with the given specification 8 characters (1 Uppercase + 1 lowercase + 1 special character). System should allow the password without enforcing a minimum 1 number, but the system is giving an exception.

#### **Actual Results:**

Password validation is done for minimum 8 characters (1 Uppercase + 1 lowercase + 1 special character + **1 Number**).

Message displayed is *"InvalidPasswordException: Password did not conform with policy: Password must have numeric characters."*

#### **Screenshot:**

# Register with Buggy Cars Rating

Login

First Name

Last Name

Password

Confirm Password

Register

[Cancel](#)

InvalidPasswordException: Password did not conform with policy: Password must have numeric characters

## **Defect number: 004**

**Summary:** Revealing the regular expression for password validation

**Type:** Defect

**Entered by:** Suvarna Shawrikar

**Project Reference:** Buggy Car Rating Project

**Priority:** Low

**Component:** Registration Page

**Severity:** Medium

### **Details**

#### **Issue description:**

Revealing the regular expression for password validation logic makes it easier for attackers to exploit weaknesses in the implementation and messages not even user friendly.

#### **Steps to replicate:**

1. Open the website - [Buggy Cars Rating \(justtestit.org\)](http://Buggy Cars Rating (justtestit.org))

2. Click on the Register button on the right hand side corner.
3. Fill all the fields
4. Enter a password with 7 characters and one space at the end. (example: "ABCacb123 ")
5. Click on the Register button.
6. Check the validation message.

### Expected Result:

Should display a user friendly error message for password validation. For example: *"Please enter a password with minimum 8 characters (1 Uppercase + 1 lowercase + 1 special character)"*

### Actual Results:

Message displayed: *"InvalidParameterException: 1 validation error detected: Value at 'password' failed to satisfy constraint: Member must satisfy regular expression pattern: ^[\\S]+.\*[\\S]+\$"*.

### Screenshot:

## Register with Buggy Cars Rating

Login

First Name

Last Name

Password

Confirm Password

Register

Cancel

InvalidParameterException: 1 validation error detected: Value at 'password' failed to satisfy constraint: Member must satisfy regular expression pattern: ^[\\S]+.\*[\\S]+\$

## **Defect number: 005**

**Summary:** Incorrect field validation for field “Last name” on the registration page.

**Type:** Defect

**Entered by:** Suvarna Shawrikar

**Project Reference:** Buggy Car Rating Project

**Priority:** Medium

**Component:** Registration Page

**Severity:** Low

### **Details**

#### **Issue description:**

Incorrect field validation for field “Last name” on the registration page.

#### **Steps to replicate:**

1. Open the website - [Buggy Cars Rating \(justtestit.org\)](http://Buggy Cars Rating (justtestit.org))
2. Click on the Register button on the right hand side corner.
3. Fill all the fields
4. Then delete the last name
5. Check the validation message.

#### **Expected Result:**

Message should display for mandatory field validation for last name as “ Last Name is required”

#### **Actual Results:**

Message displayed as “First Name is required”.

#### **Screenshot:**

### Register with Buggy Cars Rating

Login

First Name

Last Name

First Name is required

Password

## **Defect number: 006**

**Summary:** Unbounded dropdown list for Gender on Profile page.

**Type:** Defect

**Entered by:** Suvarna Shawrikar

**Project Reference:** Buggy Car Rating Project

**Priority:** High

**Component:** Profile Page

**Severity:** Critical

### **Details**

#### **Issue description:**

System allows users to enter other values for the Gender field other than the list provided in the dropdown menu.

#### **Steps to replicate:**

1. Open the website - <https://buggy.justtestit.org/>
2. Login with valid credentials.
3. Navigate to the Profile page by clicking the Profile link on the top right hand side corner.
4. Update Gender as "NA"
5. Click save button, system allows to save profile successfully.

#### **Expected Result:**

System should allow only to select values (Male, Female) from the dropdown menu.

#### **Actual Results:**

System allows users to enter values other than available in the dropdown list for Gender field. For example "NA".

#### **Screenshot:**

The image displays three screenshots of a user profile page. The first screenshot shows the 'Basic' tab with fields for Login (Buggy1234), First Name (Abc), and Last Name (Rating). A green message bar at the bottom states 'The profile has been saved successful'. The second screenshot shows the 'Additional Info' tab with a Gender dropdown menu where 'NA' is entered. The third screenshot shows the 'Change Password' form with fields for Current Password, New Password, and Confirm Password. A 'Save' button is visible at the bottom right.

## **Defect number: 007**



**Summary:** Phone number validation on Profile page.

**Type:** Defect

**Entered by:** Suvarna Shawrikar

**Project Reference:** Buggy Car Rating Project

**Priority:** Medium

**Component:** Profile Page

**Severity:** Medium

## Details

### Issue description:

System doesn't have basic validation for number of digits for phone number, it also allows special characters "+" in between the digits of the phone number. For example: "222222+222222222+222222222" is allowed as a phone number.

### Steps to replicate:

1. Open the website - <https://buggy.justtestit.org/>
2. Login with valid credentials.
3. Navigate to the Profile page by clicking the Profile link on the top right hand side corner.
4. Update phone number as "222222+222222222+222222222".
5. Click save button, system allows to save profile successfully.

### Expected Result:

System should have validation for standard phone number format.

### Actual Results:

System allows users to enter any number of digits and also allows the "+" symbol in between the digits for a phone number. For example "222222+222222222+222222222"

### Screenshot:

The screenshot displays a user profile page with three main sections: 'Basic', 'Additional Info', and 'Change Password'. The 'Basic' section includes fields for Login (Buggy1234), First Name (Abc), and Last Name (Rating). The 'Additional Info' section contains fields for Gender (NA), Age (23), Address, Phone (222222+222222222+222222222), and Hobby. The 'Change Password' section has fields for Current Password, New Password, and Confirm Password, along with a Language dropdown set to English. A green success message at the bottom indicates 'The profile has been saved successful'. 'Save' and 'Cancel' buttons are located at the bottom right.

**Defect number: 008**

**Summary:** Tiles and images are not aligned on home page

**Type:** Defect

**Entered by:** Suvarna Shawrikar

**Project Reference:** Buggy Car Rating Project

**Priority:** Low

**Component:** Home Page

**Severity:** Low

## Details

**Issue description:** Visual inconsistency, on home page screen Tiles for “Popular Make”, Popular Model” and “Overall Rating” are not aligned (have different sizes)

## Steps to replicate:

1. Open the website - [Buggy Cars Rating \(justtestit.org\)](http://justtestit.org/BuggyCarsRating)
2. Observe the look and feel of the page

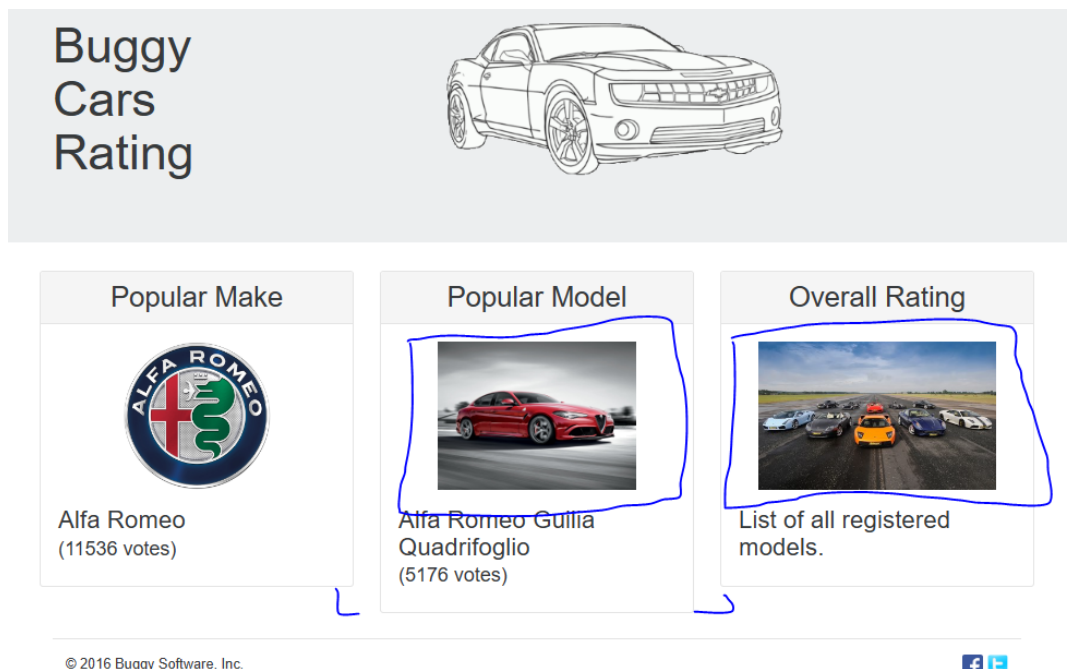
## Expected Result:

Images and tiles on web pages should be aligned to improve visual aesthetics and readability.

## Actual Results:

Images and Tiles are of different size

## Screenshot:



**Defect number: 009**

**Summary:** Broken home page navigation link

**Type:** Defect

**Entered by:** Suvarna Shawrikar

**Project Reference:** Buggy Car Rating Project

**Priority:** Low

**Component:** Home Page - navigation link

**Severity:** Low

**Details**

**Issue description:** When I click on Popular Make image, I am navigated to the Alfa Romeo page but when I click on Buggy Rating, I should be navigated to the home page but I stay on the same page.

**Steps to replicate:**

1. Open the website - [Buggy Cars Rating \(justtestit.org\)](http://Buggy Cars Rating (justtestit.org))
2. Click on Popular Make: image.
3. Click on the 'Buggy Rating' link to go back to the Home Page display.

**Expected Result:**

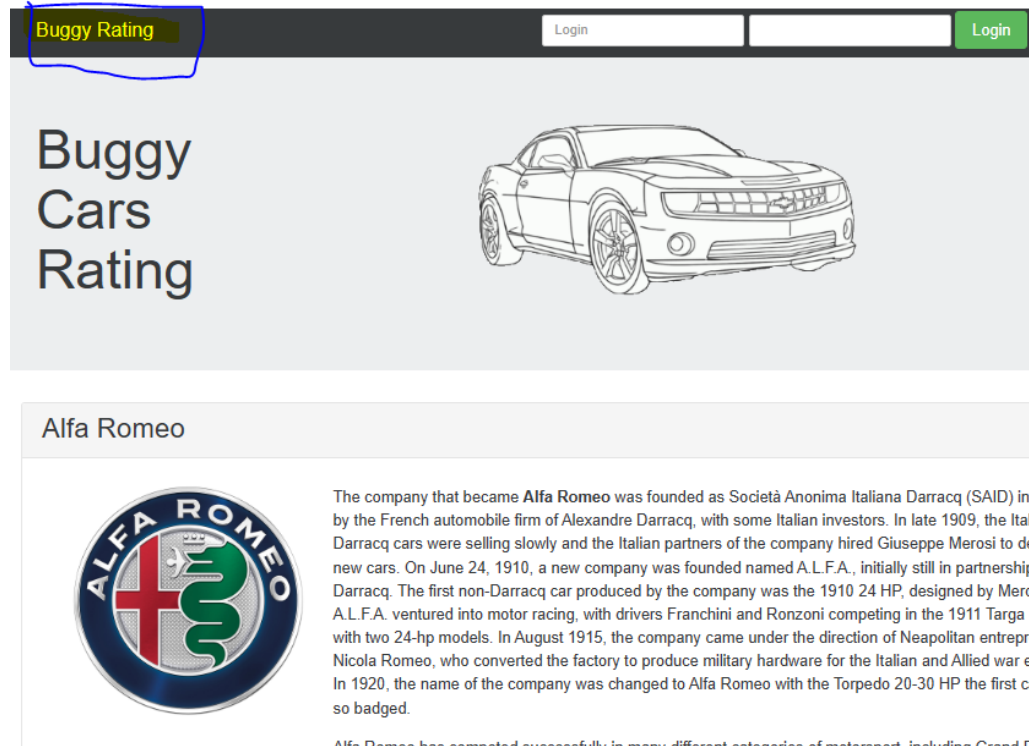
Navigate back to the Home Page.

**Actual Results:**

Stays on the same page, if we right click on Buggy Rating & open in new tab then it navigates to [Buggy Cars Rating \(justtestit.org\)](https://buggy.justtestit.org/broken) (<https://buggy.justtestit.org/broken>)

**Screenshot:**

Stays on the same page after clicking on Buggy Rating.



## **Defect number: 010**

**Summary:** Display Next page button not disabled after last page.

**Type:** Defect

**Entered by:** Suvarna Shawrikar

**Project Reference:** Buggy Car Rating Project

**Priority:** Low

**Component:** Overall Page

**Severity:** Low

### **Details**

**Issue description:** When I click on an Overall Rating image, then click on display next page button it displays further pages even after the last page.

### **Steps to replicate:**

1. Open the website - [Buggy Cars Rating \(justtestit.org\)](http://Buggy Cars Rating (justtestit.org))
2. Click on the "Overall Rating" image.
3. Click on the display next page button at the bottom right corner of the page.
4. Navigate to the last page which is page number 5.
5. Keep clicking the display next page button.

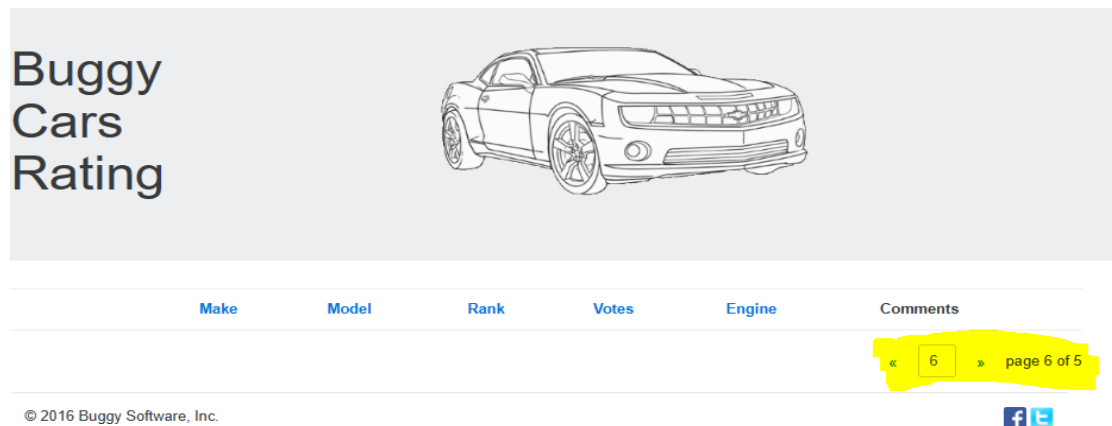
**Expected Result:**

The next page button should get disabled after the last page.

**Actual Results:**

User can navigate beyond last page mentioned E.g. page 6 of 5

**Screenshot:**



**Defect number: 011**

**Summary:** Image not displayed for

**Type:** Defect

**Entered by:** Suvarna Shawrikar

**Project Reference:** Buggy Car Rating Project

**Priority:** Low

**Component:** Overall Page

**Severity:** Low

**Details**

**Issue description:** When I click on an Overall Rating image, and then click on the “Engine” filter then I should see the images of all the cars on the left hand side. But the first car image is not displayed instead the name of the car displayed.

**Steps to replicate:**

1. Open the website - [Buggy Cars Rating \(justtestit.org\)](http://justtestit.org)
2. Click on the “Overall Rating” image.
3. Click on the Engine link.
4. Image is not displayed for the first entry

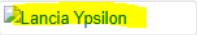

**Expected Result:**

Image should be displayed for “Lancia Ypsilon”.

Actual Results:

Image link is broken, image not displayed.

Screenshot:

|   | Make       | Model   | Rank | Votes | Engine | Comments  |
|---|------------|---------|------|-------|--------|---|
|  | Lancia     | Ypsilon | 21   | 251   | 1.25l  | Test desde Opera<br>El Mejor es el Lancia Lejos<br>XXX<br><a href="#">View more</a>                 |
|  | Alfa Romeo | Mito    | 3    | 2373  | 1.4l   | H O L A<br>Economic car. i need one of this. ...<br>El tamano es ideal<br><a href="#">View more</a> |